PHYSICAL REVIEW FLUIDS 1, 024001 (2016)

Exact solutions and physical analogies for unidirectional flows

Martin Z. Bazant*

Department of Chemical Engineering and Department of Mathematics, Massachusetts Institute of Technology,

Cambridge, Massachusetts 02139, USA

(Received 15 January 2016; published 9 June 2016)

Unidirectional flow is the simplest phenomenon of fluid mechanics. Its mathematical description, the Dirichlet problem for Poisson's equation in two dimensions with constant forcing, arises in many physical contexts, such as the torsion of elastic beams, first solved by de Saint-Venant for complex shapes. Here the literature is unified and extended by identifying 17 physical analogies for unidirectional flow and describing their common mathematical structure. Besides classical analogies in fluid and solid mechanics, applications are discussed in stochastic processes (first passage in two dimensions), pattern formation (river growth by erosion), and electrokinetics (ion transport in nanochannels), which also involve Poisson's equation with nonconstant forcing. Methods are given to construct approximate geometries that admit exact solutions, by adding harmonic functions to quadratic forms or by truncating eigenfunction expansions. Exact solutions for given geometries are also derived by conformal mapping. We prove that the remarkable geometrical interpretation of Poiseuille flow in an equilateral triangular pipe (the product of the distances from an interior point to the sides) is only shared by parallel plates and unbounded equilateral wedges (with the third side hidden behind the apex). We also prove Onsager reciprocity for linear electrokinetic phenomena in straight pores of arbitrary shape and surface charge, based on the mathematics of unidirectional flow.

DOI: 10.1103/PhysRevFluids.1.024001

I. INTRODUCTION

Precious few exact solutions of the Navier-Stokes equations are known, but they serve to guide our thinking about fluid mechanics [1–3]. Most students first encounter the parabolic profile of Poiseuille flow in a circular pipe or between flat plates [4]. Some less familiar examples are shown in Fig. 1. In these unidirectional flows, inertia plays no role, leading to a simple balance between viscous stress and the applied pressure gradient.

Poiseuille's law for the flow rate in a narrow capillary [4,5] was apparently first derived from the Navier-Stokes equations by Stokes himself [6]. He was uncertain about boundary conditions and included an unknown slip velocity, later calculated by Butcher [7], building on ideas of Navier [8]. The derivation without slip is normally attributed to Hagenbach [9] and Jacobson [10], although a decade earlier Stokes had already used the no-slip boundary condition in his famous paper on viscous drag [11].

In the original paper on viscous flow, Stokes remarked that it is "extremely easy" to derive the velocity profile in a circular capillary [6], but he surely appreciated the challenges posed by other geometries. Shape dependence was first analyzed by de Saint-Venant [12] in the seemingly different context of torsion of elastic beams. Boussinesq [13] recognized that de Saint-Venant's theory of torsion is mathematically equivalent to Stokes's theory of Poiseuille flow. Later Heaviside [14] noted the equivalence of beam torsion and the magnetic self-induction of an electrical wire, which was eventually recognized as another analogy for pipe flow [15], along with the membrane analogy identified by Prandtl [16].

^{*}Present address: Department of Materials Science and Engineering and SUNCAT Interfacial Science and Catalysis, Stanford University, Stanford, CA 94305, USA.

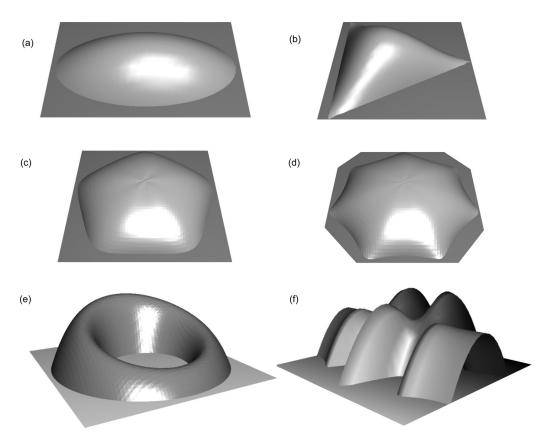


FIG. 1. Exact solutions for unidirectional (Poiseuille) flow profiles in pipes of different cross sections, rendered as deformed membranes or soap bubbles. The same solutions are derived and contour plotted below: (a) ellipse [Fig. 3(a)], (b) equilateral triangle (Fig. 6), (c) rounded pentagon [Fig. 7(a)], (d) seven-pronged star [Fig. 7(e)], (e) off-center coaxial pipes [Fig. 9(b)], and (f) grooved parallel plates [Fig. 11(c)].

In the 20th century, pipe flows for different cross-sectional shapes were extensively characterized in the engineering literature, especially for heat transfer in ducts [17], and the number of physical analogies also grew. The common mathematical problem involves Poisson's equation from electrostatics [18]

$$-\nabla^2 u = k,\tag{1}$$

typically with constant forcing k and Dirichlet (no-slip) boundary conditions on a two-dimensional domain. The same problem arises in solid mechanics for beam torsion and bending [19–21] and myriad exact solutions have been derived. Beginning with the seminal paper of de Saint-Venant [12], many complex shapes were analyzed by conformal mapping, notably by Morris [22], Muskhelishvili [19], and Pólya and Szegö [23]. Morris also applied her general solution for beam torsion to Poiseuille flow [22] and Tao [24,25] later solved related problems in forced convection. In contrast to the more familiar case of Laplace's equation, however, conformal mapping cannot be as easily applied to Poisson's equation, since it is not conformally invariant [26].

Despite this extensive literature, it is worth revisiting the mathematics of uniform flow in various modern contexts, such as microfluidics [27,28], transport in porous media [29], stochastic processes [30,31], chemical reactions [32], biological reactions [33,34], architectural structures [35], groundwater flow [36], river growth [37], and electrokinetic phenomena [38,39], where approximate or numerical solutions have been used to treat complicated geometries. The initial motivation for this work came from theoretical microfluidics [39]. Mortensen *et al.* [40] used boundary perturbation

methods to approximate the hydraulic resistance of microchannels with near-circular cross sections and these approximations closely resemble exact solutions derived by de Saint-Venant [12]. Similarly, eigenfunction expansions, such as the well-known Fourier series for a rectangular cross section [39], can also be viewed as a sum of exact solutions, only for slightly different geometries.

In this article we develop the mathematics of unidirectional flow through a variety of examples, both old and new. Although formal integral solutions can be derived for any geometry, we focus on the construction of special geometries that approximate domains of interest and admit simple exact solutions. We begin by reviewing the history of this problem in fluid and solid mechanics and discussing many additional applications.

II. PHYSICAL ANALOGIES

Poisson's equation in two dimensions describes a remarkable variety of physical phenomena. Exact solutions can be traced back (at least) to the seminal paper of de Saint-Venant [12] on the elastic deformation of straight, prismatic beams under torsion. As noted above, the mathematical equivalence of beam torsion and pipe flow was first recognized by Boussinesq [13] and later extended to convective heat transfer [41]. More easily visualized analogies are provided by the deflection of elastic membranes [16] or soap bubbles [42] and by the potential profile of electrically conducting sheets [43]. These mathematical insights allowed Poisson's equation to be solved *experimentally*, long before it could be solved numerically on a computer.

In this section we survey the literature and expand the number of physical analogies to 17, sketched in Fig. 2.

A. Fluid mechanics

The primary motivation of this work is to study unidirectional (i.e., fully developed laminar) flow in a straight pipe of arbitrary cross section [Fig. 2(a)]. The axial velocity profile $u_z(x,y)$ satisfies Eq. (1) with $k = G/\mu$, where G is (minus) the axial pressure gradient and μ the viscosity. On the boundary, we assume either no slip u = 0 (Poiseuille flow) or, more generally, a prescribed velocity distribution $u_z = U(x,y)$ for moving walls (Couette flow). The model can also be extended for hydrodynamic slip b ($\hat{n} \cdot \nabla u_z$) = $u_z - U$ or stress-free surfaces $\hat{n} \cdot \nabla u_z = 0$ such as the upper free surface in simple models of rivers and glaciers, the application for which the cgs viscosity unit "Poise" was proposed to honor Poiseuille [4,44].

The same mathematical problem also describes the circulating flow in a tube of constant vorticity $\omega_z = \nabla \times \mathbf{u}$ [Fig. 2(b)]. As noted by Greenhill [45], the stream function $u = \psi(x, y)$, which defines the velocity field $\mathbf{u} = -\nabla \times \psi \hat{z}$, satisfies Eq. (1) with $k = \omega_z$. In this case, the boundary has perfect slip. Circulating flows in acute-angle corners [46] have the same scaling as unidirectional corner flows [47,48] discussed below.

Here we note another analogy of pipe flow with forced gravity currents in porous media [49], specifically groundwater flow [36]. In the Dupuit [50] approximation, the height h(x,y) of groundwater spreading over a flat impermeable rock through a porous soil of hydraulic permeability κ , fed by a mean precipitation rate P, satisfies Eq. (1) with $u(x,y) = h(x,y)^2$ and $k = 2P/\kappa$ [Fig. 2(c)]. Dirichlet boundary conditions u = 0 correspond to free drainage out of the soil, e.g., into a river network, and Neumann conditions represent impermeable boundaries or symmetry lines [37].

B. Solid mechanics

Exact solutions of Poisson's equation in two dimensions have an even longer history in solid mechanics [19,21]. de Saint-Venant [12] first formulated and solved the general problem of torsion of a prismatic beam [Fig. 2(d)]. The beam is clamped on one end and twisted uniformly with angle θz . The stress function $u = \phi(x,y)$ of Prandtl [16] satisfies Eq. (1) with $k = -2G\theta$, where G is the shear modulus, and vanishes on the boundary. de Saint-Venant [51] also analyzed a prismatic beam under pure bending, clamped at one end, with a transverse force F applied at the other end

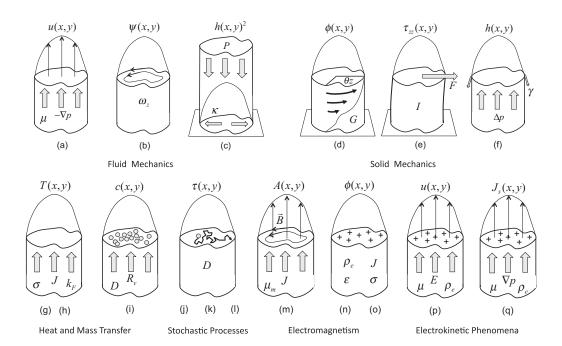


FIG. 2. Seventeen analogous physical phenomena from six broad fields, all described by Poisson's equation in two dimensions. Fluid mechanics: (a) Poiseuille flow in a pipe, (b) circulating flow in a tube of constant vorticity, and (c) groundwater flow fed by precipitation. Solid mechanics: (d) torsion or (e) bending of an elastic beam, and (f) deflection of a membrane, meniscus, or soap bubble. Heat and mass transfer: (g) resistive heating of an electrical wire, (h) viscous dissipation in pipe flow, and (i) reaction-diffusion process in a catalyst rod. Stochastic processes: (j) first-passage time in two dimensions, (k) the chain length profile of a grafted polymer in a tube, and (l) the mean rate of a diffusion-controlled reaction. Electromagnetism: (m) vector potential for magnetic induction in a shielded electrical wire, and the electrostatic potential in (n) a charged cylinder or (o) a conducting sheet or porous electrode. Electrokinetic phenomena: (p) electro-osmotic flow and (q) streaming current in a pore or nanochannel.

[Fig. 2(e)]. The axial normal stress $u = \tau_{zz}(x, y)$ satisfies Eq. (1) with $k = F/I(1 + \nu)$, where I is the bending moment of inertia and ν is Poisson's ratio.

Prandtl [16] also introduced the membrane analogy for these problems of beam elasticity [Fig. 2(f)]. Equation (1) with $k = \Delta p/\gamma$ now describes the height of a membrane u = h(x,y) under small elastic deflection by a uniform pressure difference Δp and resisted by a constant surface tension γ . The same analogy also applies to the interface between two immiscible fluids, as discussed in one of the earliest papers of Taylor [42]. In equilibrium, the interface has constant mean curvature, which describes many situations, such as a liquid meniscus [52], a soap bubble with a pinned contact line [53], or the Cassie-Baxter state of a textured superhydrophobic surface [54]. For small deflections $|\nabla h| \ll 1$, the Young-Laplace equation

$$-\Delta p = \gamma \nabla \cdot \hat{n} = \gamma \nabla \cdot \left(\frac{\nabla h}{\sqrt{1 + |\nabla h|^2}}\right) \approx \gamma \nabla^2 h \tag{2}$$

again reduces to Eq. (1) with $k = \Delta p/\gamma$.

C. Heat and mass transfer

The same problem also naturally arises in transport phenomena, such as heat transfer in a pipe heated uniformly by viscous dissipation or another constant heat source [41,55,56]. A peculiarity

of pipe flow is that the mathematical problem for the fluid velocity is equivalent to that of the temperature profile u = T(x,y) generated by viscous dissipation [Fig. 2(g)], where $k = g/k_F$ in Eq. (1) and k_F is the heat conductivity in Fourier's law [17,41,57,58].

Another important application is the resistive heating of a straight wire of conductivity σ and Fourier coefficient k_F passing a uniform current density J [59] [Fig. 2(h)]. The steady temperature u = T(x,y) satisfies Eq. (1) with $k = J^2/\sigma k_F$. Boundary conditions could specify isothermal (T = const) or insulating ($\hat{n} \cdot \nabla T = 0$) surfaces. In mass transfer, the same problem could describe the concentration profile c(x,y) of a chemical of diffusivity D produced by a uniform volumetric reaction rate R_v in a catalyst rod [Fig. 2(i)] [60].

D. Stochastic processes

Here we identify some further analogies of unidirectional flow in stochastic processes, or random walks, which provide the microscopic basis for continuum models of heat and mass transfer. The mean first-passage time $u = \tau(x,y)$ of a Wiener process (i.e., a random walk with infinitesimal, independent, identically distributed displacements with bounded variance) having diffusivity D from a point in a two-dimensional domain to its boundary satisfies Eq. (1) with $k = D^{-1}$ and an absorbing boundary condition u = 0 on the target boundary [30,31] [Fig. 2(j)]. Reflecting boundaries can also be included, with Neumann boundary conditions. In finance, first-passage processes arise in the pricing of American options or other derivative securities [61], where a bounded planar domain would describe the range of two underlying assets values where it is not yet profitable to exercise the option. There are also analogies in polymer physics [62]. The same random-walk problem describes the mean length of a polymer, fluctuating inside a tube or disk, from any interior point to a point where it is attached to the wall [Fig. 2(k)].

E. Diffusion-controlled reactions

The first-passage time (or escape time or survival time) describes many phenomena in science and engineering, such as the mean reaction time in Smoluchowski's theory of diffusion-controlled homogeneous reactions [30,32,63]. The two-dimensional case considered here could describe adsorbed reactants on a surface as in heterogeneous catalysis [60,64] [Fig. 2(1)]. Many applications arise in biology, such as ligand binding on cells or ligand accumulation in cell culture assays [33,34]. The connection between Poisson's equation and the rate of diffusion-controlled reactions was noted by Reck and Prager [65]. A general statistical homogenization theory based on the first-passage time was formulated by Rubinstein and Torquato for diffusion-controlled reactions [66] and viscous flow [67], leading to many mathematical results on reaction-diffusion processes in porous media [29,68].

Torquato [69] unified stochastic processes with viscous flow in arbitrary three-dimensional geometries, a sweeping generalization that has not yet been appreciated for many of the other analogies discussed in this paper. He established a rigorous link between the mean survival time for diffusion-controlled reactions in a porous medium and the Darcy fluid permeability tensor \mathbf{k}_D for Stokes flow in the same porous medium, which relates the mean velocity to the mean pressure gradient

$$\mathbf{u} = -\frac{\mathbf{k}_D}{\mu} \nabla p. \tag{3}$$

In particular, Torquato proved the general inequality

$$\mathbf{k}_D \leqslant \tau \phi_1 D\mathbf{I} \tag{4}$$

(i.e., $\tau \phi_1 D\mathbf{I} - \mathbf{k}_D$ is positive-semidefinite), where ϕ_1 is the porosity and \mathbf{I} is the identity matrix, and he showed that equality holds, $k_D = \tau \phi_1 D$, in the limit of unidirectional flow in straight parallel pores (as also noted above). This analogy was exploited by Hunt *et al.* [15] for the probabilistic computation of Poiseuille flow fields by Monte Carlo simulations of random walks, similar to the algorithm

MARTIN Z. BAZANT

of Torquato and Kim [70] to calculate the effective conductivity of porous media [71,72]. The stochastic algorithm enables the efficient approximation of the flow field in pipes with complicated cross sections, including rough fractal shapes [15].

F. Magnetostatics

Heaviside [14] discovered one of the earliest analogies of beam torsion, to the magnetic self-induction of a shielded electrical wire [Fig. 2(m)]. In modern terminology [18], Heaviside expressed the magnetic induction in terms of the vector potential $\mathbf{B} = \nabla \times \mathbf{A}$, chose the Coulomb gauge $\nabla \cdot \mathbf{A} = 0$, and considered uniform current density J in a wire of constant magnetic permeability μ_m , shielded by a perfectly conducting metal sheath. The magnetic induction circulates around the current in the cross section and the vector potential plays the role of the stream function in a vortex tube [Fig. 2(b)]. The axial vector potential amplitude u = A(x, y) satisfies Eq. (1) with $k = \mu_m J$ and Dirichlet boundary conditions. Heaviside exploited this analogy to apply de Saint-Venant's results for torsion to the self-induction of shielded wires of different shapes, but apparently did not recognize the analogy with Poiseuille flow [14].

G. Electrostatics

Of course, the eponymous application of Poisson's equation is in electrostatics, e.g., for a twodimensional cylinder (wire, cavity, etc.) of constant charge density ρ_e and permittivity ε [Fig. 2(n)]. The electrostatic potential $u = \phi(x, y)$ satisfies Eq. (1) with $k = \rho_e/\varepsilon$ with a prescribed potential profile on the boundary. Another variation on this problem with $k = J/\sigma$ is the potential profile of a conducting sheet of conductivity σ , cut to a certain shape with bus bars at the edges, sustaining a uniform normal current density J [Fig. 2(o)]. This problem has been used as an analogy to experimentally visualize the profile of elastic deformation of beams in torsion [43].

H. Electrochemistry

Here we note that the same mathematical problem also describes some problems in electrochemistry. The steady-state electrostatic potential profile $\phi(x,y)$ satisfies Eq. (1) in a planar porous electrode or electrochromic glass [73,74] [Fig. 2(o)], where Dirichlet boundary conditions apply at the current collectors and Neumann boundary conditions at the separator. This is another variation on the conducting sheet analogy, where again $k = J/\sigma$ but now σ is the macroscopic conductivity of the phase with rate limiting transport (electronic or ionic) and J is the Faradaic reaction rate, assumed to be uniform for a perfect analogy.

I. Electrokinetics

We also note that Poisson's equation arises in three different ways in the theory of electrokinetic phenomena [38,75]. Besides determining the electrostatic potential profile $\phi(x,y)$ from the charge density ρ_e (i.e., electrostatics, above), it also determines the electro-osmotic flow $u = u_E(x,y)$ in response to an axial electric field with $k = \rho_e E/\mu$ [Fig. 2(p)], as well as the streaming current $u = j_s(x,y) = \rho_e u_p(x,y)$ in response to a pressure-driven flow [Fig. 2(q)]. A perfect analogy with uniform flow requires a constant charge density ρ_e , which approximates the diffuse charge profile in a nanochannel with uniform surface charge and thick overlapping double layers. In the absence of flow, the linearized potential profile, satisfying the Debye-Hückel equation for any double-layer thickness, has been analyzed by Duplantier [76] for different two-dimensional shapes, also taking advantage of conformal invariance and connections with random-walk theory noted above. At the end of this article, we will return to the general situation of nonuniform charge density $\rho_e(x,y)$ in the full nonlinear problem with electro-osmotic flow.

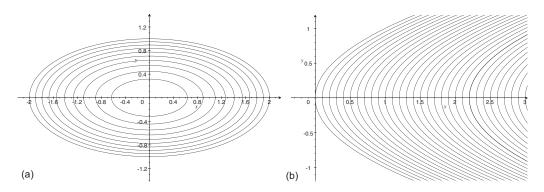


FIG. 3. Dimensionless unidirectional flow in (a) an elliptical pipe $[\tilde{u} = 1 - (\tilde{x}/2)^2 - \tilde{y}^2]$ and (b) a parabolic groove $(\tilde{u} = \tilde{x} - \tilde{y}^2)$.

III. PARTICULAR SOLUTIONS FOR CONIC SECTION DOMAINS

In all of these applications, there is a subtle *physical* compatibility constraint on the solutions of Eq. (1),

$$uk > 0, (5)$$

which requires that u and k have the same sign at each point in the domain. Here we will assume k > 0, so that physical solutions are positive, u > 0. In the case of unidirectional flow, the fluid velocity must be directed down the pressure gradient; for resistive heating, a heat source must lead to a rise in temperature; in electrokinetics, the drift of positive charge is in the direction of the electric field; in soap bubbles, the Laplace pressure is larger on the concave side of the interface; etc. Since the literature has mostly focused on bounded domains, such as pipe cross sections, this constraint has not been emphasized, but it becomes important when selecting physical solutions in unbounded domains, such as conic sections.

A particular solution of Eq. (1) is the quadratic form

$$u(x,y) = \sum_{m=0}^{2} \sum_{n=0}^{2} A_{mn} x^{m} y^{n},$$
 (6)

which satisfies no slip on a conic section defined by u = 0, subject to the constraints

$$2(A_{20} + A_{02}) = -k, \quad A_{22} = A_{12} = A_{21} = 0.$$
 (7)

The allowable domains satisfying Eq. (5) shed light on the physics of unidirectional flow, as well as the other applications sketched in Fig. 2.

The most important and well-known case is that of an elliptical cross section $(x/a)^2 + (y/b)^2 < 1$, introduced by de Saint-Venant [12]. The solution is

$$u(x,y) = K\left\{1 - \left[\left(\frac{x}{a}\right)^2 + \left(\frac{y}{b}\right)^2\right]\right\},\tag{8}$$

where $K = k/2(a^{-2} + b^{-2})$. An example is shown in Fig. 3(a). The limit $a \to \infty$ describes pressure-driven flow between parallel plates (|y| < b)

$$u(x,y) = \frac{k}{2}(b^2 - y^2) \tag{9}$$

and the case a = b = R corresponds to the Hagen-Poiseuille flow in a circular pipe (r < R)

$$u(r) = \frac{k}{4}(R^2 - r^2). \tag{10}$$

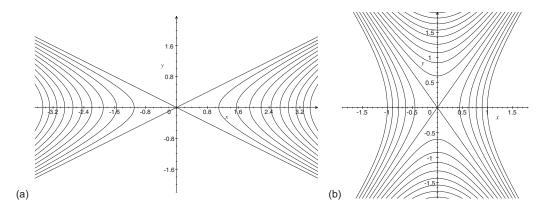


FIG. 4. Unidirectional flow in (a) a narrow wedge $[\tilde{u} = (\tilde{x}^2 - 4\tilde{y}^2)/6]$ and (b) a hyperbolic constriction $(\tilde{u} = 1 - x^2 + y^2/2)$.

Unbounded conic section domains are also included in Eq. (6). The simple solution

$$u = \frac{k}{2\kappa} (x - \kappa y^2) \tag{11}$$

satisfies no-slip on a parabola $(x = \kappa y^2)$. The flow domain (u > 0) is the region inside the parabola where the walls provide enough viscous drag to balance the pressure gradient and reach a steady state, as shown in Fig. 3(b).

Another simple solution

$$u = A \left[\left(\frac{x}{a} \right)^2 - \left(\frac{y}{b} \right)^2 \right] + B, \tag{12}$$

with $A = k/2(a^{-2} - b^{-2})$ and $a \neq b$, satisfies no-slip boundary conditions on a hyperbola $(B \neq 0)$ or wedge (B = 0). For a < b and B = 0 the flow domain lies inside a wedge of acute opening angle $2 \tan^{-1}(a/b) < \frac{\pi}{2}$ along the x axis with |x/a| > |y/b|, as shown in Fig. 4(a). For a > b and B = 0, the flow domain is again in an acute-angle wedge, but now along the y axis with |x/a| < |y/b|. Physically, there is no allowable solution for an obtuse angle wedge because it cannot exert enough viscous drag to balance the pressure gradient. Mathematically, the local similarity solution only exists for an acute corner [47].

For B > 0 in Eq. (12), the flow domain lies between two branches of a hyperbola, as shown in Fig. 4(b). The velocity profile is a saddle surface, which is a growing parabola along the centerline between the hyperbolic surfaces, and a decaying parabola along the line of closest approach. This solution demonstrates the general principle that viscous drag in unidirectional flow is dominated by the narrowest constriction, where the transverse flow profile is approximately parabolic.

The hyperbolic (or wedge) particular solutions can also be written in polar coordinates [46–48]

$$u(r,\theta) = \frac{kr^2}{4} \left(\frac{\cos(2\theta)}{\cos(2\alpha)} - 1 \right) + c.$$
 (13)

The maximum velocity at each radius is along $\theta=0$ and scales as $u\sim x^2$. The larger scaling exponent than in the case of a parabolic corner, $u\sim x$, reflects the weaker geometrical confinement of the flow in the wedge. The physical constraint (5) implies $\alpha<\frac{\pi}{4}$. In the case of a wedge (c=0), we see again that a physical solution is only possible for acute opening angles $2\alpha<\frac{\pi}{2}$.

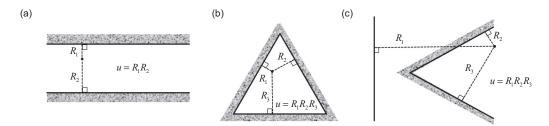


FIG. 5. Geometrical construction of special unidirectional flows, obeying Eq. (14). Famous solutions for (a) parallel plates and (b) equilateral pipes are proportional to the product of the distances to the boundaries. The latter solution also holds for (c) equilateral wedges, where the third boundary lies beyond the apex of the wedge.

IV. EQUILATERAL DOMAINS

A. Geometrical ansatz

As beautifully demonstrated by Needham [77], solutions to Laplace's equation in two dimensions have simple geometrical interpretations, inherited from their analytic complex potentials. For example, the harmonic function in the upper half plane with piecewise constant boundary conditions is a weighted sum of angles subtended at the discontinuities and its harmonic conjugate is the logarithm of a product of distances to the discontinuities raised to certain powers. These constructions are related to the Schwarz-Christoffel mapping of the upper half plane to a polygon. Even more remarkable is Schwarz's geometrical interpretation of Poisson's integral formula, which solves the Dirichlet problem for Laplace's equation in a disk, by averaging the boundary data after circular inversion through an interior point [78].

In contrast, solutions of Poisson's equation do not seem to have simple geometrical interpretations, with a notable exception: the case of an equilateral triangular domain. Textbooks on fluid mechanics leave it as an exercise to show that the velocity at an interior point is proportional to the product of the distances to the three sides [39,79]. Below we show that the same construction also applies to an unbounded equilateral wedge. It is interesting to note that Poiseuille flow between flat plates is also proportional to the product of the distances to the two sides.

These cases, shown in Fig. 5, suggest that the same geometrical ansatz might also apply to other situations. Consider a polygonal domain of N sides having orientation vectors $\{\hat{n}_i\}$ and distances $\{c_i > 0\}$ from the origin. Inspired by the cases N = 2, 3, let us seek a solution of the form

$$u = a \prod_{i=1}^{N} \hat{n}_{i} \cdot (\vec{x} - c_{i} \hat{n}_{i}), \tag{14}$$

which is proportional to the product of all the distances from the point \vec{x} to the N sides and thus automatically satisfies the no-slip Dirichlet boundary conditions.

B. Equilateral pipe

First, let us show that for a bounded domain with N = 3, Eq. (14) only solves Eq. (1) for the case of an equilateral triangle:

$$u = \frac{k}{3c}(x - c) \left[\frac{1}{2} \left(x + \frac{1}{2} \right) - \frac{\sqrt{3}}{2} \left(y - \frac{\sqrt{3}}{2} \right) \right] \left[\frac{1}{2} \left(x + \frac{1}{2} \right) + \frac{\sqrt{3}}{2} \left(y + \frac{\sqrt{3}}{2} \right) \right]$$
$$= \frac{k}{12c} (x - c) [(2x + 4c)^2 - 12y^2].$$

This well-known solution [24,39,79] is shown in Fig. 6.

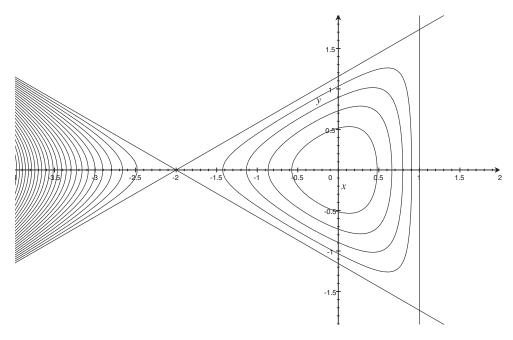


FIG. 6. Exact solution for Poiseuille flow in domains with 60° angles between flat no-slip surfaces: center, closed equilateral triangle; left, unbounded 60° wedge. The solution in both cases is given by Eq. (14) for N=3 in the domains where u>0.

Proof. Substituting (14) into (1), we obtain

$$\nabla^2 u = a \sum_{i} \sum_{j \neq i} (\hat{n}_i \cdot \hat{n}_j) \prod_{l \neq i, j} [(\hat{n}_l \cdot \vec{x}) - c_l] = -k.$$
 (15)

Since k is constant, all terms involving \vec{x} must vanish. For N=3,

$$\nabla^2 u = 2a(\vec{b} \cdot \vec{x} + b_0) = -k,$$

where

$$b_0 = c_1(\hat{n}_2 \cdot \hat{n}_3) + c_2(\hat{n}_1 \cdot \hat{n}_3) + c_3(\hat{n}_1 \cdot \hat{n}_2),$$

$$\vec{b} = \hat{n}_1(\hat{n}_2 \cdot \hat{n}_3) + \hat{n}_2(\hat{n}_1 \cdot \hat{n}_3) + \hat{n}_3(\hat{n}_1 \cdot \hat{n}_2).$$

Without loss of generality, let $\hat{n}_1 = (1,0)$, $\hat{n}_2 = (\cos \theta_2, \sin \theta_2)$, and $\hat{n}_3 = (\cos \theta_3, -\sin \theta_3)$. Setting $\vec{b} = \vec{0}$ yields

$$\sin \theta_2 \cos \theta_2 = \sin \theta_3 \cos \theta_3,$$

$$\sin \theta_2 \sin \theta_3 = \cos \theta_2 \cos \theta_3 + \cos^2 \theta_2 + \cos^2 \theta_3.$$

Requiring $\theta_2, \theta_3 \in (0, \pi)$ implies $\theta_2 = \theta_3 = \theta$ and $\tan^2 \theta = 3$ and thus $\theta = \pi/3$ or $2\pi/3$. The only possible finite domain is an equilateral triangle, which can be centered on the origin by choosing $\theta = 2\pi/3$ and $c_1 = c_2 = c_3 = c$. Finally, $b_0 = -k/a$ implies a = k/3c.

C. Equilateral wedge

As shown in Fig. 6, the same solution (15) also holds with u > 0 in an unbounded 60° wedge-shaped domain. The geometric interpretation is the same (product of distances to three surfaces of the equilateral triangle) only now the third surface is hidden behind the apex of the wedge, as

shown in Fig. 5(c). Since it is the product of three distances, the velocity along the centerline of the equilateral wedge has cubic scaling $u \propto |x|^3$:

$$u(x,0) = \frac{k}{12c}(x-c)(2x+4c)^2 \sim \frac{kx^3}{3c} \quad \text{as } x \to -\infty.$$
 (16)

Below, in Eq. (27), we explain why this scaling differs from that of the hyperbolic wedge solution $u \sim x^2$ derived above in Eq. (13).

D. Uniqueness of the equilateral solution

It is clear that the ansatz (14) cannot hold in general. For example, for N=4, the biparabolic form $u \propto (a^2-x^2)(b^2-y^2)$ violates Eq. (1). The ansatz also fails for parabolic Hagen-Poiseuille flow for a circular cross section or any other smoothly curved shape, which can be viewed as a limit of infinitely many infinitesimal sides. In fact, no solutions exist of the form (14) for N>3.

Proof. In order to satisfy Eq. (15) for all \vec{x} in the domain (where x and y vary independently) the coefficients of all terms $a_{m,n}x^my^n$ for $m,n=0,1,\ldots,N-2$ must vanish except for the constant term, which must satisfy $a_{0,0}=-k$. We must therefore satisfy $(N-2)^2$ equations by choosing parameters in Eq. (14). There are N coefficients c_l and N orientation angles for the unit vectors \hat{n}_l , which are independent, except for overall rotation and dilation (and rescaling of u). Solvability thus requires $2N-2 \ge (N-1)^2$ or $N < 1 + \sqrt{7} < 4$.

Therefore, while the ansatz (14) holds in general for N = 2, it only works for the equilateral geometries for N > 2, where the unique solution (up to translation, rotation, or dilation) is given by Eq. (15). Even isosceles triangular domains have different solutions [80].

V. DOMAINS FOR GIVEN UNIDIRECTIONAL FLOWS

A. General solution of Poisson's equation

For any geometry and Dirichlet boundary condition u = U(x, y), the solution to Poisson's equation (1) for unidirectional flow can be expressed as the sum of a pressure-driven Poiseuille flow (particular solution) u_p and a Couette shear flow (homogeneous solution)

$$u(x,y) = u_p(x,y) + u_s(x,y),$$
 (17)

where we can choose u_p to be any of the exact solutions above, such as Hagen-Poiseuille flow (10), or the general conic section flow (6). The shear flow is a harmonic function, which solves Laplace's equation

$$\nabla^2 u_s = 0 \tag{18}$$

with a Dirichlet boundary condition

$$u_s(x, y) = U(x, y) - u_p(x, y),$$
 (19)

which is generally nonconstant even in the case of no slip, U = 0. As usual, the harmonic function can be expressed as the real (or imaginary) part of an analytic function, the complex potential $u_s = \text{Re}\Phi(z)$, where z = x + iy.

In summary, the general solution of Eq. (1) has the form

$$u(x,y) = \sum_{m=0}^{2} \sum_{n=0}^{2} A_{mn} x^{m} y^{n} + \text{Re}\Phi(x+iy).$$
 (20)

The basic idea of adding a harmonic function to a quadratic particular solution can be traced to de Saint-Venant [12] and general formulas were developed by Muskhelishvili [19,21]. Using

Hagen-Poiseuille flow (10) as the particular solution, we recover the representation of Tao [24],

$$u(z,\overline{z}) = -\frac{k}{4}z\overline{z} + \Psi(z) + \overline{\Psi}(\overline{z}), \tag{21}$$

where $\bar{z} = x - iy$ is the complex conjugate and $2\Psi = (k/4)R^2 + \Phi$. This form of the solution can also be derived by integrating Poisson's equation (1) after a change of variables [24,56,58]

$$-\frac{\partial^2 u}{\partial \overline{z} \partial z} = \frac{k}{4} \tag{22}$$

related to the complex gradient operator [26,77]. This solution may seem less general, but it is equivalent to Eq. (20). The bilinear terms in the sum are harmonic, and the quadratic terms have the same form as Eq. (21), since $2x^2 = z\overline{z} + \text{Re}z^2$ and $2y^2 = z\overline{z} + \text{Re}(iz^2)$. Nevertheless, as illustrated below, it is easier to start with other particular solutions u_p in Eq. (20) when constructing solutions for domains that do not resemble pipes.

Finding the complex potential $\Phi(z)$ for nonconstant Dirichlet boundary conditions in a given domain is possible in theory (Sec. VI), but often challenging in practice. However, we can easily produce new solutions for unidirectional flow by relaxing constraints on the precise shape of the boundary. By choosing any harmonic function u_s , we can generate a new exact solution of the form $u = u_p + u_s$ from any of the particular solutions above, where the no-slip boundary is defined implicitly by u = 0.

B. Deformed pipes

Power-law complex potentials $\Phi(z) \propto z^m$ in Eq. (21) yield de Saint-Venant's original solutions for *m*-sided polygonal domains with rounded edges [21]

$$\tilde{u} = 1 - \tilde{r}^2 + a_m \tilde{r}^m \sin(m\theta), \tag{23}$$

where we use polar coordinates $z = re^{i\theta}$ and define $\tilde{r} = r/R$ and $\tilde{u} = 4u/kR^2$. For example, the no-slip boundary in the case m = 5 and $a_5 = 0.11$ resembles a rounded pentagon and the case m = 4 and $a_4 = -0.21i$ a rounded square, as shown in Figs. 7(a) and 7(b). By varying a_m , the pipe cross section can have more pointed corners, like a star, as shown in Fig. 7(e) for m = 7 and $a_7 = 0.117$.

Interestingly, these exact solutions of de Saint-Venant [12] resemble the approximate solutions for slightly different geometries obtained by Mortensen *et al.* [40] using boundary perturbation methods. Such approximations have a long history in fluid mechanics, also based on conformal mapping in two dimensions [81,82]. These comparisons suggest that, rather than deriving approximate solutions for a given geometry [39], it could be advantageous to derive exact solutions for approximate geometries, guided by the many examples here and in the literature.

A wide variety of other shapes can be created from the general Laurent series $\Phi(z) = \sum_{n=-\infty}^{\infty} a_n z^n$ to arbitrary perturbations of the circular geometry

$$\tilde{u} = 1 - \tilde{r}^2 + \sum_{n = -\infty}^{\infty} a_n \tilde{r}^n \cos(n\theta). \tag{24}$$

The Laurent coefficients $\{a_n\}$ can in principle be systematically fitted to approximate a given geometry of interest, using the general solution method below.

Let us first consider some simple examples plotted in Fig. 7. The choice $a_2 = 0.93i$ and $a_4 = -0.3i$ (with other $a_n = 0$) yields a slitlike cross section that closely resembles parallel plates with rounded circular ends, as shown in Fig. 7(c). The choice $a_n = -a^{-(n+1)}$ for all $n \ge 0$ distorts the circular pipe from one side

$$\tilde{u} = 1 - \tilde{r^2} - \frac{a - \tilde{r}\cos\theta}{a^2 - 2a\tilde{r}\cos\theta + \tilde{r}^2} \tag{25}$$

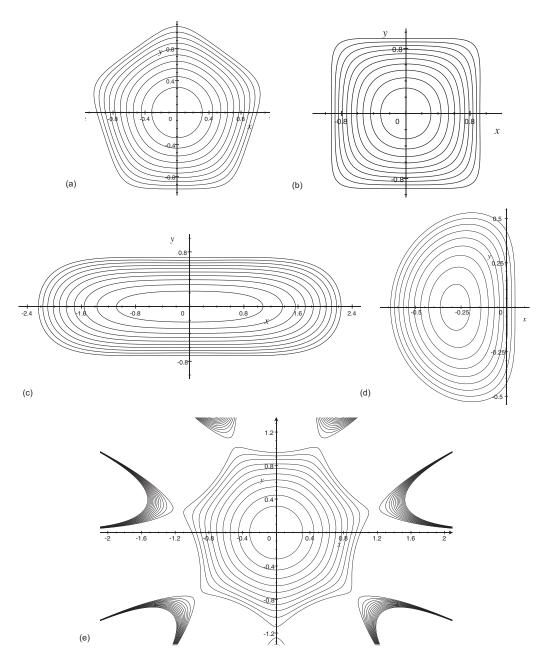


FIG. 7. Exact solutions for unidirectional flow in deformed pipes: (a) a pentagonal pipe; (b) a square pipe given by Eq. (23); (c) a rounded slit given by Eq. (24); (d) an asymmetric flattened pipe, given by Eq. (25); and (e) a seven-pointed star pipe, as well as seven smoothed wedge domains, given by Eq. (23), with parameters in the main text.

by introducing a simple pole in the complex potential

$$\Phi(z) = \frac{1}{z - a} = -\frac{1}{a} \sum_{n=0}^{\infty} \left(\frac{z}{a}\right)^n.$$
 (26)

If the pole lies just outside the circular domain of unperturbed Hagen-Poiseuille flow, the pipe appears to be flattened against a planar surface, as shown in Fig. 7(c) for a = 1.05.

The Laurent series (24) corresponds to an implicit parametrization of the boundary (u = 0) in polar coordinates. Wang [83] showed that exact solutions can also be constructed for a class of symmetric bipolar shapes, albeit in the context of torsion of a compound bar.

C. Corners

Figure 7(e) also illustrates how these solutions for bounded starlike domains also describe (multiple) unbounded wedgelike domains with smoothed corners, farther from the origin. The asymptotic scaling of the velocity along the center of each wedge is $u \sim r^m$, where $2\alpha = \pi/m$ is the opening angle of the wedge. For m = 3, we recover the asymptotic scaling $u \sim r^3$, derived above for the equilateral wedge. The constraint for a positive solution m > 2 implies that the wedge angle must be acute, $2\alpha < \pi/2$, as noted above.

The different asymptotic scalings for the hyperbolic and equilateral wedge solutions above can be reconciled by constructing the general solution for a wedge

$$u(r,\theta) = \frac{k r^2}{4} \left(\frac{\cos(2\theta)}{\cos(2\alpha)} - 1 \right) + K r^{\pi/2\alpha} \cos\left(\frac{\pi \theta}{2\alpha}\right), \tag{27}$$

where the physical constraint (5) requires an acute opening angle $2\alpha < \pi/2$. The first term is the hyperbolic particular solution (13) scaling as $u \sim x^2$ along the centerline. The second term is the homogeneous solution, which always dominates the asymptotic scaling $u \sim x^{\pi/2\alpha}$ as $x \to \infty$ as a result of the physical constraint. Since the homogeneous solution must be included to satisfy any additional boundary conditions, this scaling dominates in bounded wedge domains, such as the isosceles triangle, where it appears as the leading term in an eigenfunction series solution [80]. The equilateral wedge solution (16) is a special case of Eq. (27), where $u \sim x^3$ for $2\alpha = \pi/3$.

The asymptotic scalings of corner flows are summarized in Fig. 8. Particular solutions grow faster with decreasing confinement, as $u \sim x^p$ with p=0 for parallel plates, p=1 for a parabolic corner, and p=2 for all wedges with acute opening angles $(2\alpha < \frac{\pi}{2})$. In contrast, homogeneous solutions grow faster with increasing confinement, as for wedges of decreasing α , where $u \sim x^{\pi/2\alpha}$. For wedges with obtuse opening angles, neither particular nor homogeneous solutions exist.

Moffatt and Duffy [47] were the first to recognize the significance of right angle corners for Poiseuille flows in bounded ducts, related to the discussion above. For acute angles, the dominant flow near the corner is a locally determined similarity solution (13) with subdominant terms affected by the global geometry. For obtuse angles, a local similarity solution does not exist and the dominant flow is a nonuniversal eigenfunction expansion, determined globally by the shape of the duct. Physically, an obtuse-angle corner does not exert enough drag on the fluid to control the flow profile.

D. Deformed coaxial cylinders

The domain for the general solution (20) need not be simply connected. For example, by adding shear flow between moving coaxial cylinders $\Phi(z) \propto \log z$ to Hagen-Poiseuille flow in a circular pipe, we obtain the general solution for unidirectional flow between no-slip coaxial circular cylinders

$$\tilde{u} = 1 - \tilde{r}^2 + \beta \ln \tilde{r},\tag{28}$$

shown in Fig. 9(a) for $\beta = 1$. Once again, we can add a Laurent series $\Phi(z) = \sum_n a_n z^n$ to represent general perturbations of the coaxial geometry

$$\tilde{u} = 1 - a_x \tilde{x}^2 - a_y \tilde{y}^2 + \beta \ln \tilde{r} + \sum_{n = -\infty}^{\infty} a_n \tilde{r}^n \cos(n\theta). \tag{29}$$

The case $a_x = a_y = \beta = 1$ and $a_{-1} = 0.06$ (with $a_n = 0$ for $n \neq -1$), shown in Fig. 9(b), approximates the important case of a misaligned inner cylinder, causing increased hydraulic

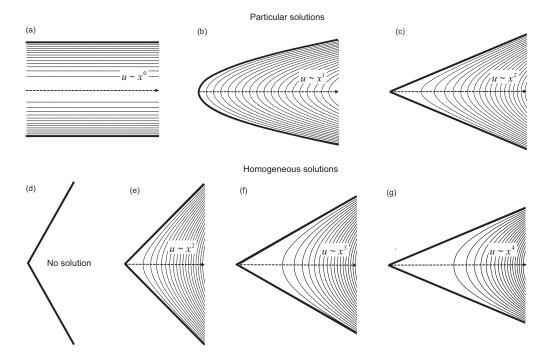


FIG. 8. Geometry dependence of the centerline velocity scaling $u \sim x^p$ near a corner in unidirectional flow. Particular solutions grow faster (larger p) with decreasing confinement, as illustrated by (a) parallel plates with p=0, (b) parabolic corners with p=1, and (c) acute-angle wedges with p=2. No solutions exist for (d) obtuse angle wedges. For acute-angle wedges, homogeneous solutions instead grow faster with increasing confinement, as shown for opening angles (e) $\pi/2$ with p=2, (f) $\pi/3$ with p=3, and (g) $\pi/4$ with p=4.

resistance on the right and faster flow on the left [84]. The inner pipe can also be distorted into symmetric shapes of n-fold symmetry via higher-order poles in the Laurent series. The case $a_x = a_y = \beta = 1$ and $a_{-4} = 0.001$, shown in Fig. 9(c), corresponds to a rounded square inner pipe with four velocity maxima along the widest sections centered on the faces. By breaking symmetry in the particular solution $a_x \neq a_y$, the outer pipe can be more strongly distorted or connected to the inner pipe. The case $a_x = 1.1$, $a_y = \beta = 1$, and $a_{-1} = 0.1$, shown in Fig. 9(d), creates a single pipe with an asymmetric C-shaped cross section.

E. Deformed plates

Another class of solutions of the general form (20) corresponds to geometrical perturbations of Poiseuille flow between flat plates

$$\tilde{u}(\tilde{x}, \tilde{y}) = 1 - \tilde{y}^2 + \text{Re}\Phi(\tilde{x} + i\,\tilde{y}),\tag{30}$$

where first we consider placing symmetric pairs of simple poles just outside the plates using the function

$$F(\tilde{z}) = \frac{1}{z - ia} - \frac{1}{z + ia} = \frac{2ia}{z^2 + a^2}.$$
 (31)

With an imaginary coefficient $\Phi(\tilde{z}) = -i\gamma F(\tilde{z})$, the solution

$$\tilde{u}(\tilde{x}, \tilde{y}) = 1 - \tilde{y}^2 + \frac{2a\gamma(\tilde{x}^2 - \tilde{y}^2 + a^2)}{(\tilde{x}^2 + \tilde{y}^2)^2 + 2a^2(\tilde{x}^2 - \tilde{y}^2) + a^4}$$
(32)

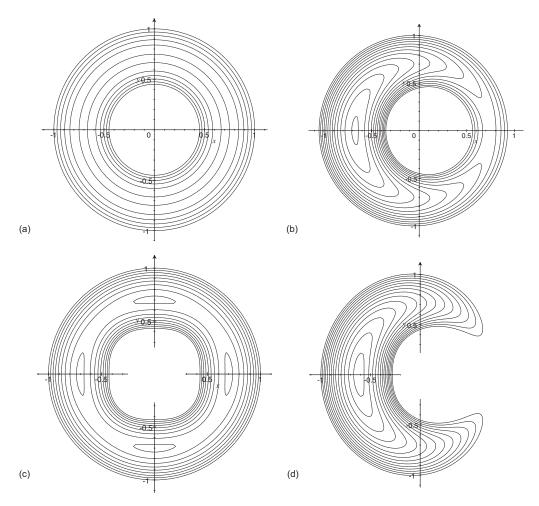


FIG. 9. Exact solutions for (a) coaxial circular pipes [Eq. (28)] as well as (b) off-center near-circular pipes, (c) a rounded square inside a circle, and (d) a single C-shaped single pipe, given by various cases of Eq. (29) described in the text.

describes a symmetric bulge in the plates, as shown in Fig. 10. The idea of warping a platelike geometry by placing poles away from the axis has also been used to construct exact solutions to the Navier-Stokes equations having steady vortex structures [3].

Alternatively, with a real coefficient $\Phi(\tilde{z}) = \gamma F(\tilde{z})$, the solution

$$\tilde{u}(\tilde{x}, \tilde{y}) = 1 - \tilde{y}^2 + \frac{4a\gamma \tilde{x}\tilde{y}}{(\tilde{x}^2 + \tilde{y}^2)^2 + 2a^2(\tilde{x}^2 - \tilde{y}^2) + a^4}$$
(33)

describes a twist in the plates, as shown in Fig. 11(a) for a = 4 and $\gamma = 10$. The plates can then be deformed into a snakelike pattern by adding alternating twists at periodic locations

$$\Phi(\tilde{z}) = \gamma (F(\tilde{z}) - F(\tilde{z} - b) - F(\tilde{z} + b) + F(\tilde{z} - 2b) + F(\tilde{z} + 2b) - F(\tilde{z} - 3b) + \cdots), \quad (34)$$

as shown in Fig. 11 for a = 4, b = 5, and $\gamma = 10$.

Periodic deformations of parallel plates can be achieved by adding complex sinusoidal perturbations. For example, the exact solution

$$\tilde{u}(\tilde{x}, \tilde{y}) = 1 - \tilde{y}^2 + \text{Re}\sigma \cosh(i\tilde{z}) = 1 - \tilde{y}^2 + \sigma \cosh(\tilde{y})\cos(\tilde{x})$$
(35)

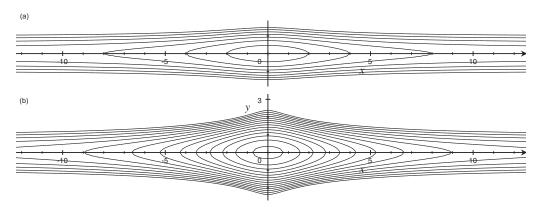


FIG. 10. Exact solutions for flow between deformed parallel plates with a central bulge, given by Eq. (32) with a=4 and (a) $\gamma=2$ and (b) $\gamma=6$.

is shown in Fig. 12. The case $\sigma = 0.3$ in Fig. 12(a) describes smooth grooves along the plates, while the case $\sigma = 0.84$ in Fig. 12(b) describes a sawtooth surface with diamondlike ribs.

F. Flat-bottom microchannels, troughs, and glaciers

A useful observation is that every isovelocity contour (u = const) in our solutions above could also serve as the no-slip boundary of the domain. This follows from the simple fact that the solution to Eq. (1) is invariant to shifting by a constant, which is a solution to the homogeneous equation.

Some examples are shown in Fig. 13 with relevance for microfluidic devices [27,28,39]. By subtracting 1 from the solution in Fig. 11(c), we obtain the solution in Fig. 13(a) for a microchannel

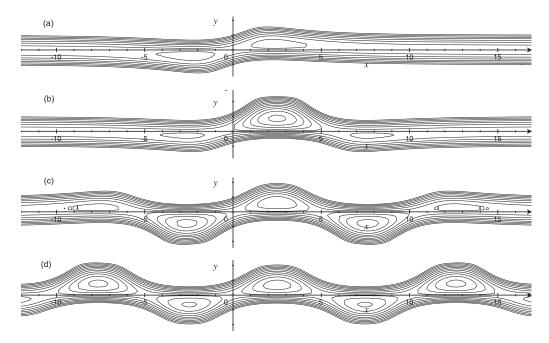


FIG. 11. Exact solutions for flow between deformed parallel plates with a sequence of twists, given by Eq. (33) with a = 4, b = 4, and $\gamma = 10$ for (a) one, (b) two, (c) four, and (d) six terms in Eq. (34).

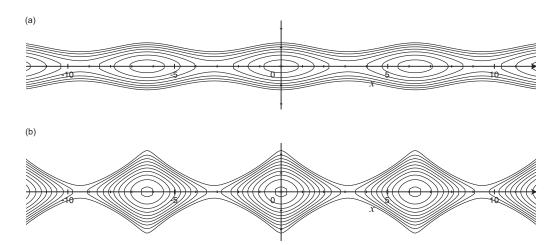


FIG. 12. Exact solutions for flows between periodically grooved plates, given by (35) with (a) $\sigma = 0.3$ and (b) $\sigma = 0.84$. These solutions in the lower half plane could also represent the free-surface flow of a river over a grooved bottom, or of a glacial ice cap over a mountain range.

with a flat floor and a curved ceiling, similar to what can be made by various soft lithography methods. This solution also resembles the case of a parabolic microchannel analyzed by Bruus [39] using perturbation methods.

As noted above, the same mathematical methods could be applied not only to Poiseuille flows in channels with no-slip walls, but also to unidirectional Couette flows with moving walls or to mixed Couette-Poiseuille flows with both slipping and nonslipping surfaces. In order to illustrate the latter case, we subtract 0.5 from the solution in Fig. 12(b) to obtain the flow in Fig. 13(b) for a triangular channel with a no-slip ceiling and a perfect-slip (stress-free) floor, e.g., due to a superhydrophobic coating. Turned upside down, this is also an example of drainage flow with a free surface in a trough [17], which could also describe an advancing glacier in a wedge-shaped valley of constant cross section [44]. The examples in Fig. 12, if restricted to the lower half plane, could likewise describe a continental ice cap with a flat upper surface, slowly flowing over periodic mountain ranges.

G. Nearly rectangular domains

Next we consider rectangular domains, which have well-known series solutions [39], such as a rectangular corner (semi-infinite strip) $0 < \tilde{y} < i\pi$ and x > 0, with no slip U = 0. In this case, the solution can be represented as a Fourier series

$$\tilde{u} = \frac{4}{\pi} \sum_{n>0 \text{ odd}}^{\infty} \frac{(1 - e^{-n\tilde{x}}) \sin(n\tilde{y})}{n^3},$$
(36)

where $\tilde{u} = kL^2$, $\tilde{x} = x/L$, and $\tilde{y} = y/L$ for a given length scale L. This series cannot be differentiated term by term, e.g., to calculate the viscous stress along the end, but it can be made

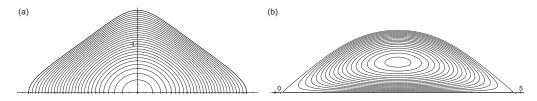


FIG. 13. Exact solutions for flows in microchannels with (a) slipping or (b) no-slip lower walls, obtained by adding constants to the solutions in (a) Fig. 11(c) and (b) Fig. 12(b).

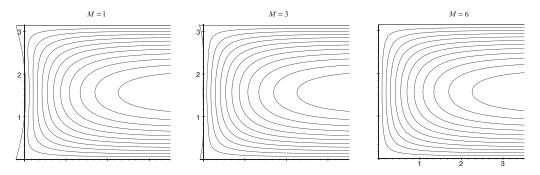


FIG. 14. Exact solutions for nearly rectangular corners with M terms in Eq. (41).

uniformly convergent (and thus differentiable) by subtracting the particular solution for parallel plates

$$\tilde{u}_p = \frac{\tilde{y}(\pi - \tilde{y})}{2} = \tilde{u} - \tilde{u}_s,\tag{37}$$

$$\tilde{u}_s = -\frac{4}{\pi} \sum_{n>0 \text{ odd}}^{\infty} \frac{e^{-n\tilde{x}} \sin(n\tilde{y})}{n^3} = \frac{4}{\pi} \text{Im } \Phi(\tilde{z}).$$
 (38)

In this case, we can sum the series to obtain simple formulas for higher derivatives of the complex potential

$$\Phi(\tilde{z}) = \sum_{n>0 \text{ odd}}^{\infty} \frac{e^{-n\tilde{z}}}{n^3},$$

$$\Phi'''(\tilde{z}) = -\sum_{n>0 \text{ odd}}^{\infty} e^{-n\tilde{z}} = -\frac{e^{-\tilde{z}}}{1 - e^{-2\tilde{z}}} = -\frac{1}{2 \sinh \tilde{z}} \quad (\text{Re}\tilde{z} > 0),$$

$$\Phi''(\tilde{z}) = -\frac{1}{2} \ln \tanh \frac{\tilde{z}}{2},$$
(40)

but it does not seem possible to integrate two more times to obtain a closed-form solution. Below we will encounter similar problems in evaluating the Schwarz integral formula for $\Phi(\tilde{z})$.

Because the terms in the expansion are harmonic, however, we can construct exact solutions for nearly rectangular corners by simply truncating the series

$$\tilde{u} = \frac{\tilde{y}(\pi - \tilde{y})}{2} - \frac{4}{\pi} \sum_{m=1}^{M} \frac{e^{-(2m-1)\tilde{x}} \sin[(2m-1)\tilde{y}]}{(2m-1)^3}$$
(41)

since each term in the Fourier series is also harmonic,

$$\operatorname{Im} e^{-n(\tilde{x}+i\tilde{y})} = -e^{-n\tilde{x}}\sin(n\tilde{y}).$$

As shown in Figs. 14(a)-14(c) for M=1,2, and 6, respectively, the domains corresponding to exact solutions with a few terms are half strips with only slightly warped ends and the domain with six terms is almost indistinguishable from the rectangular corner. In the same way, we can derive exact solutions for finite, nearly rectangular pipes

$$\tilde{u} = \frac{1}{2}\tilde{y}(\pi - \tilde{y}) - \frac{4}{\pi} \sum_{m=1}^{M} \frac{\cosh[(2m-1)\tilde{x}]\sin[(2m-1)\tilde{y}]}{(2m-1)^3 \cosh[(2m-1)\tilde{L}]},\tag{42}$$

MARTIN Z. BAZANT

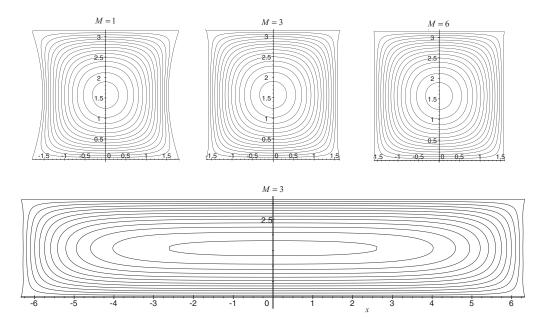


FIG. 15. Exact solutions for near rectangles with M terms in Eq. (42).

with dimensionless height π and width $2\tilde{L}$. The Fourier series solution [39] is again broken into the parabolic Poiseuille flow between flat plates (first term) and a truncated series (second terms) of M harmonic terms, since

$$\operatorname{Im} \sinh[n(\tilde{x} + i\,\tilde{y})] = \cosh(n\tilde{x})\sin(n\tilde{y}).$$

Some examples are shown in Fig. 15 for near squares $(2\tilde{L} = \pi)$ and a near rectangle $(2\tilde{L} = 4\pi)$. More generally, we can truncate any eigenfunction expansion, or finite Fourier transform [59], solving Poisson's equation (with homogeneous Robin boundary conditions), since each term must satisfy the homogeneous Laplace's equation.

VI. UNIDIRECTIONAL FLOWS FOR GIVEN DOMAINS

A. General integral solution

We have seen that it is easy to generate exact solutions of the form (20), but only if we are allowed to choose the boundary geometry. The difficulty lies in working backward: Given a boundary and a convenient choice of the Poiseuille-flow particular solution u_p , what is the harmonic function (shear flow) u_s satisfying the Dirichlet boundary condition (19) that is required to complete the solution (17)?

Using complex analysis, a formal exact solution can be obtained in integral form for any simply connected domain as follows, adapting the arguments of Tao [25]. Let w = f(z) be a conformal map from the given z domain to the upper half w plane, whose existence is guaranteed by the Riemann mapping theorem. The complex potential for the shear flow in the w plane is then given by the Schwarz integral formula

$$\Phi(w) = \frac{1}{\pi i} \int_{-\infty}^{\infty} \frac{u_s(f^{-1}(\xi))}{\xi - w} d\xi, \tag{43}$$

where $u_s(z) = U(z) - u_p(z)$ is the Dirichlet boundary condition in the z domain. We thus arrive at the general solution

$$u(x,y) = u_p(x,y) + \text{Re}\Phi(f(x+iy)), \tag{44}$$

which applies to all physically relevant problems, as in all of our examples, where the flow is bounded by a polynomial function. The reason is that the Schwarz integral (43) provides the unique solution to the Dirichlet problem provided only that $\Phi(w)$ is holomorphic and $|w^{\alpha}\Phi(w)|$ bounded for some $\alpha>0$ in the closed upper half plane.

B. Rectangular corner

Let us illustrate the Schwarz integral solution for the case of a rectangular corner considered above. The particular solution in Eq. (44) is again the Poiseuille flow between parallel plates (37), which prescribes a parabolic flow profile on the end of the rectangle (x = 0). This nonuniform Dirichlet boundary condition makes analytical progress difficult.

In order to obtain the complex potential for the shear flow, we conformally map the half strip $(0 < \tilde{y} < i\pi)$ and $\tilde{x} > 0$ using $\tilde{w} = \cosh(\tilde{z})$ to the upper half plane, where the following Schwarz integral solves the Dirichlet problem:

$$\Phi(\tilde{w}) = \frac{1}{2\pi i} \int_{-1}^{1} \frac{(\cos^{-1}\xi)(\pi - \cos^{-1}\xi)}{\xi - \tilde{w}} d\xi, \tag{45}$$

which can then be mapped back to the z plane to obtain the solution

$$\Phi(f(\tilde{z})) = \frac{1}{2\pi i} \int_0^{\pi} \frac{s(\pi - s)\sin s}{\cos s - \cosh \tilde{z}} ds. \tag{46}$$

Unfortunately, this integral cannot be expressed in terms of elementary functions, but it can be used as a basis for further analysis, such as asymptotic expansions near the corners where the Fourier series (38) loses accuracy.

C. Symmetric boundaries: River growth

The preceding examples illustrate the difficulty of finding exact solutions for given geometries, since the harmonic homogeneous solution usually has nonconstant boundary data in order to cancel the particular solution on the boundary. In some cases, however, the symmetry of the geometry leads at least to piecewise constant boundary data, which is easier to handle. This is the case when all no-slip (u = 0) boundaries are isovelocity contours of the same quadratic-form particular solution in Eq. (20), i.e., conic sections.

Let us consider the following example, which could describe groundwater flow [Fig. 2(c)] for the case of river growth in a channel geometry (Fig. 16). Recent work has relied on either numerical solutions or the approximation of Poisson's equation by Laplace's equation, thus enabling the more straightforward application of (time-dependent) conformal maps [37,85]. Here we formulate a river growth problem that has a simple exact solution for the full model, based on Poisson's equation.

We solve $\nabla^2 \tilde{u} = -1$ for $\tilde{u} = \kappa h^2/2P$, where h is the height of the water table, P is the precipitation rate, and κ is the soil permeability. We impose Dirichlet boundary conditions $\tilde{u} = 0$ at $\tilde{y} = \pm 1$ to model a strip of land between two parallel rivers or lakes and also at $\tilde{y} = 0$ for $\tilde{x} < 0$ to model a river growing along the center of the strip by erosion. The key simplifying feature is that the central river lies along an isovelocity line of the particular solution for the height profile in the absence of the river, which is analogous to the Poiseuille flow between parallel plates.

The solution has the form

$$\tilde{u}(\tilde{x}, \tilde{y}) = 1 - \frac{\tilde{y}^2}{2} + \phi(\tilde{x}, \tilde{y}), \tag{47}$$




FIG. 16. (a) Exact solution to Poisson's equation for unidirectional flow between flat plates with a parallel half plate inserted at the center [Eqs. (47) and (48)]. (b) Taking a square root, the same solution also describes the height of the water table in a strip of land between two rivers or lakes, where another river grows by erosion down the center of the strip.

where the harmonic function $\phi(\tilde{x}, \tilde{y})$ satisfies $\phi(\tilde{x}, \pm 1) = 0$ and $\phi(\tilde{x} < 0, 0) = -1$. The complex potential $\Phi(\tilde{x} + i\tilde{y})$ can be obtained by conformal mapping

$$\Phi(z) = \frac{1}{\pi} \log \left(\frac{\sqrt{1 - e^{\pi z}} + 1}{\sqrt{1 - e^{\pi z}} - 1} \right),\tag{48}$$

where $\phi = \text{Im}\Phi(z)$. The solution is shown in Fig. 16.

The river will grow by erosion along the *x* axis, according to the principle of local symmetry, at a constant velocity, as a result of translational invariance. The speed of river growth can be calculated from the solution as

$$v \sim |\nabla u|^{\eta} \sim \left| \frac{\partial \tilde{u}}{\partial \tilde{x}}(0,0) \right|^{\eta} = 2|\Phi'(0)|^{\eta}$$
 (49)

in the case of a power-law growth model with exponent η . As noted by Cohen *et al.* [37], only the harmonic part of the solution determines the gradient at the river tip, leading to growth in the direction of local symmetry. However, we see that the harmonic function is related to the particular solution of Poisson's equation, which determines its boundary conditions. Therefore, the rate of growth down the centerline, as well as the shape of the river as it approaches the centerline (if it were initially displaced to one side), depends on the full solutions of Poisson's equation, including the forcing term.

In this way, the global patterns formed by Poissonian growth will differ from their approximations by Laplacian growth (Loewner evolution in two dimensions) [85], in spite of satisfying the same the principle of local symmetry for the tip velocity. The effect of the forcing term in Poissonian growth is analogous to that of the drift term in transport limited growth: Local properties, such as the fractal dimension of advection-diffusion-limited aggregation [86], are universal, determined by diffusive Laplacian growth, while the global shape of the pattern is determined by the boundary conditions and the non-Laplacian forcing or drift terms [87]. In both cases, diffusion dominates at small length scales because it appears as the highest derivative in the governing transport equation.

D. General series solution

In this article we have focused on closed-form exact solutions for the flow profile, which provide many insights, but they are not convenient for analytically evaluating integrals of the solution, such as the total flow rate or hydraulic resistance, as a result of either implicit boundary representations (Sec. V) or intractability of the Schwarz integral (43). On the other hand, it is possible to derive general series solutions for the flow profile and hydraulic resistance in terms of the Maclaurin series coefficients of the conformal map from the unit disk to the domain, as first discovered by

Morris [22]. The reader is referred to the book of Pólya and Szegö [23] for a discussion of complex series expansions, as well as rigorous bounds, for the torsional rigidity of a prismatic beam, which is analogous to the hydraulic conductance of a pipe. This connection has recently been exploited by Kacimov and Kayumov [88] to calculate the permeability of cylinder packings, but otherwise the general solution has largely escaped notice in hydrodynamics. Other analogies from Fig. 2 include the average temperature of an electrical wire, the mean escape time from a cylinder, and the average height of a soap bubble or draining aquifer.

VII. UNIDIRECTIONAL FLOW WITH NONCONSTANT FORCING

A. General solution of Poisson's equation in two dimensions

The same mathematical methods above can be extended to solve the general Poisson equation

$$-\nabla^2 u = \rho \tag{50}$$

for a nonconstant forcing term $\rho(x,y)$ (charge density). Although this situation no longer describes unidirectional flow or soap bubbles, it is relevant for the many other physical problems sketched in Fig. 2. Besides electrostatics in a nonuniformly charged cylinder, important applications include resistive heating in a wire with nonuniform current density, the reaction-diffusion process in a catalyst rod with nonuniform reaction rates, and electrokinetic phenomena in a typical pore or microchannel with nonuniform diffuse charge density.

As long as a particular solution u_p can be derived for a given ρ , then families of exact solutions can be generated by simply adding harmonic functions u_s , which solve the homogeneous (Laplace) equation. This idea can be exploited in any number of dimensions, but it is easiest to generate harmonic functions in two dimensions as the real parts of analytic functions, yielding the general solution (44). For a given geometry and particular solution, the harmonic function is uniquely determined by the Schwarz integral (43) in terms of the conformal map w = f(z) of the domain to the upper half plane.

For example, in the case of a general Nth-order polynomial charge density in two dimensions

$$\rho(x,y) = \sum_{m=0}^{N} \sum_{n=0}^{N} \rho_{m,n} x^m y^n,$$
(51)

the particular solutions of Eq. (50) are (N + 2)-order polynomials

$$u_p(x,y) = \sum_{m=0}^{N+2} \sum_{n=0}^{N+2} A_{m,n} x^m y^n$$
 (52)

whose coefficients are subject to the constraints

$$(m+2)(m+1)A_{m+2,n} + (n+2)(n+1)A_{m,n+2} = -\rho_{m,n}$$
(53)

and

$$A_{m+2,N+1} = A_{m+2,N+2} = A_{N+1,n+2} = A_{N+2,n+2} = 0$$
(54)

for all $m, n \in \{0, 1, ..., N\}$. In the case of constant charge density N = 0, this general polynomial solution reduces to the quadratic-form solution for a conic section domain (6) and (7).

B. Unidirectional linear electrokinetic phenomena

Consider a long straight pore or microchannel of arbitrary cross section, filled with a liquid electrolyte, having an arbitrary surface charge distribution $q_s(x,y)$ that does not vary with axial position. In equilibrium, there is a nonuniform diffuse charge density $\rho_{eq}(\phi)$, resulting from imbalances in ionic concentrations, which depends on the electrostatic potential $\phi(x,y)$, determined

self-consistently by Poisson's equation

$$-\varepsilon \nabla^2 \phi = \rho_{eq}(\phi) \tag{55}$$

and the electrostatic boundary condition $-\varepsilon \hat{n} \cdot \nabla \phi = q_s$. The zeta potential $\zeta(x, y)$ is defined as the value of $\phi(x, y)$ at the surface.

In linear response to a small axial electric field E there is a unidirectional electro-osmotic flow with axial velocity $u_e(x,y)$ given by the balance of viscous stress and electrostatic body force (Maxwell stress) on the fluid

$$-\mu \nabla^2 u_e = \rho_{eq}(\phi) E. \tag{56}$$

There can also be a unidirectional pressure-driven flow $u_g(x,y)$ in response to an axial pressure gradient G,

$$-\mu \nabla^2 u_g = G, (57)$$

which results in an axial streaming current (advection of diffuse charge). Each of the flow fields satisfies no-slip conditions on the boundary $u_e = u_g = 0$.

These linear electrokinetic phenomena, sketched in Figs. 2(p)-2(q), are thus described by three Poisson equations (55)–(57), two of which have nonconstant (and nonlinear) forcing terms, related to the nonuniform distribution of diffuse charge. The general solution above could be applied to obtain the flow and current for a given distribution $\rho_{eq}(x,y)$ or it could be used as the basis for a numerical solution scheme. Fortuitously, we do not need to solve the equations to obtain some useful relationships by taking advantage of the fact that each unknown function can be expressed as the sum of a particular solution and a harmonic homogeneous solution. By combining Eqs. (55) and (56), the electro-osmotic flow can be expressed as

$$u_e = \frac{\varepsilon(\phi - \psi)E}{\mu},\tag{58}$$

where the first term is a particular solution and the second is the homogeneous solution, satisfying Laplace's equation

$$\nabla^2 \psi = 0. ag{59}$$

The no-slip condition implies that $\psi(x,y) = \zeta(x,y)$ on the boundary. In the limits of uniform zeta potential and thin double layers, where $\rho_e \to 0$ and $\phi \to 0$ over the central region of the pore, we recover the classical Helmholtz-Smoluchowski slip formula

$$u_e \to -\frac{\varepsilon \zeta E}{\eta}$$
 (60)

for electro-osmotic plug flow.

C. Proof of Onsager reciprocity

Onsager [89,90] argued that the linear-response matrix, which relates thermodynamic forces and fluxes near equilibrium, must be symmetric, based on the reversibility of the microscopic equations of motion. Onsager reciprocity is widely accepted, even in situations where it has not been rigorously proved from the equations of motion, and has become a fundamental postulate of nonequilibrium thermodynamics [91]. In particular, the linear-response matrix for electrokinetic phenomena is always assumed to be symmetric [38], even for anisotropic particles [92], channels [93], and surfaces [94]. In the case of a circular cylindrical capillary, reciprocal relations have been derived from the fundamental transport equations by Gross and Osterle [95] and Peters *et al.* [96], also allowing for linear response to salt concentration gradients. For general porous media, formal proofs of Onsager reciprocity for linear electrokinetics are also available, based on the assumptions of homogenization theory [97,98]. Here we simply exploit the mathematics of unidirectional flow.




FIG. 17. Unidirectional electrokinetic phenomena for a liquid electrolyte in a straight nanochannel or pore having irregular cross section and nonuniform surface charge density. In the absence of applied concentration gradients, the Onsager linear-response matrix in Eq. (61) relates two fluxes, the flow rate Q and electrical current I, to two forces, the axial pressure gradient G and electric field E.

The preceding results can be used to derive electrokinetic reciprocal relations for a straight pore of arbitrary cross-sectional shape and nonuniform surface charge around its perimeter, sketched in Fig. 17. There is no constraint on the topology of the cross section. A non-simply-connected domain would describe a medium with parallel pores, where the fluxes and flows are unidirectional.

Neglecting salt concentration gradients, the total flow rate Q and total current I are linearly related to the applied electric field and pressure gradient via the electrokinetic conductance matrix

$$\begin{pmatrix} Q \\ I \end{pmatrix} = \begin{pmatrix} L_H & L_{EO} \\ L_{SC} & L_E \end{pmatrix} \begin{pmatrix} G \\ E \end{pmatrix}, \tag{61}$$

where L_H , L_E , L_{EO} , and L_{SC} are the hydraulic (Darcy), electrical (Ohmic), electro-osmotic, and streaming-current conductances, respectively. We are now ready to establish Onsager symmetry. *Proof.*

$$L_{SC} = \frac{1}{G} \iint \rho_e u_g dx \, dy$$

$$= -\frac{\varepsilon}{G} \iint (\nabla^2 \phi) u_g dx \, dy \quad [Eq. (55)]$$

$$= -\frac{\varepsilon}{G} \iint (\nabla^2 (\phi - \psi)) u_g dx \, dy \quad [Eq. (59)]$$

$$= -\frac{\varepsilon}{G} \iint (\phi - \psi) \nabla^2 u_g dx \, dy \quad [Eq. (62)]$$

$$= \frac{\varepsilon}{\mu} \iint (\phi - \psi) dx \, dy \quad [Eq. (57)]$$

$$= \frac{1}{E} \iint u_e dx \, dy \quad [Eq. (58)]$$

$$= L_{FO}.$$

In the key step above, we perform two integrations by parts (Green's second identity)

$$\iint (\nabla^2 f_1) f_2 dx \, dy = \oint \hat{n} \cdot (f_2 \nabla f_1 - f_1 \nabla f_2) + \iint f_1(\nabla^2 f_2) dx \, dy, \tag{62}$$

where the line integral vanishes since $f_1 = \phi - \psi = 0$ and $f_2 = u_g = 0$ on the surface.

VIII. CONCLUSION

This paper provides an overview of exact solutions and physical analogies for unidirectional flow. Through a variety of examples, we have shown how to construct approximate geometries that admit simple exact solutions by manipulating the harmonic homogeneous solution to Poisson's equation. We have identified 17 physical analogies for unidirectional flow in geological flows, electrokinetics,

MARTIN Z. BAZANT

electrochemistry, and stochastic processes. In these fields, the classical mathematics of unidirectional flow may find some new applications.

Here we have focused on exact solutions for the flow profile, but applications often require only its area integral, the hydraulic conductance, or analogous quantities. There is a vast body of mathematical results from the theory of elasticity that could be exploited, not only from complex analysis but also from geometry, based on so-called isoperimetric inequalities [23,99]. It is beyond the scope of this paper to apply these ideas to Poiseuille flow and its many analogies, so this task will be left for future work. For now, we close with an isoperimetric inequality proposed by Acrivos: "A circular pipe has the least hydraulic resistance for a given cross-sectional perimeter." This theorem has apparently not been stated in the literature, although its proof follows from the general theory [23]. In his seminal paper, de Saint-Venant [12] made a similar conjecture, that a circular beam has the greatest torsional rigidity for a given cross-sectional area. Almost a century passed before a geometrical proof was provided by Pólya [100], who laid the groundwork to understand the shape dependence of solutions to Poisson's equation.

ACKNOWLEDGMENTS

This work was partially supported by the Global Climate and Energy Project at Stanford University and by the US Department of Energy, Basic Energy Sciences through the SUNCAT Center for Interface Science and Catalysis.

- [1] C. Y. Wang, Exact solutions of the steady-state Navier-Stokes equations, Annu. Rev. Fluid Mech. 23, 159 (1991).
- [2] C. Y. Wang, Exact solutions of the unsteady Navier-Stokes equations, Appl. Mech. Rev. 42, S269 (1989).
- [3] M. Z. Bazant and H. K. Moffatt, Exact solutions of the Navier-Stokes equations having steady vortex structures, J. Fluid Mech. 541, 55 (2005).
- [4] S. P. Sutera and R. Skalak, The history of Poiseuille's law, Annu. Rev. Fluid Mech. 25, 1 (1993).
- [5] J. L. M. Poiseuille, Sur le mouvement des liquides de nature differente dans les tubes de tres petits diametres, Ann. Chim. Phys. 21, 76 (1847).
- [6] G. G. Stokes, On the theories of the internal friction of fluids in motion, and of the equilibrium and motion of elastic solids, Trans. Cambridge Philos. Soc. 8, 287 (1845) [reprint: G. G. Stokes, *Mathematical and Physical Papers* (Johnson Reprint Corp., New York, 1966), Vol. 1, pp. 75–129].
- [7] J. G. Butcher, On viscous fluids in motion, Proc. London Math. Soc. 8, 103 (1876).
- [8] C. L. M. H. Navier, Mémoire sur les lois du mouvement des fluides, Mem. Acad. R. Sci. Inst. France 6, 389 (1823).
- [9] E. Hagenbach, Uber die bestimmung der z\u00e4higkeit einer fl\u00fcssigkeit durch den ausfluss aus r\u00f6hren, Poggendorf's Ann. Phys. Chem. 185, 385 (1860).
- [10] H. Jacobson, Beiträge zur haemodynamik, Arch. Anal. Physiol. 80, 80 (1860).
- [11] G. G. Stokes, On the effect of the internal friction of fluids on the motion of pendulums, Trans. Cambridge Philos. Soc. 9, 8 (1851).
- [12] A.-J.-C. Barré de Saint-Venant, Mémoire sur la torsion des prismes, avec des considérations sur leur flexion, Mém. Divers Savants 14, 233 (1855).
- [13] J. Boussinesq, Premier mémoire. des tiges, J. Math. Pures Appl. 16, 125 (1871).
- [14] O. Heaviside, II. On the self-induction of wires.—Part V, Philos. Mag. 23, 10 (1887).
- [15] F. Y. Hunt, J. F. Douglas, and J. Bernal, Probabilistic computation of Poiseuille flow velocity fields, J. Math. Phys. **36**, 2386 (1995).
- [16] L. Prandtl, Zur torsion yon prismatischen Staeben, Phys. Z. 4, 758 (1903).
- [17] R. K. Shah and A. L. London, Laminar Flow Forced Convection in Ducts (Academic, New York, 1978).
- [18] J. D. Jackson, Classical Electrodynamics, 3rd ed. (Wiley, New York, 1998).

EXACT SOLUTIONS AND PHYSICAL ANALOGIES FOR ...

- [19] N. I. Muskhelishvili, Some Basic Problems of the Mathematical Theory of Elasticity (Springer, Berlin, 2013).
- [20] I. S. Sokolnikoff, Mathematical Theory of Elasticity (McGraw-Hill, New York, 1956).
- [21] S. P. Timoshenko and J. N. Goodier, *Theory of Elasticity*, 3rd ed. (McGraw-Hill, New York, 1970).
- [22] R. M. Morris, The internal problems two-dimensional potential theory, Math. Ann. 116, 374 (1939).
- [23] G. Pólya and G. Szegö, *Isoperimetric Inequalities in Mathematical Physics*, Annals of Mathematical Studies No. 21 (Princeton University Press, Princeton, 1951).
- [24] L. N. Tao, On some laminar forced-convection problems, J. Heat Transfer 83, 466 (1961).
- [25] L. N. Tao, The second fundamental problem in heat transfer of laminar forced convection, J. Appl. Mech. **29**, 415 (1962).
- [26] M. Z. Bazant, Conformal mapping of some non-harmonic functions in transport theory, Proc. R. Soc. London A 460, 1433 (2004).
- [27] B. J. Kirby, Micro- and Nanoscale Fluid Mechanics: Transport in Microfluidic Devices (Cambridge University Press, Cambridge, 2010).
- [28] P. Tabeling, Introduction to Microfluidics (Oxford University Press, Oxford, 2010).
- [29] S. Torquato, *Random Heterogeneous Materials: Microstructure and Macroscopic Properties*, Interdisciplinary Applied Mathematics Vol. 16 (Springer, Berlin, 2002).
- [30] S. Redner, A Guide to First-Passage Processes (Cambridge University Press, Cambridge, 2001).
- [31] N. G. Van Kampen, Stochastic Processes in Physics and Chemistry (Elsevier, Amsterdam, 2007).
- [32] D. F. Calef and J. M. Deutch, Diffusion-controlled reactions, Annu. Rev. Phys. Chem. 34, 493 (1983).
- [33] D. A. Lauffenburger and J. J. Linderman, *Receptors: Models for Binding, Trafficking, and Signaling* (Oxford University Press, Oxford, 1996).
- [34] H. C. Berg, Random Walks in Biology (Princeton University Press, Princeton, 1993).
- [35] H. Pottmann, Y. Liu, J. Wallner, A. Bobenko, and W. Wang, Geometry of multi-layer freeform structures for architecture, ACM Trans. Graph. 26, 65 (2007).
- [36] T. Dunne, Formation and controls of channel networks, Prog. Phys. Geogr. 4, 211 (1980).
- [37] Y. Cohen, O. Devauchelle, H. Seybold, R. S. Yi, P. Szmczak, and D. H. Rothman, Path selection in the growth of rivers, Proc. Natl. Acad. Sci. USA 112, 14132 (2015).
- [38] R. J. Hunter, Foundations of Colloid Science (Oxford University Press, Oxford, 2001).
- [39] H. Bruus, *Theoretical Microfluidics* (Oxford University Press, Oxford, 2008).
- [40] N. A. Mortensen, F. Okkels, and H. Bruus, Reexamination of Hagen-Poiseuille flow: Shape dependence of the hydraulic resistance in microchannels, Phys. Rev. E 71, 057301 (2005).
- [41] S. M. Marco and L. S. Han, A note on limiting laminar Nusselt number in ducts with constant temperature gradient by analogy to thin-plate theory, Trans. ASME 77, 625 (1955).
- [42] A. A. Griffith and G. I. Taylor, The use of soap films in solving torsion problems, Proc. Inst. Mech. Eng. 93, 755 (1917) [reproduced in *The Scientific Papers of G. I. Taylor*, edited by G. K. Batchelor (Cambridge University, Cambridge, 1958), Vol. 1, p. 1].
- [43] N. S. Waner and W. W. Soroka, Stress concentrations for structural angles in torsion by the conducting sheet analogy, Proc. Soc. Expt. Stress Anal. XI, 19 (1953).
- [44] R. M. Deeley and P. H. Parr, On the viscosity of glacier ice, Philos. Mag. 26, 85 (1913).
- [45] A. G. Greenhill, Encyclopedia Britannica, 11th ed. (Encyclopedia Britannica, New York, 1910), p. 115.
- [46] L. E. Fraenkel, On corner eddies in plane inviscid shear flow, J. Fluid Mech. 11, 400 (1961).
- [47] H. K. Moffatt and B. R. Duffy, Local similarity solutions and their limitations, J. Fluid Mech. 96, 299 (1980).
- [48] W. M. Collins and S. C. R. Dennis, Viscous eddies near a 90° and a 45° corner in flow through a curved tube of triangular cross section, J. Fluid Mech. 76, 417 (1976).
- [49] H. E. Huppert, in *Perspectives in Fluid Dynamics: A Collective Introduction to Current Research*, edited by H. K. Moffatt, G. K. Batchelor, and M. G. Worster (Cambridge University Press, Cambridge, 2000), p. 447.
- [50] J. Dupuit, Études Théoriques et Pratiques sur le Mouvement des Eaux dans les Canaux Découverts et à Travers les Terrains Perméables, 2nd ed. (Dunod, Paris, 1863).

MARTIN Z. BAZANT

- [51] A.-J.-C. Barré de Saint-Venant, Mémoire sur la flexion des prismes, sur les glissements transversaux et longitudinaux qui l'accompagnent lors- quelle ne sopére pas uniformément ou en arc de cercle, et sur la forme courbe affectée alors par leurs sections transversales primitivement planes, J. Math. Pure. Appl. Liouville 1, 89 (1856).
- [52] G. K. Batchelor, An Introduction to Fluid Dynamics (Cambridge University Press, Cambridge, 2000).
- [53] C. Isenberg, The Science of Soap Films and Soap Bubbles (Dover, New York, 1992).
- [54] E. J. Lobaton and T. R. Salamon, Computation of constant mean curvature surfaces: Application to the gas-liquid interface of a pressurized fluid on a superhydrophobic surface, J. Colloid Interface Sci. 314, 184 (2007).
- [55] V. P. Tyagi, A general noncircular duct convective heat transfer problem for liquids and gases, Int. J. Heat Mass Transfer 9, 1321 (1966).
- [56] V. P. Tyagi, A forced convective heat transfer including dissipation function and compression work for a class of noncircular ducts, Int. J. Heat Mass Transfer 15, 164 (1972).
- [57] K. C. Cheng, Analog solution of laminar heat transfer in noncircular ducts by moiré method and point-matching, J. Heat Transfer **88**, 175 (1966).
- [58] P. V. N. Rao and U. A. Sastry, Heat transfer problems of forced convection in non-circular ducts, Indian J. Pure Appl. Math. 11, 336 (1980).
- [59] W. M. Deen, Analysis of Transport Phenonena (Oxford University Press, Oxford, 1998).
- [60] H. P. G. Drewry and N. A. Seaton, Continuum random walk simulations of diffusion and reaction in catalyst particles, AIChE J. 41, 880 (1995).
- [61] J. C. Hull, Options, Futures, and other Derivative Securities, 9th ed. (Prentice-Hall, Englewood Cliffs, 2014).
- [62] P.-G. de Gennes, Scaling Concepts in Polymer Physics (Cornell University Press, Ithaca, 1979).
- [63] M. V. Smoluchowski, Drei vortrage uber diffusion, brownsche bewegung und koagulation von kolloidteilchen, Z. Phys. 17, 557 (1916).
- [64] L. Dagdug, A. M. Berezhkovskii, and A. T. Skvortsov, Trapping of diffusing particles by striped cylindrical surfaces. Boundary homogenization approach, J. Chem. Phys. **142**, 234902 (2015).
- [65] R. A. Reck and S. Prager, Diffusion controlled quenching at higher quencher concentrations, J. Chem. Phys. 42, 3027 (1965).
- [66] J. Rubinstein and S. Torquato, Diffusion-controlled reactions: Mathematical formulation, variational principle, and rigorous bounds, J. Chem. Phys. 88, 6372 (1988).
- [67] J. Rubinstein and S. Torquato, Flow in random porous media: Mathematical formulation, variational principles, and rigorous bounds, J. Fluid Mech. 206, 25 (1989).
- [68] S. Torquato, Diffusion and reaction among traps: Some theoretical and simulation results, J. Stat. Phys. 65, 1173 (1991).
- [69] S. Torquato, Relationship Between Permeability and Diffusion-Controlled Trapping Constant of Porous Media, Phys. Rev. Lett. 64, 2644 (1990).
- [70] S. Torquato and I. C. Kim, Efficient simulation technique to compute effective properties of heterogeneous media, Appl. Phys. Lett. **55**, 1847 (1989).
- [71] I. C. Kim and S. Torquato, Determination of the effective conductivity of heterogeneous media by Brownian motion simulation, J. Appl. Phys. 68, 3892 (1990).
- [72] I. C. Kim and S. Torquato, Effective conductivity of suspensions of hard spheres by Brownian motion simulation, J. Appl. Phys. 69, 2280 (1991).
- [73] P. M. Biesheuvel, Y. Fu, and M. Z. Bazant, Diffuse charge and faradaic reactions in porous electrodes, Phys. Rev. E 83, 061507 (2011).
- [74] P. M. Biesheuvel, Y. Fu, and M. Z. Bazant, Electrochemistry and capacitive charging of porous electrodes in asymmetric multicomponent electrolytes, Russ. J. Electrochem. 48, 580 (2012).
- [75] J. Lyklema, Fundamentals of Interface and Colloid Science. Volume II: Solid-Liquid Interfaces (Academic, San Diego, 1995).
- [76] B. Duplantier, Can One Hear the Thermodynamics of a (Rough) Colloid? Phys. Rev. Lett. 66, 1555 (1991).
- [77] T. Needham, Visual Complex Analysis (Clarendon, Oxford, 1997).

EXACT SOLUTIONS AND PHYSICAL ANALOGIES FOR ...

- [78] T. Needham, The geometry of harmonic functions, Math. Mag. 67, 92 (1994).
- [79] L. D. Landau and E. M. Lifshitz, *Fluid Mechanics*, 2nd ed., Course of Theoretical Physics Vol. 6 (Butterworth-Heinemann, Oxford, 1987).
- [80] E. M. Sparrow, Laminar flow in isosceles triangle ducts, AIChE J. 8, 599 (1962).
- [81] L. A. Segel, Application of conformal mapping to viscous flow between moving circular cylinders, Q. Appl. Math. 18, 335 (1961).
- [82] L. A. Segel, Application of conformal mapping to boundary perturbation problems for the membrane equation, Arch. Ration. Mech. Anal. 8, 228 (1961).
- [83] C. Y. Wang, Torsion of a compound bar bounded by cylindrical polar coordinates, Q. J. Mech. Appl. Math. 48, 389 (1995).
- [84] N. A. V. Piercy, M. S. Hooper, and H. F. Winny, LIII. Viscous flow through pipes with cores, Philos. Mag. 15, 647 (1933).
- [85] T. Gubiec and P. Szymczak, Fingered growth in a channel geometry: A Loewner equation approach, Phys. Rev. E 77, 041602 (2008).
- [86] M. Z. Bazant, J. Choi, and B. Davidovitch, Dynamics of Conformal Maps for a Class of Non-Laplacian Growth Phenomena, Phys. Rev. Lett. **91**, 045503 (2003).
- [87] B. Davidovitch, J. Choi, and M. Z. Bazant, The Average Shape of Transport-Limited Aggregates, Phys. Rev. Lett. **95**, 075504 (2005).
- [88] A. R. Kacimov and I. R. Kayumov, Viscous flows through straight pore channels, J. Porous Media 5, 199 (2002).
- [89] L. Onsager, Reciprocal relations in irreversible processes. I., Phys. Rev. 37, 405 (1931).
- [90] L. Onsager, Reciprocal relations in irreversible processes. II., Phys. Rev. 38, 2265 (1931).
- [91] S. R. De Groot and P. Mazur, Non-equilibrium Thermodynamics (Interscience, New York, 1962).
- [92] D. Long and A. Ajdari, Symmetry Properties of the Electrophoretic Motion of Patterned Colloidal Particles, Phys. Rev. Lett. 81, 1529 (1998).
- [93] A. Ajdari, Transverse electrokinetic and microfluidic effects in micropatterned channels: Lubrication analysis for slab geometries, Phys. Rev. E 65, 016301 (2001).
- [94] S. Bahga, O. I. Vinogradova, and M. Z. Bazant, Anisotropic electro-osmotic flow over superhydrophobic surfaces, J. Fluid. Mech. 644, 245 (2010).
- [95] R. J. Gross and J. F. Osterle, Membrane transport characteristics of ultrafine capillaries, J. Chem. Phys. 49, 228 (1968).
- [96] P. B. Peters, R. van Roij, M. Z. Bazant, and P. M. Biesheuvel, Analysis of electrolyte transport through charged nanopores, Phys. Rev. E 93, 053108 (2016).
- [97] J. R. Looker and S. L. Carnie, Homogenization of the ionic transport equations in periodic porous media, Transport Porous Media 65, 107 (2006).
- [98] M. Schmuck and M. Z. Bazant, Homogenization of the Poisson-Nernst-Planck equations for ion transport in charged porous media, SIAM J. Appl. Math. **75**, 1369 (2015).
- [99] L. E. Payne, Isoperimetric inequalities and their applications, SIAM Rev. 9, 453 (1967).
- [100] G. Pólya, Torsional rigidity, principal frequency, electrostatic capacity and symmetrization, Q. Appl. Math. 6, 267 (1948).