Provided for non-commercial research and education use. Not for reproduction, distribution or commercial use.



This article appeared in a journal published by Elsevier. The attached copy is furnished to the author for internal non-commercial research and education use, including for instruction at the authors institution and sharing with colleagues.

Other uses, including reproduction and distribution, or selling or licensing copies, or posting to personal, institutional or third party websites are prohibited.

In most cases authors are permitted to post their version of the article (e.g. in Word or Tex form) to their personal website or institutional repository. Authors requiring further information regarding Elsevier's archiving and manuscript policies are encouraged to visit:

http://www.elsevier.com/copyright

Author's personal copy

Advances in Colloid and Interface Science 152 (2009) 48-88



Contents lists available at ScienceDirect

Advances in Colloid and Interface Science

journal homepage: www.elsevier.com/locate/cis



Towards an understanding of induced-charge electrokinetics at large applied voltages in concentrated solutions

Martin Z. Bazant a,b,d,*, Mustafa Sabri Kilic b, Brian D. Storey c, Armand Ajdari d

- ^a Department of Chemical Engineering, Massachusetts Institute of Technology, Cambridge, MA 02139, United States
- ^b Department of Mathematics, Massachusetts Institute of Technology, Cambridge, MA 02139, United States
- ^c Franklin W. Olin College of Engineering, Needham, MA 02492, United States
- ^d CNRS UMR Gulliver 7083, ESPCI, 10 rue Vauquelin, 75005 Paris, France

ARTICLE INFO

Available online 8 October 2009

Keywords:
Nonlinear electrokinetics
Microfluidics
Induced-charge electro-osmosis
Electrophoresis
AC electro-osmosis
Concentrated solution
Modified Poisson-Boltzmann theory
Steric effects
Hard-sphere liquid
Lattice-gas
Viscoelectric effect
Solvation
Ionic liquids
Non-equilibrium thermodynamics

ABSTRACT

The venerable theory of electrokinetic phenomena rests on the hypothesis of a dilute solution of point-like ions in quasi-equilibrium with a weakly charged surface, whose potential relative to the bulk is of order the thermal voltage ($kT/e \approx 25$ mV at room temperature). In nonlinear electrokinetic phenomena, such as AC or induced-charge electro-osmosis (ACEO, ICEO) and induced-charge electrophoresis (ICEP), several $V \approx 100 \, kT/e$ are applied to polarizable surfaces in microscopic geometries, and the resulting electric fields and induced surface charges are large enough to violate the assumptions of the classical theory. In this article, we review the experimental and theoretical literatures, highlight discrepancies between theory and experiment, introduce possible modifications of the theory, and analyze their consequences. We argue that, in response to a large applied voltage, the "compact layer" and "shear plane" effectively advance into the liquid, due to the crowding of counterions. Using simple continuum models, we predict two general trends at large voltages: (i) ionic crowding against a blocking surface expands the diffuse double layer and thus decreases its differential capacitance, and (ii) a charge-induced viscosity increase near the surface reduces the electro-osmotic mobility; each trend is enhanced by dielectric saturation. The first effect is able to predict high-frequency flow reversal in ACEO pumps, while the second may explain the decay of ICEO flow with increasing salt concentration. Through several colloidal examples, such as ICEP of an uncharged metal sphere in an asymmetric electrolyte, we show that nonlinear electrokinetic phenomena are generally ion-specific. Similar theoretical issues arise in nanofluidics (due to confinement) and ionic liquids (due to the lack of solvent), so the paper concludes with a general framework of modified electrokinetic equations for finitesized ions.

© 2009 Elsevier B.V. All rights reserved.

Contents

1.	Introd	ction	19
	1.1.	Nonlinear "induced-charge" electrokinetic phenomena	19
	1.2.	Scope and context of the article	50
2.	Backg	und: theory versus experiment	51
	2.1.	The standard model	51
		2.1.1. Electrochemical relaxation	51
		2.1.2. Viscous flow	51
	2.2.	Open questions	52
		2.2.1. The "correction factor"	52
		2.2.2. Electrolyte dependence	53
		2.2.3. Flow reversal	54
	2.3.	Nonlinear dynamics in a dilute solution	55
3.	Crow	ng effects in a concentrated solution	56
	3.1.	Mean-field local-density approximations	56
		3.1.1 Modified Poisson–Boltzmann theories	56

0001-8686/\$ – see front matter © 2009 Elsevier B.V. All rights reserved. doi:10.1016/j.cis.2009.10.001

^{*} Corresponding author. Department of Chemical Engineering, Massachusetts Institute of Technology, Cambridge, MA 02139, United States. E-mail address: bazant@mit.edu (M.Z. Bazant).

			M.Z. Bazant et al. / Advances in Collola and Interface Science 152 (2009) 48-88	45
		3.1.2.	The Bikerman-Freise formula	57
		3.1.3.	Hard-sphere liquid models	59
		3.1.4.	Interpretation of the effective ion size	
		3.1.5.	Comparison with experiments on blocking surfaces without ion adsorption	61
		3.1.6.	Dielectric response in a concentrated solution	
	3.2.	Implica	tions for nonlinear electrokinetics	
		3.2.1.	High-frequency flow reversal of AC electro-osmosis	64
		3.2.2.	Field-dependent electrophoretic mobility	66
4.	Visco	electric e	ffect in a concentrated solution	
	4.1.	Mean-f	neld local-density theories	68
		4.1.1.	Modified Helmholtz-Smoluchowski slip formulae	68
		4.1.2.	The viscoelectric effect	69
		4.1.3.	Charge-induced thickening	70
	4.2.	Implica	tions for nonlinear electrokinetics	
		4.2.1.	Electro-osmotic slip at large voltages in concentrated solutions	71
		4.2.2.	Ion-specific electrophoretic mobility	
		4.2.3.	Concentration dependence of AC electro-osmosis	75
5.	Math	ematical	modeling of electrokinetics in a concentrated solution	75
	5.1.		ale physics	
		5.1.1.	Electrostatic correlations	76
		5.1.2.	Specific ion–ion interactions	76
		5.1.3.	Ion-surface correlations	76
		5.1.4.	Surface heterogeneity	77
		5.1.5.	Specific adsorption of ions	77
		5.1.6.	Normal current and Faradaic reactions	77
	5.2.	Modifie	ed electrokinetic equations	78
		5.2.1.	Continuum modeling approaches	78
		5.2.2.	Electrochemical transport	78
		5.2.3.	Electrostatics	79
		5.2.4.	Electrochemical hydrodynamics	79
	5.3.	Modifie	ed boundary conditions	80

Conclusion

1. Introduction

5.3.1.

5.3.2.

5.3.3.

Acknowledgements .

1.1. Nonlinear "induced-charge" electrokinetic phenomena

Due to favorable scaling with miniaturization, electrokinetic phenomena are finding many new applications in microfluidics [1-3], but often in new situations that raise fundamental theoretical questions. The classical theory of electrokinetics, dating back to Helmholtz and Smoluchowski a century ago [4], was developed for the effective linear hydrodynamic slip driven by an electric field past a surface in chemical equilibrium with the solution, whose double-layer voltage is of order the thermal voltage, kT/e = 25 mV, and approximately constant [5–10]. The discovery of AC electro-osmotic flow (ACEO) over micro-electrodes [11–13] has shifted attention to a new nonlinear regime [14], where the induced double-layer voltage is typically several V \approx 100 kT/e, oscillating at frequencies up to 100 kHz, and nonuniform at the micron scale. Related phenomena of induced-charge electro-osmosis (ICEO) [15–17] also occur around polarizable particles [18,19] and microstructures [20,21] (in AC or DC fields), as well as driven biological membranes [22]. Due to broken symmetries in ICEO flow, asymmetric colloidal particles undergo nonlinear, induced-charge electrophoresis (ICEP) [15,23-25]. Some of these fundamental nonlinear electrokinetic phenomena are illustrated in Fig. 1.

A "standard model" (outlined below) has emerged to describe a wide variety of induced-charge electrokinetic phenomena, but some crucial aspects remain unexplained. In their pioneering work 25 years ago in the USSR, which went unnoticed in the West until recently [15,16], V. A. Murtsovkin, A. S. Dukhin and collaborators first predicted

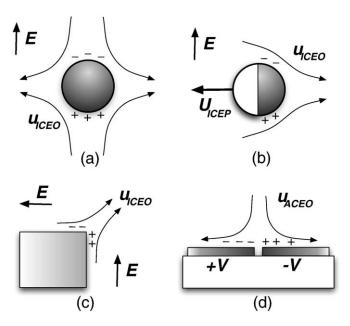


Fig. 1. Examples of nonlinear electrokinetic phenomena, driven by induced charge (+, -)in the diffuse part of the electrochemical double layer at polarizable, blocking surfaces, subject to an applied electric field E or voltage V. (a) Induced-charge electro-osmosis (ICEO) around a metal post [15,16,18,20], (b) induced-charge electrophoresis (ICEP) of a metal/insulator Janus particle [23,25], (c) a nonlinear electrokinetic jet of ICEO flow at a sharp corner in a dielectric microchannel [26,27], and (d) AC electro-osmosis (ACEO) over a pair of microelectrodes [11,12].

quadrupolar flow (which we call "ICEO") around a polarizable sphere in a uniform electric field [28] and observed the phenomenon using mercury drops [29] and metal particles [30], although the flow was sometimes in the opposite direction to the theory, as discussed below. (See Ref. [18] for a review.) More recently, in microfluidics, Ramos et al. observed and modeled ACEO flows over a pair of microelectrodes, and the theory over-predicted the observed velocity by an order of magnitude [11,31-33]. Around the same time, Ajdari used a similar model to predict ACEO pumping by asymmetric electrode arrays [12], which was demonstrated using planar electrodes of unequal widths and gaps [34-39], but the model cannot predict experimentally observed flow reversal at high frequency and loss of flow at high salt concentration [38,40,41], even if extended to large voltages [42,43]. The same model has also been used to predict faster threedimensional ACEO pump geometries [44], prior to experimental verification [40,45–48], but again the data depart from the theory at large voltages. Discrepancies between theory and experiments, including flow reversal, also arise in traveling-wave electro-osmosis (TWEO) for electrode arrays applying a wave-like four-phase voltage pulse [49-52]. Recent observations of ICEO flow around metal microstructures [20,21], ICEP rotation of metal rods [53], ICEP translation of metallo-dielectric particles [25] have likewise confirmed qualitative theoretical predictions [15,16,23,54,55], while exhibiting the same poorly understood decay of the velocity at high salt concentration. We conclude that there are fundamental gaps in our understanding of induced-charge electrokinetic phenomena.

In this article, we review recent experimental and theoretical work in this growing area of nonlinear electrokinetics, as well as some possibly relevant literatures from other fields, and we consider a number of possible modifications of classical electrokinetic theory. Some of these ideas are new, while others were proposed long ago by O. Stern, J. J. Bikerman, J. Lyklema, and others, and effectively forgotten. We build the case that at least some failures of the standard model can be attributed to the breakdown of the dilute solution approximation at large induced voltages. Using simple models, we predict two general effects associated with counterion crowding — decay of the double-layer capacitance and reduction of the electroosmotic mobility — which begin to explain the experimental data. Our models, although incomplete, also imply generic new ion-specific nonlinear electrokinetic phenomena at large voltages related to atomic-level details of polarizable solid/electrolyte interfaces.

1.2. Scope and context of the article

We first presented these ideas in a paper at the ELKIN International Electrokinetics Symposium in Nancy, France in June 2006 [56] and in a letter, which was archived online in March 2007 [57] and recently published [58]. The present article is a review article with original material, built around the letter, where its basic arguments are further developed as follows:

- 1. We begin with a critical review of recent studies of induce-charge electrokinetic phenomena in Section 2. By compiling results from the literature and performing our own simulations of other experiments, we systematically compare theory and experiment across a wide range of nonlinear electrokinetic phenomena. To motivate modified electrokinetic models, we also review various concentrated-solution theories from electrochemistry and electrokinetics in Sections 3 and 4.
- 2. In our original letter, the theoretical predictions of steric effects of finite ion sizes in electrokinetics were based on what we call "Bikerman's model" below [59,60], a simple lattice-gas approach that allows analytical results. Here, we develop a general, meanfield local-density theory of volume constraints and illustrate it with hard-sphere liquid models [61,62]. In addition to the charge-induced thickening effect from the original letter, we also consider

- the field-induced viscoelectric effect in the solvent proposed by Lyklema and Overbeek [63,64], in conjunction with our models for steric effects. We also consider dielectric relaxation of the solution in large electric fields, which tends to enhance these effects.
- 3. We provide additional examples of new electrokinetic phenomena predicted by our models at large voltages. In the letter [57], we predicted high-frequency flow reversal in ACEO (Fig. 10 below) and decay of ICEO flow at high concentration (Fig. 17). Here, we also predict two mechanisms for ion-specific, field-dependent mobility of polarizable colloids at large voltages. The first has to do with crowding effects on the redistribution of double-layer charge due to nonlinear capacitance, as noted by A. S. Dukhin [65,66] (Fig. 12). The second results from a novel ion-specific viscosity increase at high charge density (Fig. 20).
- 4. We present a general theoretical framework of modified electrokinetic equations and boundary conditions for concentrated solutions and/or large voltages in Section 5, which could find many other applications in nonlinear electrochemical relaxation or electrokinetics.

In spite of these major changes, the goal of the paper remains the same: to provide an overview of various physical aspects of electrokinetic phenomena, not captured by classical theories, which become important at large induced voltages. Here, we focus on general concepts, mathematical models, and simple analytical predictions. Detailed studies of some particular phenomena will appear elsewhere, e.g. Ref. [67] on high-frequency flow reversal in AC electro-osmosis.

There have been a few other attempts to go beyond dilute-solution theory in electrokinetics, but in the rather different context of linear "fixed-charge" flows in nanochannels at low surface potentials. The first electrokinetic theories of this type may be those of Cervera et al. [68,69], who used Bikerman's modified Poisson–Boltzmann (MPB) theory to account for the crowding of finite-sized ions during transport by conduction and electro-osmosis through a membrane nanopore. Independently, J. J. Horno et al. [70-73] also used Bikerman's model (albeit, attributed to others [74–76] — see below) to analyze linear electrophoresis of colloids in a concentrated electrolyte. Recently, Liu et al. [77] numerically implemented a more complicated MPB theory [78-80] to predict effects of finite ion sizes, electrostatic correlations, and dielectric image forces on electroosmotic flow and streaming potential in a nanochannel. In these studies of linear electrokinetic phenomena, effects beyond the dilutesolution approximation can arise due to nano-confinement, but, as we first noted in Ref. [60], much stronger and possibly different crowding effects also arise due to large induced voltages, regardless of confinement or bulk salt concentration. Our goal here is to make a crude first attempt to understand the implications of ion crowding for nonlinear electrokinetic phenomena, using simple mean-field approximations that permit analytical solutions in the thin doublelayer limit.

Similar models for double-layer charging dynamics are also starting to be developed for ionic liquids and molten salts [81–84], since describing ion crowding is paramount in the absence of a solvent. Kornyshev recently suggested using what we call the "Bikerman-Freise" (BF) mean-field theory below to describe the differential capacitance of the double layer, with the bulk volume fraction of ions appearing as a fitting parameter to allow for a slightly different density of ions [81]. (An equivalent lattice-gas model was also developed long ago for the double layer in an ionic crystal by Grimley and Mott [85–87], and a complete history of related models is given below in Section 3.1.2.) The BF capacitance formula, extended to allow for a thin dielectric Stern layer, has managed to fit recent experiments and simulations of simple ionic liquids rather well, especially at large voltages [82,83,88]. However, we are not aware of any work addressing electrokinetic phenomena in ionic liquids, so

perhaps the mean-field electro-hydrodynamic models developed here for concentrated electrolytes at large voltages might provide a useful starting point, in the limit of nearly close packing of ions.

As a by-product of this work, our attempts to model nanoscale phenomena in nonlinear electrokinetics may also have broader applicability in nanofluidics [89,90]. Dilute-solution theory remains the state-of-the-art in mathematical modeling, and the main focus of the field so far has been on effects of geometrical confinement, especially with overlapping double layers. The classical Poisson-Nernst-Planck and Navier-Stokes equations provide a useful first approximation to understand nanochannel transport phenomena, such as charge selectivity [91-94], mechanical-to-electrical power conversion efficiency [95–100], current-voltage characteristics [101], and nonlinear ion-profile dynamics [102,103], but in some cases it may be essential to introduce new physics into the governing equations and boundary conditions to account for crowding effects and strong surface interactions. Molecular dynamics simulations of nanochannel electrokinetics provide crucial insights and can be used to test and guide the development of modified continuum models [104–109].

We stress that there are other important, developing areas of nonlinear electrokinetics, which are related, but outside the scope of this article. For example, we do not discuss the nonlinear electrophoresis of fixed-charge particles [66,110,111], which can result from surface conduction [112–115] (Du>0) and advection–diffusion [110] (Pe>0), although we will analyze a different mechanism for field-dependent electrophoretic mobility for polarizable particles [65]. We also neglect nonlinear electrokinetic phenomena associated with strong salt concentration gradients, such as second-kind "superfast" electrophoresis [116– 121], electro-osmotic fluid instability [101,122–126], and concentrationpolarization shocks [102,103], which can now be directly observed in microfluidic systems [101,103,125,126] and porous bead packings [127,128]. These effects result from "super-limiting" normal current into a polarized surface, membrane, or nanochannel, which depletes the local salt concentration significantly and forces the diffuse charge out of equilibrium. In such cases, dilute-solution theory is likely to remain valid up to large applied voltages in the regions of low ionic strength away from the surface, where the flow is mostly generated. In contrast, our focus here is on metal structures and electrodes that do not sustain normal current, e.g. due to AC forcing and insufficient voltage to trigger Faradaic reactions. As a result, the applied voltage leads mostly to capacitive charging of the diffuse layer, and thus potentially to the crowding of counterions attracted to the surface.

The article is organized as follows. In Section 2, we review the standard low-voltage model for induced-charge electrokinetic phenomena and its failure to explain certain key experimental trends. We then review various attempts to go beyond the dilute-solution theory in electrochemistry and electrokinetics and analyze the effects of two types of new physics in nonlinear electrokinetic phenomena at large voltages: In Section 3,we build on our recent work on diffuse-charge dynamics at large applied voltages [60,129,130] to argue that the crowding of counterions plays a major role in induced-charge electrokinetic phenomena by reducing the double-layer capacitance in ways that are ion-specific and concentration-dependent; In Section 4, we postulate that the local viscosity of the solution grows with increasing charge density, which in turn decreases the electro-osmotic mobility at high voltage and/or concentration and introduces another source of ion specificity. Finally, in Section 5, we present a theoretical framework of modified electrokinetic equations, which underlies the results in Sections 3 and 4 and can be applied to general situations.

2. Background: theory versus experiment

2.1. The standard model

We begin by summarizing the "standard model" of induced-charge/ AC electrokinetics, used in most theoretical studies, and bringing out some crucial experimental trends it fails to capture. The general starting point for the standard model is the coupling of the Poisson–Nernst–Planck (PNP) equations of ion transport to the Navier Stokes equations of viscous fluid flow. ICEO flows are rather complex, so many simplifications from this starting point have been made to arrive at an operational model [11,12,16,18,23]. For thin double layers (DL) compared to the geometrical length scales, the standard model is based on the assumption of "linear" or "weakly nonlinear" charging dynamics [129], which further requires that the applied voltage is small enough not to significantly perturb the bulk salt concentration, whether by double-layer salt adsorption or Faradaic reaction currents. In this regime, the problem is greatly simplified, and the electrokinetic problem decouples into one of electrochemical relaxation and another of viscous flow:

2.1.1. Electrochemical relaxation

The first step is to solve Laplace's equation for the electrostatic potential across the bulk resistance,

$$\nabla \cdot \mathbf{J} = \nabla \cdot (\sigma \mathbf{E}) = -\sigma \nabla^2 \phi = 0 \tag{1}$$

assuming Ohm's Law with a constant conductivity σ . A capacitance-like boundary condition for charging of the double layer at a blocking surface (which cannot pass normal current) then closes the "RC circuit" [129],

$$C_{\rm D} \frac{d\Psi_{\rm D}}{dt} = \sigma E_{\rm n},\tag{2}$$

where the local diffuse-layer voltage drop $\Psi_{\rm D}(\phi)$ (surface minus bulk) responds to the normal electric field $E_{\rm n} = -\hat{n} \cdot \nabla \phi$. In the standard model, the bulk conductivity σ and diffuse-layer capacitance $C_{\rm D}$ are usually taken to be constants, although these assumptions can be relaxed [42,43,131]. The diffuse layer capacitance is calculated from the PNP equations by applying the justifiable assumption that the thin double layers are in thermal equilibrium; see Section 3.1. A compact Stern layer or dielectric surface coating of constant capacitance $C_{\rm S}$ is often included [12,42,129], so that only part of the total double-layer voltage $\Delta \phi$ is dropped across the diffuse layer "capacitor",

$$\Psi_{\rm D} = \frac{\Delta \phi}{1+\delta} = \frac{C_{\rm S} \Delta \phi}{C_{\rm S} + C_{\rm D}},\tag{3}$$

where $\delta = C_{\rm D}/C_{\rm S}$ is the diffuse-layer to compact-layer capacitance ratio.

2.1.2. Viscous flow

The second step is to solve for a (possibly unsteady) Stokes flow,

$$\rho_{m} \frac{\partial \mathbf{u}}{\partial t} = -\nabla p + \eta_{b} \nabla^{2} \mathbf{u}, \nabla \cdot \mathbf{u} = 0, \tag{4}$$

with the Helmholtz–Smoluchowski (HS) boundary condition for effective fluid slip outside the double layer,

$$\mathbf{u}_{\rm s} = -b\mathbf{E}_{\rm t} = -\frac{\varepsilon_{\rm b}\Psi_{\rm D}}{\eta_{\rm b}}\mathbf{E}_{\rm t} \tag{5}$$

where $\mathbf{E}_{\rm t}$ is the tangential field, $b = \varepsilon_{\rm b} \zeta/\eta_{\rm b}$ is the electro-osmotic mobility, ζ is the zeta potential at the shear plane (= $\Psi_{\rm D}$ in the simplest models), and $\varepsilon_{\rm b}$, $\eta_{\rm b}$, and $\rho_{\rm m}$ are the permittivity, viscosity, and mass density of the *bulk* solvent. Osmotic pressure gradients, which would modify the slip formula [123,124], are neglected since the bulk salt concentration is assumed to be uniform.

Although this model can be rigorously justified only for very small voltages, $\Psi_{\rm D} \ll kT/e$, in a dilute solution [16,32,129], it manages to describe many features of ICEO flows at much larger voltages.

There has been extensive theoretical work using the standard model, and it provides the basis for most of our understanding of induced-charge electrokinetics. In recent years, it has been widely used to model nonlinear electrokinetic phenomena in microfluidic devices, such as ACEO flows around electrode pairs [11,31-33,132] and arrays [12,34,44-47,133,134], traveling-wave electro-osmotic flows (TWEO) [49,50,52], ICEO interactions between dielectric particles and electrodes [135-138], ICEO flow around metal structures [15,16,20,139-143] and dielectric corners [26,27] and particles [16,144,145], fixed-potential ICEO around electrodes with a DC bias [16,146], ICEP motion of polarizable asymmetric particles [15,16,23,24], collections of interacting particles [53,54,147–149], particles near walls [55,150], and particles in field gradients [23]. The standard model has had many successes in describing all of these phenomena, but it also has some fundamental shortcomings, when compared to the experimental data.

One possibility is that the underlying PNP/NS equations and boundary conditions are physically accurate, but the thin-DL approximation introduces large mathematical errors. A number of theoretical studies have allowed for arbitrary DL thickness in a dilute solution while solving the linearized equations of ion transport and fluid flow in the regime of low voltages. This modeling approach has been applied to ACEO [32] and TWEO [151] flows over electrode arrays and ICEP particle motion in uniform [152] or non-uniform [153] fields. For the model problem of ICEO flow around a thick metal stripe on a flat wall in a parallel electric field [129,146], Gregersen et al. [143] have recently compared full numerical solutions of the Poisson-Nernst-Planck (PNP) and Navier-Stokes (NS) equations with thin doublelayer approximations in both the linear regime (standard model) and the "weakly nonlinear" regime [129,131] (including tangential surface conduction, but not diffuse-layer salt adsorption, surface reactions, and bulk concentration polarization, discussed below). For their model problem, they concluded that for micron-scale electrodes, the (outer) boundary-layer approximations can over-estimate ICEO velocities by 10% for thin double layers, and by 100% for doublelayer thickness comparable to the electrode height. These errors could be reduced by constructing uniformly valid approximations forfinite double layer thickness [44,154] (adding double layer contributions and subtracting the overlap), but the main point for us is that mathematical errors in thin double layer approximations (compared to full PNP/NS numerical solutions) vanish in the thin double layer limit and are small (of order $\lambda_D/L \ll 1$) for typical experimental situations in microfluidics. In particular, we cannot attribute the systematic and large (sometimes order of magnitude) discrepancies between theory and experiment discussed below to the thin doublelayer approximation, especially if the asymptotic analysis is done carefully, going beyond the leading-order low-voltage approximation of the standard model. Instead, in this paper, we build the case that at least some of the discrepancies may be attributable to the breakdown of the underlying PBP/NS equations of dilute-solution theory (and its boundary conditions), close to a highly charged surface.

2.2. Open questions

2.2.1. The "correction factor"

Low-voltage, dilute-solution theories in nonlinear electrokinetics tend to over-predict fluid velocities, compared to experiments. A crude way to quantify this effect in the standard model is to multiply the HS slip velocity (5) on all surfaces by a fitting parameter Λ , the "correction factor" introduced by Green et al. [31,33]. This approach works best at low voltages and in very dilute solutions, but even in such a regime, we should stress that it is generally impossible to choose Λ to fit complete flow profiles or multiple experimental trends, e.g. velocity versus voltage and frequency, at the same time. Nevertheless, one can often make a meaningful fit of Λ to reproduce a key quantity, such as the maximum flow rate or particle velocity.

Such a quantitative test of the model has been attempted for a number of data sets [20,25,31,33,55,67,132,146], but there has been no attempt to synthesize the results from different types of experiments to seek general trends in the correction factor.

As a background for our study, we provide a critical evaluation of the standard model based on Λ values for a wide range of experimental situations. In Table 1, we have compiled all available results from the literature. We have also added many entries by fitting our own standard–model simulations to published data, for which no comparison has previously been done.

It is striking that Λ is never larger than unity and can be orders of magnitude smaller. We managed to find only one published measurement where the standard model correctly predicts the maximum of the observed flow (Λ =1), from a recent experiment on ACEO pumping of micromolar KCl by a planar, gold electrode array at relatively low voltage [41], but even in that data set the model fails to predict weak flow reversal at high frequency and salt concentration dependence (see below). Remarkably, there has not yet been a single ICEO experiment where the model has been able to predict, or even to fit, how the velocity depends on the basic operating conditions — voltage, AC frequency, and salt concentration — let alone the dependence on surface and bulk chemistries. The greatest discrepancies come from ACEO pumping by a disk-annulus electrode pair [132] (Λ =0.0025) and fixed-potential ICEO around a metal stripe [146] (Λ =0.005), both in millimolar KCl and at high induced voltages V_{max} .

In Table 1, we have also used Λ to convert the maximum nominal voltage $V_{\rm max}$ induced across the double layer in each experiment to a maximum zeta potential $\zeta_{\rm max} = \Lambda V_{\rm max}$. The range of $\zeta_{\rm max}$ is much smaller for Λ , but still quite significant. It is clear that $\zeta_{\rm max}$ rarely exceeds 10~kT/e, regardless of the applied voltage. For very dilute solutions, the largest value in the table, $\zeta_{\rm max} = 0.75~V = 30~kT/e$, comes from ACEO pumping of micromolar KCl [41], while the smallest values, $\zeta_{\rm max} < 0.5~kT/e$, come from ICEP of gold-latex Janus particles in millimolar NaCl.

The values of Λ and $\zeta_{\rm max}$ from all the different experimental situations in Table 1 are plotted versus c_0 and $V_{\rm max}$ in Fig. 2, and some general trends become evident. In Fig. 2(b), we see that $\zeta_{\rm max}$ decays strongly with increasing salt concentration and becomes negligible in most experiments above 10 mM. In Fig. 2(c), we see that $\zeta_{\rm max}$ exhibits sub-linear growth with $V_{\rm max}$ and appears to saturate below ten times the thermal voltage (10 kT/e = 0.25 V at room temperature), or much lower values at high salt concentration. Even with applied voltages up to 10 V in dilute solutions, the effective maximum zeta potential tends to stay well below 1 V. From the perspective of classical electrokinetic theory, this implies that most of the voltage applied to the double layer is dropped across the immobile, inner "compact layer", rather than the mobile outer "diffuse layer", where electro-osmotic flow is generated.

This effect can be qualitatively, but not quantitatively, understood using the standard model. Many authors have assumed a uniform, uncharged Stern layer (or dielectric thin film) of permittivity ε_S and thickness $h_S = \varepsilon_S/C_S$, acting as a capacitor in series with the diffuse layer. Via Eq. (3), this model implies

$$\Lambda = \frac{1}{1+\delta}, \text{ with } \delta = \frac{C_D}{C_S} = \frac{\varepsilon_b}{\varepsilon_S} \frac{h_S}{\lambda_D} = \frac{\lambda_S}{\lambda_D}, \tag{6}$$

where λ_D is the Debye–Hückel screening length (diffuse-layer thickness), which takes the form

$$\lambda_{\rm D} = \sqrt{\frac{\varepsilon_{\rm b}kT}{2(ze)^2c_0}} \tag{7}$$

for a z:z electrolyte, and λ_S is an effective width for the Stern layer, if it were a capacitor with the same dielectric constant as the bulk. Inclusion of the Stern layer only transfers the large, unexplained

Table 1Comparison of the standard low-voltage model of induced-charge electrokinetic phenomena with experimental data (column 1) for a wide range of situations (column 2), although limited to a small set of aqueous electrolytes (column 3) at low bulk salt concentrations c_0 (column 4).

Reference	Type of flow	Solution	c ₀	$V_{ m max}^{ m induced}$	Λ	ζ _{max}	$e\zeta_{\rm max}/kT$
Green et al. [31]	ACEO electrode pair	KCl	0.16 mM	1.0 V	0.13	0.13 V	5.2
			0.67 mM	1.0 V	0.055	0.055 V	2.2
			6.6 mM	2.5 V	0.015	0.038 V	1.52
Green et al. [33]	ACEO electrode pair	KCl	0.16 mM	0.5 V	0.25 [‡]	0.125 V	5
			0.67 mM	0.5 V	0.24^{\ddagger}	0.12 V	4.8
Studer et al. [38]	Planar ACEO array	KCl	0.1 mM	1.41 V	0.18	0.25 V	10
Ramos et al. [50]	TWEO electrode array	KCl	0.16 mM	0.5 V	0.05	0.025 V	1
				1.4 V	0.026	0.036 V	1.44
Bown et al. 2006 [132]	Disk electrode ACEO	KCl	0.43 mM	2.0 V	0.0025	0.005 V	0.2
Urbanski et al. [45]	3D ACEO array	KCl	3 μΜ	1.5 V	0.2	0.3 V	12
Bazant et al. [41]	Planar ACEO array	KCl	0.001 mM	0.75 V	1*	0.75 V	30
			0.003 mM		0.88*	0.66 V	26.4
			0.01 mM		0.65*	0.49 V	19.6
			0.03 mM		0.47*	0.35 V	14
			0.1 mM		0.41*	0.31 V	12.4
			0.3 mM		0.24*	0.18 V	6.4
			1 mM		0.10*	0.075 V	3
Storey et al. [67]	Planar ACEO array	KCl	0.03 mM	0.75 V	0.667	0.5 V	20
Levitan et al. [20]	Metal cylinder ICEO	KCl	1 mM	0.25 V	0.4^{\ddagger}	0.1 V	4
Soni et al. [146]	Fixed-potential ICEO	KCl	1 mM	9.0 V	0.005	0.045	1.8
Brown et al. [34]	ACEO array	NaNO ₃	0.1 mM	1.7 V	0.068*	0.115 V	4.6
				1.41 V	0.062*	0.087 V	3.5
				1.13 V	0.071*	0.08 V	3.2
				0.85 V	0.079 [*]	0.067 V	2.7
				0.57 V	0.076 [*]	0.043 V	1.7
				0.28 V	0.081*	0.023 V	0.92
Urbanski et al. [40]	ACEO array	Water	\approx μ M	1.5 V	0.25*	0.375 V	15
				1.0 V	0.5*	0.5 V	20
Gangwal et al. [25]	Janus particle ICEP	Water	$\approx \mu M$	0.085 V	0.14^{\dagger}	0.012 V	0.48
Kilic and Bazant [55]		NaCl	0.1 mM		0.14^{\dagger}	0.012 V	0.48
			0.5 mM		0.105^{\dagger}	0.009 V	0.36
			1 mM		0.08^{\dagger}	0.007 V	0.27
			3 mM		0.048^{\dagger}	0.004 V	0.16

In each case, the nominal maximum induced double-layer voltage $V_{\rm max}$ is estimated (column 5). A crude comparison with the standard model is made by multiplying the predicted slip velocity (5) everywhere by a constant factor Λ (column 6) for a given c_0 and $V_{\rm max}$. In addition to the Λ values from the cited papers, we have added entries to the table, indicated by *, by fitting our own standard-model simulations to published experimental data. Estimates indicated by ‡ assume a frequency-dependent constant-phase-angle impedance for the double layer, and those labeled by † are affected by particle-wall interactions, which are not fully understood. In each case, we also estimate the maximum induced zeta potential $\zeta_{\rm max} = V_{\rm max} \Lambda$ in volts (column 7) and in units of thermal voltage kT/e (column 8).

variation in the correction factor Λ to the parameter λ_S (or $C_S = \varepsilon_b/\lambda_S$) without any theoretical prediction of why it should vary so much with voltage, concentration, and geometry. Using these kinds of equivalent circuit models applied to differential capacitance measurements [155], electrochemists sometimes infer a tenfold reduction in permittivity in the Stern layer versus bulk water, $\varepsilon_b/\varepsilon_S \approx 10$, but, even if this were always true, it would still be hard to explain the data. For many experimental situations in Table 1, the screening length λ_D is tens of nanometers, or hundreds of molecular widths, and the effective Stern-layer width λ_S would need to be much larger — up to several microns – to predict the observed values of $\Lambda \ll 1$. In contrast, if we take the physical picture of a Stern monolayer literally, then h_S should be only a few Angstroms, and λ_S at most a few nanometers, so there is no way to justify the model. As noted in early papers by Brown et al. [34] and Green et al. [31], it is clear that the effective diffuselayer voltage (or induced zeta potential) is not properly described by the standard model under typical experimental conditions.

2.2.2. Electrolyte dependence

In addition to overestimating experimental velocities, the standard model fails to predict some important phenomena, even qualitatively. For example, ICEO flows have a strong sensitivity to solution composition, which is under-reported and unexplained. Most experimental work has focused on dilute electrolytes [20,31,34,156]. (See Table 1.) Some recent experiments suggest a logarithmic decay of the induced electro-osmotic mobility, $b \propto \ln(c_c/c_0)$, with bulk concentration c_0 seen in KCl for ACEO micropumps [38,41], in KCl and CaCO₃ for ICEO

flows around metal posts [157], and in NaCl for ICEP motion of metallodielectric Janus particles [25]. This trend is visible to some extent at moderate concentrations in Fig. 2(b) over a wide range of experimental conditions, although a power-law decay also gives a reasonable fit at high salt concentrations. Two examples of different nonlinear electrokinetic phenomena (ACEO fluid pumping and ICEP particle motion) showing this unexplained decay with concentration are shown in Fig. 3.

In all experiments, such as those in Fig. 2, the flow practically vanishes for $c_0 > 10$ mM, which is two orders of magnitude below the salinity of most biological fluids and buffer solutions ($c_0 > 0.1$ M). Experiments with DC [158,159] and AC [146,160] field-effect flow controls, where a gate voltage controls the zeta potential of a dielectric channel surface, have likewise been limited to low salt concentrations below 10 mM in a variety of aqueous solutions. Sodium carbonate/bicarbonate buffer solutions have also been used in ICEO mixers with platinum structures [141], but experimental data were only reported at a low ionic strength of 2.5 mM after dilution by water, and not for the original 1 M solutions. Remarkably, out of all the experimental work reviewed in this section, we could not find any observation of induced-charge electrokinetic phenomena at salt concentrations above 30 mM in water.

The standard model seems unable to explain the decay of flow with increasing salt concentration quantitatively, although it does aid in qualitative understanding. Substituting the Debye–Hückel screening length for a binary *z*:*z* electrolyte in Eq. (6) we obtain

$$\Lambda = \frac{1}{1 + \sqrt{c_0/c_c}} \sim \sqrt{\frac{c_c}{c_0}} \text{ for } c_0 \gg c_c$$
 (8)

M.Z. Bazant et al. / Advances in Colloid and Interface Science 152 (2009) 48-88

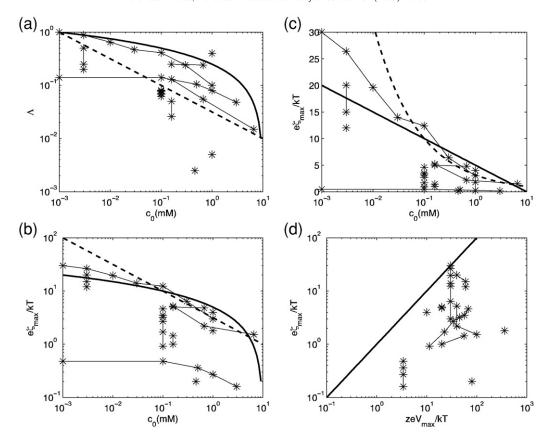


Fig. 2. General trends in the under-prediction of ICEO flow velocity by the standard model from Table 1, compared with (solid and dashed) scaling curves, simply to guide the eye. (a) Log-log plot of Λ versus c_0 compared with the curves $\Lambda = \sqrt{10^{-3} \text{mM}/c_0}$ (dashed) and $= \ln_{10}(10 \text{ mM} = c_0) = 4 \text{ (solid)}$; (b) log-linear plot and (c) log-log plot of ζ_{max} versus c_0 compared with the curves $e\zeta_{\text{max}}/kT = \sqrt{10 \text{mM}/c_0}$ (dashed) and $= 5 \ln_{10}(10 \text{ mM} = c_0)$ (solid); and (d) log-log plot of ζ_{max} vs. V_{max} compared to $\zeta_{\text{max}} = V_{\text{max}}$ (solid). Points from the same experiment (varying concentration or voltage) are connected by line segments.

where

$$c_{\rm c} = \frac{kT}{2\varepsilon_{\rm b}} \left(\frac{\varepsilon_{\rm S}}{h_{\rm S}ze}\right)^2 = \frac{\varepsilon_{\rm b}kT}{2(ze)^2\lambda_{\rm S}^2} \tag{9}$$

is a crossover concentration, above which the flow decays like the inverse square-root of concentration. As noted above, it is common to attribute the theoretical over-prediction of ICEO flows, even in very dilute solutions to a large voltage drop across the compact layer $(\delta \gg 1)$, but this would imply a strong concentration dependence $(c_0 \gg c_c)$ that is not observed. Alternatively, fitting the compact-layer capacitance to reproduce the transition from dilute to concentrated solution behavior $(c_0 \approx c_c, \delta \approx 1)$ would eliminate the correction factor in dilute solutions $(\delta \ll 1)$, making the theory again over-predict the observed velocities. For example, such difficulties are apparent in Ref. [55] where this argument applied to the data of Gangwal et al [25] for ICEP motion of metallo-dielectric Janus particles (Fig. 3(a)).

Beyond the dependence on salt concentration, another failing of the dilute-solution theory is the inability to explain the experimentally observed ion-specificity of ICEO phenomena. At the same bulk concentration, it has been reported that ICEO flow around metal posts [157], ACEO pumping by electrode arrays [41] and AC-field induced interactions in colloids [161] depend on the ions. Comparing experiments under similar conditions with different electrolytes or different metal surfaces further suggests a strong sensitivity to the chemical composition of the double layer, although more systematic study is needed. In any case, none of these effects can be captured by the standard model, which posits that the ions are simply mathematical points in a dielectric continuum and that the surface is a homogeneous

conductor or dielectric; all specific physical or chemical properties of the ions, solvent molecules, and the surface are neglected.

2.2.3. Flow reversal

In many situations of large induced voltages, the standard model does not even correctly predict the direction of the flow, let alone its magnitude. Flow reversal was first reported around tin particles in water [30], where the velocity agreed with the theory [18,28] sketched in Fig. 1(a) only for micron-sized particles and reversed for larger ones (90–400 μm). The transition occured when several volts was applied across the particle and reversal was conjectured to be due to Faradaic reactions [30]. In this regime, reverse flows have recently been observed around large (millimeter scale) copper washers and steel beads with flow patterns resembling second-kind electro-osmosis [121] (see below); although the field was kept below the level causing gas bubbles at the anodic side of the metal, copper dendrites (resulting from electrodeposition) were observed on the cathodic side in dilute CuCl2 solutions, implying normal currents and concentration gradients.

In microfluidic systems, flow reversal has also been observed at high voltage (>2 V) and high frequency (10–100 kHz) in ACEO pumping by 10 µm-scale planar electrode arrays for dilute KCl [38,40,41,51], as shown in Fig. 3(b), although not for water in the same pump geometry [34,40]. Non-planar 3D stepped electrodes [44] can be designed that do not exhibit flow reversal, as demonstrated for KCl [45] and water [48], but certain non-optimal 3D geometries can still reverse, as shown in water [40]. In the latter case the frequency spectrum also develops a double peak with the onset of flow reversal around 3 V peak to peak. In travelling-wave electro-osmosis (TWEO) in aqueous electrolytes [49,50], strong flow reversal at high voltage has also been observed, spanning all frequencies [50,51,162], and not yet fully understood.

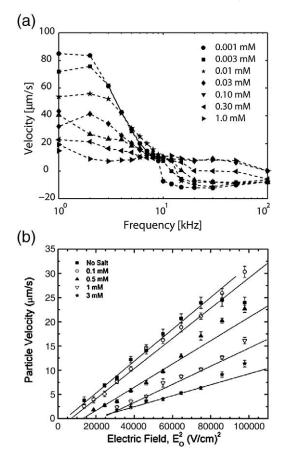


Fig. 3. Typical experimental data (included in the estimates of Table 1) for two different types of nonlinear, induced charge electrokinetic phenomena showing qualitative features not captured by the standard model, or the underlying electrokinetic equations of the dilute-solution theory. (a) Velocity of ACEO pumping of dilute aqueous solutions of KCI around a microfluidic loop by an asymmetric planar Au electrode array with the geometry of Refs. [34,38] versus AC frequency at constant voltage, 3V peak to peak ($V_{\rm max}=1:5$ V), reproduced from Ref. [41]. The data exhibits the unexplained flow reversal at high frequency (10–100 kHz) and strong concentration dependence first reported in Ref. [38]. (b) Velocity of ICEP motion of 5.7 µm metallo-dielectric Janus particles versus field-squared at different concentrations of NaCl in water at constant 1 kHz AC frequency, reproduced from Ref. [25]. The data show a similar decay of the velocity with increasing bulk salt concentration, which becomes difficult to observe experimentally above 10 mM, in both experiments.

Flow reversal of ACEO was first attributed to Faradaic reactions under different conditions of larger voltages (8-14 V) and frequencies (1-14 MHz) in concentrated NaCl solutions (0.001-0.1 S/m) with a 100 µm-scale T-shaped electrode pair composed of different metals (Pt, Al, and Chromel) [163]. Indeed, clear signs of Faradaic reactions (e.g. gas bubbles from electrolysis of water) can always be observed at sufficiently large voltage, low frequency and high concentration [38,163]. In recent TWEO experiments [162,164], signatures of Faradaic reactions (including pH gradients from electrolysis) have been correlated with low-frequency flow reversal at high voltage and bulk electroconvection has been implicated [164] (see below). Under similar conditions another possible source of flow reversal is the AC electrothermal flow driven by bulk Joule heating [165], which has been implicated in reverse pumping over planar electrode arrays at high salt concentrations [166]. Closer to standard ACEO conditions, e.g. at 1-2 V and 50-100 Hz in water with Au electrode arrays, flow reversal can also be induced by applying a DC bias voltage of the same magnitude as the AC voltage [167-169]. Reverse ACEO flow due to "Faradaic charging" (as opposed to the standard case of "capacitive charging") is hypothesized to grow exponentially with voltage above a threshold for a given the electrolyte/metal interface [163,168], but no quantitative theory has been developed.

Simulations of the standard low-voltage model with Butler-Volmer kinetics for Faradaic reactions have only managed to predict weak flow reversal at low frequency in ACEO [12,42,43] and TWEO [52,151]. In the case of ACEO with a planar, asymmetric electrode array, this effect has recently been observed using sensitive (µm/s) velocity measurements in dilute KCl with Pt electrodes at low voltage (<1.5 V) and low frequency (<20 kHz) [170]. Faradaic reactions can also produce an oscillating quasi-neutral diffusion layer between the charged diffuse layer and the uniform bulk, due to the normal flux of ions involved in reactions, and it has been shown via a low-voltage, linearized analysis of TWEO that flow reversal can arise in the case of ions of unequal diffusivities due to enhanced diffusion-layer forces on the fluid [151]. Recently, flow reversal has been successfully predicted in TWEO by sucha model allowing for bulk electroconvection in regions of pH gradients from electrolysis reactions and compared to experimental data [164]. However, the theory is still incomplete, and it seems that current models cannot predict the strong (>100 μm/s), high-frequency (>10 kHz) flow reversal seen in many ACEO and TWEO experiments [38,40,41,51]. Faradaic reactions generally reduce the flow at low frequency by acting as a resistive pathway to "short circuit" the capacitive charging of the double layer [42,52], and diffusion-layer phenomena are also mostly limited to low frequency. Resolving the apparent paradox of high-frequency flow reversal is a major motivation for our study.

2.3. Nonlinear dynamics in a dilute solution

Dilute-solution theories generally predict that nonlinear effects dominate at low frequency. One reason is that the differential capacitance $_{\rm D}$ of the diffuse layer, and thus the "RC" time for capacitive charging of a metal surface, grows exponentially with voltage in nonlinear Poisson–Boltzmann (PB) theory. The familiar PB formula for the diffuse-layer differential capacitance of a symmetric binary electrolyte [6,129],

$$C_{\rm D}^{\rm PB}(\Psi_{\rm D}) = \frac{\varepsilon_{\rm b}}{\lambda_{\rm D}} {\rm cosh} \bigg(\frac{{\it ze} \Psi_{\rm D}}{2kT} \bigg) \eqno(10)$$

was first derived by Chapman [171], based on Gouy's solution of the PB model for a flat diffuse layer [172]. It has been shown that this nonlinearity shifts the dominant flow to lower frequencies at high voltage in ACEO [42] or TWEO [173] pumping. It also tends to suppress the flow with increasing voltage at fixed frequency, since there is not adequate time for complete capacitive charging in a single AC period.

At the same voltage where nonlinear capacitance becomes important, dilute-solution theory also predicts that salt adsorption [129,131,174–176] and tangential conduction [114,131] by the diffuse layer also occur and are coupled to (much slower) bulk diffusion of neutral salt, which would enter again at low frequency in cases of AC forcing. If concentration gradients have time to develop, then they generally alter the electric field ("concentration polarization") and can drive bulk electroconvection [164], diffusio-osmotic slip [8,123,177] and in some cases, non-equilibrium space charge and second-kind electroosmotic flow [116–118,124,176] (if the bulk concentration goes to zero, at a limiting current).

Bulk gradients in salt concentration may play a crucial role in induced-charge electrokinetics, especially at voltages large enough to drive Faradaic reactions. Concentration polarization has been demonstrated around electrically floating and (presumably) blocking metal posts in DC fields and applied to microfluidic demixing of electrolytes [178]. In nonlinear electrokinetic theory, diffusion-layerphenomena have begun to be considered in low-voltage, linearized analysis of TWEO with Faradaic reactions [151], and flow reversal of TWEO has been attributed to bulk electro-convection in regions of concentration polarization, for asymmetric electrolytes with unequal ionic mobilities [164]. Such effects could be greatly enhanced in the strongly nonlinear regime and as yet unexplored. Including all of these effects in models of

induced-charge electrokinetic phenomena presents a formidable mathematical challenge.

To our knowledge, such complete nonlinear modeling within the framework of dilute-solution theory has only begun to be accomplished in the case of ACEO pumping (albeit without Faradaic reactions) in the Ph.D. thesis of Olesen [43] and the papers of Suh and Kang [175,179] by applying asymptotic boundary-layer methods to the classical electrokinetic equations in the thin-double-layer limit. At least in this representative case, all of the nonlinear large-voltage effects in dilute-solution theory in the solution phase tend to make the agreement with experiment worse than in the standard model [43]. The flow is greatly reduced and shifts to low frequency, while the effects of salt concentration and ion-specificity are not captured. Similar conclusions have been reached by a recent numerical and experimental study of fixed-potential ICEO for DC bias of 9 Volts [146], where the correction factor is found to be $\Lambda = 0.005$ for the linear theory, but only $\Lambda = 0.05$ if nonlinear capacitance (10) and surface conduction from PB theory are included in the model (albeit without accounting for bulk concentration gradients).

On the other hand, Suh and Kang [179] have recently shown that the experiments of Green et al. on ACEO over a symmetric electrode pair [33] can be better described by nonlinear dilute-solution theory (without surface conduction, but with oscillating diffusion layers), if the no-flux boundary condition for ideally polarizable electrodes is replaced by a model of surface adsorption of ions [175], using a Langmuir isotherm applied at the Stern plane [180,181]. This approach relies on the classical, but somewhat arbitrary, partitioning of the double layer into an outer diffuse part (where "free" ions can drive fluid flow, governed by continuum equations of dilute-solution theory) and an inner compact part (where "adsorbed" ions cannot, described by boundary conditions). It makes sense to describe ions that make contact with the electrode surface (breaking free of their own solvation shells and penetrating that of the metal, i.e. jumping from the "outer Helmholtz plane" to the "inner Helmholtz plane" [155]) via an adsorption boundary condition, but the transition to dilute-solution behavior is surely not so abrupt. Indeed, we will see that concentrated solution theories of the liquid phase can predict an effectively immobile compact layer forming at high voltage and advancing into the solution.

Certainly, more theoretical work is needed on nonlinear dynamics of electrolytes in response to large voltages, especially in the presence of Faradaic reactions, but we believe the time has come to also question the validity of the underlying electrokinetic equations themselves. Based on experimental and theoretical results for induced-charge electrokinetic phenomena, we conclude that dilute-solution theories may not properly describe the dynamics of electrolytes at large voltages. In the following sections, we consider some fundamental changes to the standard model and the underlying electrokinetic equations, while preserving the mean-field and local-density approximations, which permit a simple mathematical description in terms of partial differential equations. We review relevant aspects of concentrated-solution theories and develop some new ideas as well. Through a variety of model problems in nonlinear electrokinetics, we make theoretical predictions using modified electrokinetic equations, which illustrate qualitatively new phenomena, not predicted by the standard model and begin to resolve some of the experimental puzzles highlighted above.

3. Crowding effects in a concentrated solution

3.1. Mean-field local-density approximations

3.1.1. Modified Poisson-Boltzmann theories

All dilute-solution theories, which describe point-like ions in a mean-field approximation, break down when the crowding of ions becomes significant, and steric repulsion and correlations potentially become important. If this can be translated into a characteristic length scale a for the distance between ions, then the validity of the Poisson-

Boltzmann theory is limited by a cutoff concentration $c_{\text{max}} = a^{-3}$, which is reached at a fairly small diffuse-layer voltage,

$$\Psi_{\rm c} = -\frac{kT}{ze} \ln \left(\frac{c_{\rm max}}{c_0} \right) = \frac{kT}{ze} \ln (a^3 c_0). \tag{11}$$

where z is the valence (including its sign) and c_0 the bulk concentration of the counterions. In a dilute solution of small ions, this leads to cutoffs well below typical voltages for ICEO flows. For example, even if only steric effects are taken into account, with e.g. a=3 Å (for solvated bulk K^+ – Cl^- interactions [182]), then $\Psi_c\approx 0.33$ V for $c_0=10^{-5}$ M and z=1.

To account for the obvious excess ions in PB theory, Stern [183] long ago postulated a static compact monolayer of solvated ions [155]. A similar cutoff is also invoked in models of ICEO flows, where a constant capacitance is added to model the Stern layer and/or a dielectric coating, which carries most of the voltage when the diffuse-layer capacitance (10) diverges. However, it seems unrealistic that a monolayer could withstand most of the voltage drop in induced-charge electrokinetic phenomena at a blocking surface (e.g. without dielectric breakdown [184]). In any case, a dynamical model is required for a "condensed layer" that is built and destroyed as the applied field alternates. As sketched in Fig. 4, the

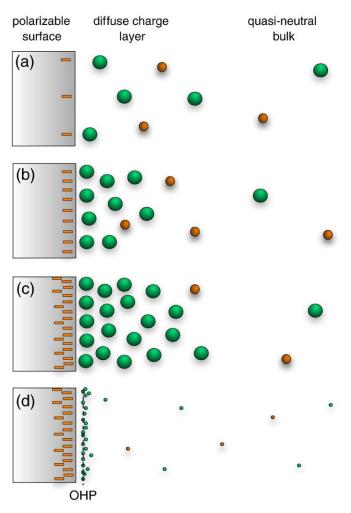


Fig. 4. Sketch of solvated counterions (larger green spheres) and co-ions (smaller orange spheres) near a polarizable surface. (a) At small induced voltages, $\Psi_{\rm D} \ll \Psi_{\rm o}$ the neutral bulk is only slightly perturbed with a diffuse-charge layer of excess counterions at the scale of $\lambda_{\rm D}$. (b) At moderate voltages, $\Psi_{\rm D} \approx \Psi_{\rm c}$, the diffuse layer contracts, as described by Poisson–Boltzmann (PB) theory. (c) At large voltages, $\Psi_{\rm D} \gg \Psi_{\rm c}$, the counterions inevitably become crowded, causing an expansion of the diffuse layer compared to the predictions of the classical Gouy–Chapman–Stern model, sketched in (d), which is based on the PB theory for point-like ions with a minimum distance of approach, the "outer Helmholtz plane" (OHP), to model solvation of the surface.

condensed layer forms in the diffuse part of the double layer and thus should be described by the same ion transport equations. For a non-ideally blocking surface, it may also be necessary to account for surface adsorption of ions (breaking free of solvation shells) and Faradaic reactions (electron transfer) via compact-layer boundary conditions (see below), but these should be applied to a model of the diffuse layer that allows for the crowding of ions near the surface, which must occur to some degree with increasing voltage.

A plethora of "modified Poisson–Boltzmann" (MPB) theories have been proposed to describe equilibrium ion profiles near a charged wall. As described in recent reviews [60,62,185–189]), there are many possible modifications to describe different physical effects, such as dielectric relaxation, electrostatic correlations and volume constraints. In this paper, we focus on the simplest continuum models, which are based on the local-density and mean-field approximations. In spite of various limitations discussed below, this class of models is very convenient (if not required) for mathematical analysis and numerical simulation of time-dependent nonlinear problems (based on modified Poisson–Nernst–Planck equations [75,130,176]).

The starting point for continuum modeling is a theory for the excess electrochemical potential of an ion

$$\mu_i^{\text{ex}} = \mu_i - \mu_i^{\text{ideal}} = kT \ln f_i, \tag{12}$$

relative to its ideal value in a dilute solution,

$$\mu_i^{\text{ideal}} = kT \ln c_i + z_i e \phi, \tag{13}$$

where c_i is the mean concentration and f_i is the chemical activity coefficient. (Equivalently, one can write $\mu_i = kT \ln(\lambda_i) + z_i e \phi$, where $\lambda_i = f_i c_i$ is the absolute chemical activity [190].) In the *mean-field approximation* (MF), the electrostatic potential ϕ in Eq. (13) self-consistently solves the MPB equation,

$$-\nabla \cdot (\varepsilon \nabla \Phi) = \rho = \sum_{i} z_{i} e c_{i}, \tag{14}$$

where the source of the electric field acting on an individual ion is the mean charge density ρ , rather than the sum of fluctuating discrete charges. Time-dependent modified PNP equations then express mass conservation with gradient-driven fluxes [130], as described below.

In the asymptotic limit of thin double layers, it is often justified to assume that the ions are in thermal equilibrium, if the normal current is not too large and the nearby bulk salt concentration is not too low [154,191], even in the presence of electro-osmotic flow [123,124]. In terms of electrochemical potentials, the algebraic system $\{\mu_i = \text{constant}\}$ then determines the ion profiles c_i in the diffuse layer, which leads to effective surface conservation laws [114]. In the dilute-solution theory $(\mu^{ex} = 0)$, this procedure yields the Boltzmann distribution,

$$c_i(\psi) = c_i^0 \exp\left(\frac{-z_i e \psi}{kT}\right),\tag{15}$$

where $\psi = \phi - \phi_b$ is the potential relative to its bulk value ϕ_b just outside the double layer. For a symmetric binary electrolyte $(z_{\pm} = \pm z)$, substituting into Eq. (14) yields the standard form of the PB equation

$$(\varepsilon\psi')' = -\rho(\psi) = 2c_0 ze \sinh\left(\frac{ze\psi}{kT}\right), \tag{16}$$

from the Gouy–Chapman model of the double layer [171,172], where ε is typically set to a constant bulk value of $\varepsilon_{\rm b}$ (which we relax below). In that case, by scaling length to $\lambda_{\rm D}$ and the potential to kT/ze, the PB equation takes the simple dimensionless form, $\tilde{\psi}''=\sinh\tilde{\psi}$

In concentrated-solution theories, the simplest and most common approach is based on the *local density approximation* (LDA), where μ^{ex} depends only on the local ion densities, in the same way as in a

homogeneous bulk system [60,62,185,192,193]. The choice of a model for $\mu_i^{\rm ex}$ then yields a modified charge density profile ρ , differing from Eq. (16) with increasing voltage. In this section, we focus on entropic effects in bulk lattice-gas and hard-sphere models, where $\mu_i^{\rm ex}$ depends only on the local ion concentrations, but not, e.g., explicitly on the distance to a wall [106,194] or non-local integrals of the ion concentrations [195–197], as discussed below.

For any MF-LDA model, the equilibrium charge density can be expressed as a function of the potential, $\rho(\psi)$, but the Boltzmann distribution (Eq. (16)) is modified for non-ideal behavior, as we now demonstrate. Here, we set the permittivity to its bulk value, $\varepsilon = \varepsilon_b = \text{constant}$, but below we will extend the derivation for field-dependent dielectric response $\varepsilon(E)$ in Section 3.1.6. Given $\rho(\psi)$, we integrate the MPB equation (multiplied by ψ') to obtain the electrostatic pressure, p_e and normal electric field E_D at the inner edge of the diffuse layer,

$$p_{\rm e}(\Psi_{\rm D}) = \frac{1}{2} \varepsilon E_{\rm D}^2 = \int_{\Psi_{\rm D}}^0 \rho(\psi) d\psi. \tag{17}$$

From the total diffuse charge per unit area,

$$q = -\operatorname{sign}(\Psi_{\mathbf{D}})\sqrt{2\varepsilon p_{\mathbf{e}}(\Psi_{\mathbf{D}})},\tag{18}$$

we then arrive at a general formula for the differential capacitance,

$$C_{\rm D}(\Psi_{\rm D}) = -\frac{\mathrm{d}q}{\mathrm{d}\Psi_{\rm D}} = -\rho(\Psi_{\rm D})\sqrt{\frac{2\varepsilon}{p_{\rm e}(\Psi_{\rm D})}},\tag{19}$$

which reduces to Eq. (10) in a dilute solution.

3.1.2. The Bikerman-Freise formula

Since most MPB models are not analytically tractable, we first illustrate the generic consequences of steric effects using the oldest and simplest mean-field theory [59,60,76,81,183,198]. This model has a long and colorful history of rediscovery in different communities and countries (pieced together here with the help of P. M. Biesheuvel, Wageningen). It is widely recognized that O. Stern in 1924 [183] was the first to cutoff the unphysical divergences of the Gouy-Chapman model of the double layer [171,172] by introducing the concept of a "compact layer" or "inner layer" of solvent molecules (and possibly adsorbed ions) forming a thin mono-molecular coating separating an electrode from the "diffuse layer" in the electrolyte phase. The resulting two-part model of the double layer has since become ingrained in electrochemistry [155]. Over the years, however, it has somehow been overlooked that in the same ground-breaking paper [183], Stern also considered volume constraints on ions in the electrolyte phase and in his last paragraph, remarkably, wrote down a modified charge-voltage relation [his Eq. (2)] very similar to Eq. (24) below, decades ahead of its time. We have managed to find only one reference to Stern's formula, in a footnote by Freise [198].

Although Stern had clearly introduced the key concepts, it seems the first complete MPB model with steric effects in the electrolyte phase was proposed by J. J. Bikerman in 1942, in a brilliant, but poorly known paper [59]. (Bikerman also considered polarization forces on hydrated-ion dipoles in non-uniform fields, discussed below.) Over the past sixty years, Bikerman's MPB equation has been independently reformulated by many authors around the world, including Grimley and Mott (1947) in England [85,86], Dutta and Bagchi (1950) in India [199–202], Wicke and Eigen (1951) in Germany [203–205], Strating and Wiegel (1993) in the Netherlands [74,206–208], Iglic and Kralj-Iglic (1994) in Slovenia [209–212], and Borukhov, Andelman and Orland (1997) in Israel and France [76,213,214]. For an early review of electrolyte theory, which cites papers of Dutta, Bagchi, Wicke and Eigen up to 1954 (but not Bikerman or Freise, discussed below), see Redlich and Jones [215].

Unlike Bikerman, who applied continuum volume constraints to PB theory, most of these subsequent authors derived the same MPB model starting from the bulk statistical mechanics of ions and solvent molecules on a cubic lattice of spacing a in the continuum limit (MF-LDA) where the concentration profiles vary slowly over the lattice. (More recently, "semi-discrete" lattice-gas models have also been developed, which consist of discrete layers described via mean-field approximations, without taking the continuum limit in the normal direction [87,188,216,217].) While early authors were concerned with departures from PB theory in concentrated electrolytes [59,199,205] or ionic crystals [85,86], recent interest in the very same mean-field model proposed by Bikerman has been motivated by a wide range of modern applications involving electrolytes with large ions or biological molecules [74,76,213,214], polyelectolytes [218-220], polymeric electrolytes [221], electromagnetic waves in electrolytes [75], electro-osmosis in nanopores [68,69], electrophoresis of colloids [70–73], and solvent-free ionic liquids [81,82,84], in addition to our own work on dilute electrolytes in large applied voltages [58,60,130].

In the present terminology, Bikerman's model corresponds to an excess chemical potential

$$\mu_i^{ex} = -kT \ln (1 - \Phi) \text{ (Bikerman)}, \tag{20}$$

associated with the entropy of the solvent, where $\Phi=a^3\sum_i c_i$ is the local volume fraction of solvated ions on the lattice [62]. For now, we also assume a symmetric binary electrolyte, $c_+^0=c_-^0=c_0$, $z_\pm=\pm z$, to obtain an analytically tractable model. As shown in Fig. 5(a), when a large voltage is applied, the counterion concentration exhibits a smooth transition from an outer PB profile to a condensed layer at $c=c_{\rm max}=a^{-3}$ near the surface. Due to the underlying lattice-gas model for excluded volume, the ion profiles effectively obey Fermi–Dirac statistics,

$$c_{\pm} = \frac{c_0 e^{\mp ze\psi/kT}}{1 + 2\nu \sinh^2(ze\psi/2kT)}, \tag{21}$$

where $\nu = 2a^3c_0 = \Phi_{\text{bulk}}$ is the bulk volume fraction of solvated ions. Classical Boltzmann statistics and the Gouy–Chapman PB model are recovered in the limit of point-like ions, $\nu = 0$.

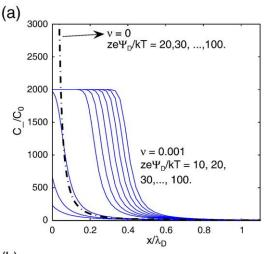
For a flat double layer, similar results can be obtained with the even simpler Composite Diffuse Layer model of Kilic et al. [60] (also termed the "cutoff model" in Ref. [185]), where an outer PB diffuse layer is abruptly patched with an inner condensed layer of only counterions at the uniform, maximal charge density. This appealingly simple construction requires assumptions about the shape of the condensed layer (e.g. a plane), so its position can be determined only from its thickness or total charge. Even if it can be uniquely defined, the cutoff model introduces discontinuities in the co-ion concentration (which drops to zero in the condensed layer) and in the gradient of the counterion concentration, although the same is also true of Stern's original model of the compact layer. In this work we focus on Bikerman's model since it is the simplest general model of steric effects that remains analytically tractable; unlike the cutoff model, it predicts smooth ionic concentration profiles in any geometry and can be naturally extended to time-dependent problems [75,130].

Substituting the equilibrium ion distributions (Eq. (21)) into Poisson's Eq. (14), we obtain Bikerman's MPB equation,

$$(\varepsilon \psi')' = \frac{2c_0 ze \sinh(ze\psi/kT)}{1 + 2\nu \sinh^2(ze\psi/2kT)},$$
(22)

which has the simple dimensionless form (scaling length to $\lambda_{\rm D}$, potential to kT/ze),

$$\tilde{\psi}'' = \frac{\sinh \tilde{\psi}}{1 + 2\nu \sinh^2{(\tilde{\psi}/2)}},\tag{23}$$



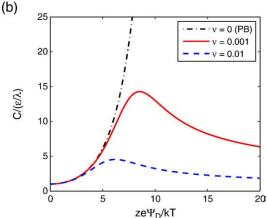


Fig. 5. (a) The equilibrium distribution of counterions in a flat diffuse layer for large applied voltages $ze\Psi_D/kT=10$; 20, ..., 100 predicted by the Poisson–Boltzmann theory (PB) and Bikerman's modified theory (MPB) taking into account an effective (solvated) ion size a, where $\nu=2a^3c_0=0$:001 is the bulk volume fraction of solvated ions. (b) The diffuse-layer differential capacitance C_D versus voltage predicted by PB (Eq. (10)) ($\nu=0$) and MPB (Eq. (25)) ($\nu>0$), scaled to the low-voltage Debye–Hückel limit $\varepsilon/\lambda_D(c_0)$.

extending the PB equation for a nonzero volume fraction v of ions in the bulk solution. Integrating across the diffuse layer, the charge-voltage relation (Eq. (18)) takes the form,

$$q_{\nu} = \operatorname{sgn}(\Psi_{\mathrm{D}}) 2ze \, c_0 \lambda_{\mathrm{D}} \sqrt{\frac{2}{\nu} \ln \left[1 + 2\nu \sinh^2 \left(\frac{ze \Psi_{\mathrm{D}}}{2kT} \right) \right]} \tag{24}$$

which was probably first derived by Grimley [86] in a lattice-gas theory of diffuse charge in ionic crystals [85], independent of Bikerman. Grimley's formula has the same form as Stern's surprising Eq. (2) noted above [183], but it has all the constants correct and clearly derived. Recently, Soestbergen et al. [221] have given a slightly different formula approximating Eq. (24) that is easier to evaluate numerically for large voltages, and applied it to ion transport in epoxy resins encapsulating integrated circuits.

Although Stern and Grimley derived the modified form of the charge-voltage relation with volume constraints, they did not point out its striking qualitative differences with Gouy–Chapman dilute-solution theory, noticed by several recent authors [60,81]. This important aspect was apparently first clarified by Freise [198], who took the derivative of Eq. (24) and derived the differential capacitance (Eq. (19)) in the form

$$C_{\rm D}^{\nu} = \frac{\frac{\varepsilon}{\lambda_{\rm D}} \sinh\left(\frac{ze|\Psi_{\rm D}|}{kT}\right)}{\left[1 + 2\nu \sinh^2\left(\frac{ze\Psi_{\rm D}}{2kT}\right)\right]\sqrt{\frac{2}{\nu}\ln\left[1 + 2\nu \sinh^2\left(\frac{ze\Psi_{\rm D}}{2kT}\right)\right]}}.$$
 (25)

and pointed out that C_D^{ν} decays at large voltages. This elegant formula, also derived by Kilic et al. [60] and Kornyshev [81] (and Oldham [84] for the ionic-liquid limit $\nu=1$), predicts the opposite dependence of Chapman's formula (Eq. (10)) from the dilute-solution theory, which diverges exponentially with $|\Psi_D|$. Since Chapman [171] is given credit in the "Gouy–Chapman theory" for first deriving the capacitance formula (Eq. (10)) for Gouy's original PB model [172], we suggest calling Eq. (25) the "Bikerman–Freise formula" (BF), in honor of Bikerman, who first postulated the underlying MPB theory, and Freise, who first derived and interpreted the modified differential capacitance. By this argument, it would be reasonable to also refer to the general MPB model as "Bikerman–Freise theory", but we will simply call it "Bikerman's model" below, following Refs. [62,68,69].

According to the BF formula (Eq. (25)), as shown in Fig. 5(b), the differential capacitance increases following PB theory up to a maximum near the critical voltage $\Psi_D \approx \Psi_o$ and then decreases as the square-root of the voltage,

$$C_D^{\nu} \sim \sqrt{\frac{ze\varepsilon_b}{2a^3 |\Psi_D|}},\tag{26}$$

because the effective capacitor width grows due to steric effects, as seen in Fig. 5(a). In stark contrast, the PB diffuse-layer capacitance diverges exponentially according to Eq. (10), since point-like ions pile up at the surface. Although other effects, such as compact layer compression and specific adsorption of ions [155,188] (discussed below) can cause the differential capacitance to increase at intermediate voltages, this effect is quite general. As long as the surface continues to block Faradaic current, then the existence of steric volume constraints for ions implies the growth of an extended condensed layer at sufficiently large voltages, and a concomitant, universal decay of the differential capacitance. Indeed, this effect can be observed for interfaces with little specific adsorption, such as NaF and KPF₆ on Ag [222,223] or Au [224–226]. (See Fig. 8 below for fits to simple mean-field models.) The same square-root dependence at large voltage can also be observed in experiments [81] and simulations [82,83] of ionic liquids at blocking electrodes, with remarkable accuracy. We conclude that the decay of the double-layer differential capacitance at large voltage is a universal consequence of the crowding of finite-sized, mobile charge carriers near a highly charged, blocking surface.

The BF formula (Eq. (26)) also illustrates another general feature of double-layer models with steric constraints, shown in Fig. 6: *The differential capacitance at large voltages is independent of bulk salt concentration, but ion specific* through *z* and *a*. This prediction is reminiscent of Stern's picture [183] of an inner, compact layer of solvent molecules which carries the majority of a large double layer

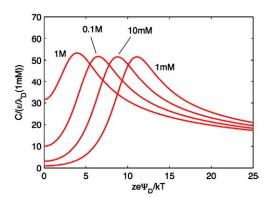


Fig. 6. Differential capacitance C_D versus voltage in Bikerman's MPB model (Eq. (25)) with a=4 Å for ν values corresponding to $c_0=1$, 10, and 100 mM. In contrast to Fig. 5(b), here C_D is scaled to a single constant, $\varepsilon/\lambda_D(1$ mM), for all concentrations.

voltage, compared the outer, diffuse layer described by dilute PB theory. This picture is ubiquitous in electrochemistry [155], and first gained acceptance based on Grahame's famous experiments on mercury drop electrodes [188,227,228]. The significant difference, however, is that the condensed layer forms continuously in the solution near the inner edge of the diffuse layer due to ion crowding effects in a general model of the electrolyte phase, which is not restricted to flat quasi-equilibrium double layers.

3.1.3. Hard-sphere liquid models

Although Bikerman's model describes steric effects in a convenient and robust analytical form, the bulk ionic volume fraction v is best viewed as an empirical fitting parameter. For crystalline solid electrolytes, its microscopic basis in a lattice model is realistic, but even then, the thinness of the condensed layer, comparable to the lattice spacing at normal voltages, calls the continuum limit into question. For liquid electrolytes involved in electrokinetic phenomena, it would seem more realistic to start with the "restricted primitive model" of charged hard spheres in a uniform dielectric continuum [229] in developing better MPB models [61,62,192]. From this theoretical perspective, Bikerman's lattice-based model has the problem that it grossly under-estimates steric effects in hard-sphere liquids; for example, in the case of a monodisperse hard-sphere liquid, the volume excluded by a particle is eight times its own volume [62,230,231]. Although we focus on electrolytes at large voltages, it is also interesting to consider the MF-LDA dynamics of charged hard spheres to model other systems, such as dense colloids [232,233], polyelectrolytes [234,235], and ionic liquids [81,82].

Various MF-LDA approximations of μ_i^{ex} for bulk hard-sphere liquids can be used to develop more sophisticated MPB models, which yield similar qualitative behavior of the diffuse-layer differential capacitance [62,192], due to the generic arguments given above. For example, the Carnahan–Starling (CS) equation of state for a bulk monodisperse hard-sphere liquid corresponds to the following excess chemical potential [7,236],

$$\frac{\mu_{i}^{ex}}{\textit{kT}} = \frac{\Phi(8 - 9\Phi + 3\Phi^{2})}{(1 - \Phi)^{3}} (Carnahan - Starling) \tag{27}$$

Although this algebraic form precludes analytical results, it is much simpler to evaluate numerically and incorporate into continuum models of electrokinetic phenomena than are more sophisticated MPB approximations which go beyond the LDA, e.g. based on self-consistent correlation functions [78–80,237] or density functional theory [238–240], which require solving nonlinear integro-differential equations, even for a flat double layer in equilibrium. As shown in Fig. 7(b), the simple CS MPB model predicts capacitance curves similar to Fig. 6 with Bikerman's model, respectively, only with more realistic salt concentrations [62]. In particular, the differential capacitance in Bikerman's model ressembles that of CS MPB if an unrealistically large hydrated ion size a (or large bulk volume fraction v) is used, due to the under-estimation of liquid steric effects noted above.

In spite of similar-looking capacitance curves, however, there are important differences in the ionic profiles predicted by the two models. As shown in Fig 5(a), in Bikerman's model steric effects are very weak until the voltage becomes large enough to form a thin condensed layer at maximum packing. As such, the width of the diffuse layer at typical large voltages is still an order of magnitude smaller than the Debye length λ_D relevant for small voltages. In contrast, steric effects in a hard-sphere liquid are stronger and cause the diffuse layer to expand with voltage as shown in Fig. 7(c). The widening of the diffuse layer reduces its differential capacitance, but without forming the clearly separated condensed layer predicted by Bikerman's model. As shown in Fig. 7(d), the counterion density at the surface in the CS MPB model increases more slowly with voltage as

M.Z. Bazant et al. / Advances in Colloid and Interface Science 152 (2009) 48-88

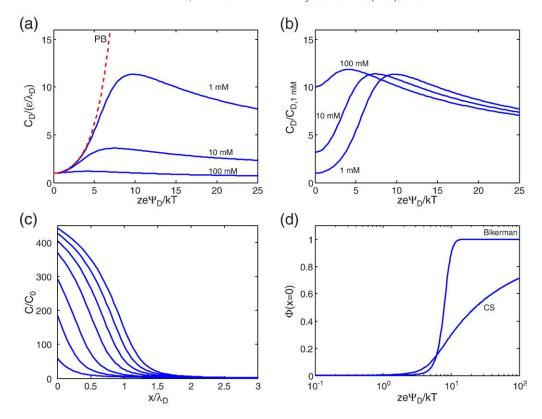


Fig. 7. Modified Poisson–Boltzmann theory for a binary solution of charged hard spheres of diameter a = 4 Å using the Carnahan–Starling (CS) equation of state (27). (a,b) The diffuse-layer differential capacitance versus voltage, analagous to Figs. 5b and 6, respectively. (c) The counterion density profile in the diffuse layer at voltages $ze\Psi_D/kT = 5$, 10, 20, 40, 60, 80, and 100 and concentration of $c_0 = 10$ mM, analogous to Fig. 5(a). (d) The surface counterion density versus voltage at $c_0 = 10$ mM in the CS and Bikerman MPB models.

compared to the Bikerman model. These differences will be important when we discuss the viscosity effects in Section 4.

An advantage of the hard-sphere approach to volume constraints is that it has a simple extension to mixtures of unequal particle sizes [241] which can be applied to general multicomponent electrolytes [61,62,192,234,235]. According to the Boublik–Mansoori–Carnahan–Starling–Leland (BMCSL) equation of state [242,243], the excess chemical potential of species i in a mixture of N species of hard spheres with different diameters $\{a_i\}$ is given by

$$\begin{split} \frac{\mu_{i}^{ex}}{kT} &= -\bigg(1 + \frac{2\xi_{2}^{3}a_{i}^{3}}{\Phi^{3}} - \frac{3\xi_{2}^{2}a_{i}^{2}}{\Phi^{2}}\bigg) \ln(1-\Phi) + \frac{3\xi_{2}a_{i} + 3\xi_{1}a_{i}^{2}\xi_{0} + a_{i}^{3}}{1-\Phi} \\ &\quad + \frac{3\xi_{2}a_{i}^{2}}{(1-\Phi)^{2}}\bigg(\frac{\xi_{2}}{\Phi} + \xi_{1}a_{i}\bigg) - \xi_{2}^{3}a_{i}^{3}\frac{\Phi^{2} - 5\Phi + 2}{\Phi^{2}(1-\Phi)^{3}}(\text{BMCSL}) \end{split} \tag{28}$$

where $\xi_n = \sum_{j=1}^N \Phi_j a_j^{n-3}$, Φ_j is the volume fraction of species j, and $\Phi = \sum_{j=1}^N \Phi_j$ is the total volume fraction of ions. Although this formula may seem complicated, it is an algebraic expression that can be easily expanded or evaluated numerically and thus is much simpler than statistical theories based on integral equations [186,187,241]. The first BMCSL correction to the dilute-solution theory is simply,

$$\frac{\mu_i^{ex}}{kT} \sim \sum_{j=1}^{N} \left(1 + \frac{a_i}{a_j}\right)^3 \Phi_j \tag{29}$$

The BMCSL MPB model for asymmetric electrolytes predicts the segregation of ions of different size and/or charge in the diffuse layer [62] and has been applied to adsorption phenomena in polyelectrolyte layers [234,235]. The broken symmetry between ions of different sizes

is an important qualitative effect, which we will show implies new electrokinetic phenomena at large voltages, regardless of the model.

A word of caution: In spite of its mathematical convenience, the local-density approximation is known to provide a poor description of confined hard-sphere liquids, even in equilibrium. For example, it cannot capture density oscillations near a wall or two-point correlation functions of hard spheres. These features can be approximated by various weighted-density approximations (WDA) in statistical mechanics, which redefine the local reference densities \bar{c}_i as averages over the inhomogeneous densities c_i with a suitable weight function [189,244–248]. The non-local weighted densities are used in place of the local densities in chemical potential expressions for homogeneous systems, such as Eqs (27) and (28) for hard spheres, and several prescriptions for the weight function are available. (See Section 5.2.) Non-local MF-WDA models have been applied to electrolytes to quantify excluded volume effects involving ions and solvent molecules [195-197,249]. Recent Monte-Carlo simulations of hard-sphere counterion profiles around a hard-sphere macro-ion have shown that LDA can perform even worse than dilute-solution PB theory, while WDA theories are able to fit the simulations well [250]. Even the simplest WDA, however, is a non-local continuum theory and thus requires solving nonlinear integral equations for the equilibrium densities, and integro-partial differential equations for time evolution. Clearly, LDA-based partial differential equations are much better suited for mathematical modeling, if they can capture enough of the essential physics in a given situation.

3.1.4. Interpretation of the effective ion size

In order to apply our modified electrokinetic equations, we stress that the effective diameter of a solvated ion in various MF-LDA theories is not simply related to its bare atomic size and can exhibit very different trends. Smaller bare ions tend to be more heavily solvated and therefore have larger effective diameters [251]. Effective

solvated ion sizes depend on the size and charge of the ions, the nature of the solvent, the ion concentration, and temperature — as well as the mathematical models used in their definitions. Table 2 compares bare ionic diameters in crystalline solids to effective solvated-ion diameters inferred from bulk properties [252] and "hard-sphere" diameters inferred from viscosity measurements [253], both in aqueous solutions. In these models used to interpret experimental data, the hard sphere radius is essentially a collision size, whereas the effective solvated radius is an effective size for transport properties, similar to a Stokes radius. The effective solvated radius is generally larger than the hard sphere value. Both greatly exceed the bare diameter and exhibit roughly opposite trends with the chemical identity of the ion.

What is the appropriate effective ion size *a*? Unlike the models used to infer the various ion diameters in Table 2, our models seek to capture crowding effects in a highly charged double layer, rather than in a neutral bulk solution (albeit still using MF-LDA theories). As such, it is important to think of crowded counterions of the same sign and not a neutral mixture of oppositely charged ions (where our models reduce to the standard model in typical situations with dilute electrolytes). Below, we will argue that the crowding of like-charged counterions in large electric fields leads to some different physical effects, not evident in the neutral bulk liquid. Among them, we can already begin to discuss solvation effects. In the bulk, ions cannot reach very high concentrations due to solubility limits, but a condensed layer of counterions cannot recombine and is unaffected by solubility (except for the possibility of electron transfer reactions near the surface). Moreover, like-charged ions cannot easily "share" a solvation shell and become compressed to the hard-sphere limit, since the outer surfaces of the polarized solvation shells have the same sign and yield electrostatic repulsion. Therefore, we propose that the "ion size" in our models is an effective solvated ion size at high charge density, which is much larger than the bare crystalline and hardsphere ion sizes in Table 2 and may also exceed the solvated ion size inferred from bulk transport models. This physical intuition is borne out by the comparisons between theory and experiment below for nonlinear electrokinetics, although we will not claim to reach any quantitive molecular-level conclusions.

3.1.5. Comparison with experiments on blocking surfaces without ion adsorption

To illustrate these points, in Fig. 8 we fit our simple mean-field models to the experimental data of Valette [222] for the differential capacitance of a standard electrochemical interface with negligible

Table 2 Comparison of the bare ion diameter in a crystalline solid, d_x , with the effective solvated diameter d_s in water from bulk transport measurements (akin to a Stokes diameter) [252] and the "hard-sphere" diameter (akin to a collision cross section) inferred from viscosity data d_v in dilute aqueous solution [253] for some common ions used in nonlinear electrokinetic experiments.

	(1)	۱٬۱۸	رڈی ا	(+)
Ion	$d_x(Å)$	$d_s(A)$	$d_{\nu}(A)$	
Li ⁺	1.20	7.64	4.2	
Na ⁺	1.90	7.16	4.0	
K ⁺ Cl ⁻	2.66	6.62	3.8	
CIT	3.62	6.64	3.6	

The figure depicts an ion with its effective hard-sphere and solvation shells, in red and blue respectively. Note that the effective sizes d_s and d_v in solution are much larger than the bare ion size d_x and exhibit different trends. In the text, we argue that the appropriate effective ion size a in our models of highly charged double layers may be approximated by d_s , and possibly larger. (For interpretation of the references to color in this table legend, the reader is referred to the web version of this article.)

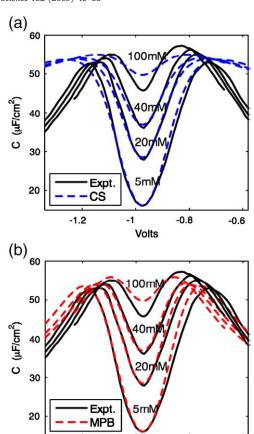


Fig. 8. Fitting of simple MF-LDA models of finite-sized ions to the experimental data of Valette (Fig. 3 of Ref. [222]) for the differential capacitance of the aqueous KPF₆| Ag double layer. For all curves, the electrode area is scaled by a surface roughness factor R=1:1, and the theoretical diffuse-layer capacitance $C_{\rm D}$ from Eq. (19) is taken in series with a constant Stern-layer capacitance $C_{\rm S}=125~\mu{\rm F/cm^2}$. The only other adjustable parameter in each panel is the effective solvated ion size a. In (a), we use a hard-sphere radius of a=4 Å in the Carnahan–Starling model (Eq. (27)), while in (b) we use a lattice spacing of a=11 Å in Bikerman's MPB model (Eqs. (20)–(25)).

Volts

-0.8

-1.2

surface adsorption of ions: aqueous KPF₆ solution with single-crystal Ag electrodes. These experiments and others were cited by Di Caprio et al. [192,193] as motivation to develop mean-field hard-sphere models for double-layer capacitance, but they concluded that "a quantitative comparison with the experimental results is not possible at this stage". Here, we proceed naively to directly test the predictions of two simple theories. To model the liquid electrolyte, we use the simplest CS and Bikerman MPB models, each of which has only one adjustable parameter, the effective ion size a. To model the surface (and admittedly, to aid in the fitting), we introduce two standard fitting parameters: (i) a "surface roughness factor" R_S multiplying the nominal electrode area, and (ii) a Stern-layer capacitance C_S in series with the diffuse-layer capacitance, ostensibly to model the dipolar electrode solvation layer, since we already take into account the crowding of finite-sized solvated ions. Unlike Valette [222], who adjusts R_S for each measurement, we choose a fixed value of $R_S = 1.1$ for all the data, since this parameter should reflect fixed surface profile variations at scales larger than the inner part of the double layer (where ion crowding occurs) and thus should not depend on concentration or voltage. Perhaps more seriously, we assume a constant Stern capacitance C_S for simplicity, in order to highlight what nonlinear trends can be captured by the MPB liquid model alone. This is rather different from the standard fitting procedure in electrochemistry dating back to Grahame [155,227], which essentially defines the compact-layer capacitance empirically to account for all

effects not predicted by the dilute-solution PB model of the diffuse layer.

First, we consider the CS excess chemical potential (Eq. (27)) for a hard-sphere liquid in the general MPB formula for the differential capacitance (Eq. (19)). As shown in Fig. 8, a reasonably good fit is obtained using $C_S = 125 \,\mu\text{F/cm}^2$ and an effective ion diameter of a=4 Å, comparable to the various ion sizes (in particular for K⁺) inferred from completely different measurements. Near the point of zero charge and in dilute solutions (<100 mM), the modified theory reduces to the Gouy-Chapman formula for a dilute solution (Eq. (10)), and we obtain an excellent fit of the data, consistent with volumes of prior work in electrochemistry [155,188,227,228]. At the highest salt concentration ($c_0 = 100 \text{ mM}$), the theory underestimates the capacitance, although this is could be improved by adjusting C_S for each salt concentration, as is commonly done. Of course, it is more interesting for us to focus on the regime of large voltage, where ion crowding occurs in the model. From Fig. 8(a) it is clear that the CS model cannot fit the fairly sudden decay of C_D beyond the maximum, although it predicts the qualitative loss of bulk salt concentration dependence (due to the dominance of near-surface crowding effects, as described above). This is due to the gradual onset of crowding effects for hard spheres in large fields, illustrated earlier in Fig. 7.

Next, we fit Bikerman's MPB model to the same experimental data by fixing the parameters of the surface, $R_{\rm S}=1.1$ and $C_{\rm S}=125~\mu F/{\rm cm}^2$, and varying only the ion-size parameter a. We might expect a worse fit because the model (based on a lattice gas) has less statistical justification in the liquid state, but the results in Fig 8(b) show a significant improvement in fitting the voltage dependence, due to the more sudden onset of steric effects with increasing voltage versus the CS model (Fig. 7). Overall, Bikerman's model provides an impressive fit to the concentration and voltage dependence of $C_{\rm D}$ across the entire experimental range, considering that it has *only one adjustable parameter a* to describe the liquid (and we added two more, $R_{\rm S}$ and $C_{\rm S}$, for the surface).

On the other hand, the excellent fit by Bikerman's model in Fig. 8 (b) is achieved with a surprisingly large value for the effective ion size, $a\!=\!1.1$ nm, at least twice the typical solvated ion sizes in the bulk liquid from Table 2. Interestingly, very similar large values of a result from fitting Bikernan's model to completely different experiments on ACEO pumping by electrode arrays [67], as discussed below. These results may point to the correlation effects at high charge density or other neglected effects (see below), which are fortuitously fitted well by Bikerman's model with an enlarged ion size.

It would be interesting to extend our capacitance analysis to electrolytes with little ion adsorption on Au surfaces [224–226], since gold surfaces are widely used in experimental studies of induced-charge electrokineticphenomena (including most of the entries Table 1). Given the successful fit in Fig. 8(b), it would also be interesting to perform ICEO experiments using silver surfaces and KPF $_6$ solutions or other electrolytes with similar capacitance behavior, showing little surface adsorption of ions. By taking the differential capacitance from fitting independent measurements, one can directly test other assumptions in the model, such as the HS slip formula (or its modifications, derived below).

3.1.6. Dielectric response in a concentrated solution

We close our discussion of mean-field models of ion crowding by briefly considering nonlinear dielectric response. We have already mentioned that Bikerman, in his pioneering paper on effects of finite ion size [59], also modeled the polarization of solvated ions by the local electric field, in terms of induced dipoles. A related effect is the polarization of a Stern monolayer of solvent dipoles on a metal electrode, which plays a major role in classical models of the compact inner layer [188,228]. This approach was extended by Macdonald and Kenkel [87,216,217] to also describe the diffuse part of the double layer by postulating discrete layers of finite-sized dipoles

separating layers of ions, where each layer is treated by a mean-field approximation.

Closer in spirit to the continuous MF-LDA theories of this section, Abrashkin, Andelman and Orland [254] recently derived a "Modified Dipolar PB" equation for a symmetric binary electrolyte by considering an equilibrium lattice gas of bothions and dipoles of (the same) finite size, thus generalizing Bikerman's model (or its many reincarnations cited above, including Borukhov, Andelman, Orland [76]) in a natural way to allow for a variable dipole density. In our notation, their dipolar MPB equation takes the form

$$\epsilon_0 \psi'' + \frac{c_d p_0}{a^3} \left(\frac{\mathcal{G}(p_0 \psi' / kT)}{\mathcal{D}} \right)' = \frac{2c_0 ze}{a^3} \frac{\sinh(ze\psi / kT)}{\mathcal{D}}$$
(30)

where ε_0 is the vacuum permittivity, c_d is the bulk density of dipoles of moment p_0 on a lattice of spacing a given by $c_d + 2c_0 = a^{-3}$, where c_0 is the bulk salt concentration; the second term describes solvent polarization as a generalization of the classical expression for a dilute solution of dipoles (below), where the function

$$\mathcal{G}(\tilde{E}) = \frac{\sinh \tilde{E}}{\tilde{E}} \mathcal{L}(\tilde{E}) = \frac{\cosh \tilde{E}}{\tilde{E}} - \frac{\sinh \tilde{E}}{\tilde{F}^2}$$
 (31)

relates the nonlinear polarization to the Langevin function $\mathcal{L}(x) = \coth(x) - 1/x$, which arises in the limiting probability distribution of a sum of independent, randomly oriented unit vectors (also known as Rayleigh's random walk [255]); the third term is the free charge density, where the familiar PB expression (Eq. (10)) appears in the numerator; the effect of volume constraints enters through a generalized "Bikerman factor".

$$\mathcal{D} = 2c_0 \cosh\left(\frac{ze\psi}{kT}\right) + c_d \frac{\sinh(p_0\psi'/kT)}{p_0\psi'/kT} \tag{32}$$

which rescales both the solvent polarization and the free charge density. In the limit of linear dielectric response, $p_0\psi'/kT \rightarrow 0$, the dipolar MPB Eq. (30) reduces to Bikerman's MPB Eq. (22), where the permittivity has the effective bulk value

$$\varepsilon_{\rm b} = \varepsilon_0 + \frac{c_{\rm d} p_0^2}{3kT}.\tag{33}$$

In the limit of point-like ions and dipoles $a \rightarrow 0$, Eq. (30) reduces to the PB equation with the classical field-dependent permittivity,

$$\varepsilon(E) = \varepsilon_0 + \frac{c_d p_0}{E} \mathcal{G}\left(\frac{p_0 E}{kT}\right) \tag{34}$$

It would be interesting to develop this model further, test it against experiments, and eventually apply it to electrokinetics. In its present form, however, the dipolar MPB theory defies the common wisdom in electrochemistry by predicting a large increase in permittivity in the inner part of the double layer, due to a rise in the dipole density near the surface [254]. Perhaps this discrepancy is due to the breakdown of the LDA [250] already noted above, and different predictions might result from non-local WDA theories with dielectric relaxation [195–197,249].

Based on half a century of fitting experimental capacitance data (with admittedly simple models), electrochemists have come to believe that that the local dielectric constant of an electrolyte is generally *reduced* in the inner part of the double layer, due to the alignment of solvent dipoles in the large local field ("dielectric saturation") as in Eq. (34); more precisely, in aqueous solutions, the compact Stern layer (defined as the inner part of the double layer not described by PB theory) is inferred to have an effective permittivity $\varepsilon_{\rm S}$ smaller than that of bulk water $\varepsilon_{\rm b}$ by roughly an order of magnitude, e.g. reduced from $\varepsilon_{\rm b} = 78\varepsilon_{\rm 0}$ to $\varepsilon_{\rm S} = 6\varepsilon_{\rm 0}$ [155]. This conclusion comes

mostly from fitting compact layer models with nonlinear dielectric response [188,227,228], but also from some models assuming similar nonlinear dielectric properties in the diffuse layer.

Grahame [256] was perhaps the first to analyze the structure of the diffuse layer with a field-dependent permittivity, using PB theory and the empirical form

$$\varepsilon(E) = \varepsilon_{\rm S} + \frac{\varepsilon_{\rm b} - \varepsilon_{\rm S}}{\left(1 + \left(E/E_{\rm s}\right)^2\right)^m} \tag{35}$$

where m is an empirical exponent, conjectured to be in the range 0 < m < 2 to avoid overly sudden onset of dielectric saturation above the characteristic field strength E_s . For any permittivity model such as Eq. (35), where dielectric saturation sets in above a characteristic field strength E_s , the importance of variable permittivity in regions of diffuse charge is measured by the dimensionless parameter

$$\tilde{E}_{s} = \frac{E_{s}}{(kT/ze\lambda_{D})} = E_{s}\sqrt{\frac{\varepsilon_{b}}{2c_{0}kT}} = \sqrt{\frac{p_{s}}{c_{0}kT}}$$
(36)

which compares the critical electric field E_s to the characteristic diffuse-layer field (at low voltage), $E_0 = kT/ze\lambda_D$, where the screening length λ_D is defined using the bulk permittivity ε_b . Equivalently, the dimensionless parameter \tilde{E}_s^2 compares the critical electrostatic pressure for dielectric saturation, $p_s = \frac{1}{2}\varepsilon_b E_s^2$, to the bulk osmotic pressure, c_0kT . For $\tilde{E}_s\gg 1$, the diffuse layer maintains a constant permittivity for typical voltages of order kT/ze.

To study the effects of nonlinear dielectric response in the present context, we extend Grahame's analysis by deriving the differential capacitance of the double layer for any MPB theory with an arbtirary field-dependent permittivity $\varepsilon(E)$. Given the (non-Boltzmann) equilibrium charge density profile $\rho(\psi)$, we use Poisson's equation (in the normal coordinate), $-(\varepsilon\psi')' = \rho(\psi)$, to write $\rho(\psi)\psi' = h(E)E'$, where $E = -\psi'$ and $h(E) = \varepsilon'(E)E^2 + \varepsilon(E)E$. Next, we integrate from the bulk $(\psi = 0, E = 0)$ to the inner edge of the diffuse layer $(\psi = \Psi_D, E = E_D)$ to obtain

$$H(E_{\mathrm{D}}) \equiv \int_{0}^{E_{\mathrm{D}}} h(E) dE = \frac{1}{2} \left(\varepsilon(E_{\mathrm{D}}) E_{\mathrm{D}}^{2} + \int_{0}^{E_{\mathrm{D}}} \varepsilon'(E) E^{2} dE \right)$$

$$= \int_{\Psi_{\mathrm{D}}}^{0} \rho(\psi) d\psi = p_{\mathrm{e}}(\Psi_{\mathrm{D}})$$
(37)

The electrostatic pressure at the surface $p_{\rm e}(\Psi_{\rm D})$ must be nonnegative, as is the function $H(E_{\rm D})$ from its definition since $\varepsilon > 0$. Therefore, there are an even number of nonzero solutions to the algebraic equation $H(E_{\rm D}) = p_{\rm e}(\Psi_{\rm D})$, typically two for a monotonic $\varepsilon(E)$, and we select the physical solution by requiring that $E_{\rm D}$ and $\Psi_{\rm D}$ have the same sign. (It can be shown that a unique solution exists if $h(E)/E = \varepsilon + \varepsilon' E > 0$ for all E.) To derive the differential capacitance $C_{\rm D}(\Psi_{\rm D})$, we integrate Poisson's equation across the diffuse layer (i.e. apply Gauss' law) to obtain the total charge density, $q = -\varepsilon(E_{\rm D})E_{\rm D}$. Inserting $E_{\rm D}(\Psi_{\rm D})$ from Eq. (37), we finally obtain a general formula for the differential capacitance of the diffuse layer,

$$C_{\rm D}(\Psi_{\rm D}) = -\frac{\rho(\Psi_{\rm D})}{H^{-1}(p_{\rm e}(\Psi_{\rm D}))}$$
 (38)

valid for any $\rho(\psi)$ and $\varepsilon(E)$, which reduces to Eq. (19) in the case of a constant permittivity, $\varepsilon = \varepsilon_{\rm b}$.

It is instructive to consider the Grahame's model (Eq. (35)) with $m=\frac{1}{2}$, since it permits an analytical solution for $C_{\rm D}$. In this case, we obtain the function

$$\frac{H(E)}{E_{\rm s}^2} = \frac{1}{2} \varepsilon_{\rm S} \left(\frac{E}{E_{\rm s}}\right)^2 + (\varepsilon_{\rm b} - \varepsilon_{\rm S}) \left[1 - \sqrt{1 + \left(\frac{E}{E_{\rm s}}\right)^2}\right]$$
(39)

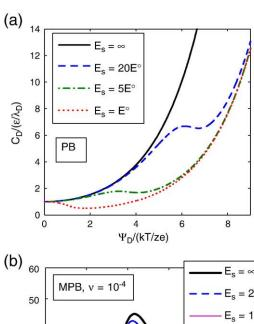
which can be inverted analytically by solving a quadratic equation for E^2 , taking a square root, and choosing the physical solution as

described above. Substitution into Eq. (38) then yields an explicit formula for $C_{\rm D}(\Psi_{\rm D})$ in terms of the charge density $\rho(\Psi_{\rm D})$ and electrostatic pressure $p_{\rm e}(\Psi_{\rm D})$ at the surface, valid for any MPB model with field-dependent permittivity $\varepsilon(E)$. For example, in Bikerman's model, these functions are given by

$$\begin{split} \rho(\psi) &= -\frac{2zec_0\sinh(ze\psi/kT)}{1+2\nu\sinh^2(ze\psi/2kT)} \text{ and } \\ p_e(\psi) &= \frac{c_0kT}{\nu}\text{ln}\bigg[1+2\nu\sinh^2\left(\frac{ze\psi}{2kT}\right)\bigg] \end{split} \tag{40}$$

where PB theory corresponds to the limit $v \rightarrow 0$.

In Fig. 9, we show the effects of dielectric saturation on the diffuse-layer differential capacitance, using our analytical formula for Bikerman's MPB theory. In all cases, the capacitance shows a transition from low-field dependence with $\varepsilon \approx \varepsilon_b$ to a very similar high-field dependence with $\varepsilon \approx \varepsilon_s$, which differs only by a multiplicative factor $\varepsilon_s/\varepsilon_b$. The transition occurs when the electric field strength at the surface reaches E_s . Applying PB theory for low voltages, this happens at a transition voltage of roughly $\tilde{\Psi}_D = ze\Psi_D/kT = 2\sinh^{-1}(\tilde{E}_s/2)$, consistent with the plots in Fig. 9. For PB theory, shown in Fig. 9(a), upon increasing the voltage, dielectric saturation leads to a fairly sudden decrease in C_D , followed by another exponential increase, corresponding to the PB formula (Eq. (10)) with ε_b replaced by ε_s .



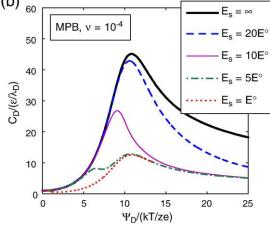


Fig. 9. The effect of dielectric saturation on the differential capacitance of the diffuse layer, given by Eqs. (35), for (a) PB theory ($\nu = 0$) and (b) Bikerman's MPB theory with $\nu = 10^{-4}$. The field-dependent permittivity $\varepsilon(E)$ given by Grahame's model (Eq. (38)–(40)) with m = 1/2. The characteristic field strength for dielectric saturation E_s is scaled

to $E_0/kT = ze\lambda_D$, where $\lambda_D = \sqrt{\epsilon_b kT/2(ze)^2 c_0}$ is the screening length based on the bulk permittivity.

This physical interpretation of dielectric saturation followed by "electro-constriction" is also contained in classical models of the Stern layer, which can lead to excellent fits of capacitance data for interfaces with little surface adsorption, such as NaF at a mercury drop, although only for positive polarization [188,228,257]. Perhaps the asymmetry with negative polarization not captured by PB theory with dielectric saturation, which is also seen in NaF on silver surfaces [222,223], and may be better captured by asymmetric MPB models with different ion sizes. Here, we do not attempt such fitting, but simply discuss our exact result for dielectric saturation in Bikerman's MPB theory with one ion size.

As shown in Fig. 9(b), the shape of the theoretical capacitance curves depends on whether dielectric saturation occurs at lower or higher voltage than ion crowding. If dielectric saturation sets in first, then the transition $\varepsilon_b \to \varepsilon_s$ leads to second small peak at low voltage, separate from the main peak corresponding to ion crowding; if crowding sets in first, then dielectric saturation only causes the capacitance to drop more quickly at higher voltage. Overall, the effect of dielectric saturation is similar to that of increasing the ion size. As noted below and in Ref. [67], this effect may contribute to the artificially large ions sizes inferred from Bikerman's model without dielectric saturation, and allow more realistic, smaller ion sizes to be used.

It is interesting that so much structure in the differential capacitance can be predicted by simple mean-field models of the diffuse layer, without introducing a compact layer with additional parameters to fit large voltage behavior. Indeed, various modified models of the diffuse layer already mimic the formation of a compact layer with increasing voltage, as ions become crowded in an inner condensed layer where the local permittivity drops. The "Stern plane" or "outer Helmholtz plane" effectively expands and contracts in response to the applied voltage, in ways that may be captured by the same continuum equations describing the diffuse layer. Below in Section 4, we will argue that the viscosity increases in the condensed region, and thus the "shear plane" also effectively moves in response to the voltage.

3.2. Implications for nonlinear electrokinetics

The cutoff and eventual decrease of diffuse-layer capacitance at large voltages for blocking surfaces (without Faradaic reactions or adsorption of ions) is robust to variations in the model and has important consequences for nonlinear electrokinetics. Here, we provide two examples of induced-charge electrokinetic phenomena, where any MPB theory with volume constraints is able to correct obvious failures of PB theory. As shown above, dielectric saturation only enhances these effects, but as a first approximation we assume constant permittivity $\varepsilon = \varepsilon_{\rm b}$ in our calculations. This is also consistent with theoretical estimates [63,64] and atomistic simulations [105] (at low voltages), which suggest that dielectric saturation in the diffuse layer is weak compared to other effects. Our results suggest that incorporating crowding effects into the electrokinetic equations may be essential in many other situations in electrolytes or ionic liquids, whenever the voltage or salt concentration is large.

3.2.1. High-frequency flow reversal of AC electro-osmosis

Steric effects on the double-layer capacitance alone suffice to predict high-frequency flow reversal of ACEO pumps, without invoking Faradaic reactions. Representative results are shown in Fig. 10, and the reader is referred to Ref. [67] for a more detailed study. Numerical simulations of a well studied planar pump geometry [34,38,40,41] with the standard model in the linearized low-voltage regime [11,12,35,44] predicts a single peak in flow rate versus frequency at all voltages. If the nonlinear PB capacitance (Eq. (10)) is included [42,43], then the peak is reduced and shifts to much lower frequency (contrary to experiments), due to slower charging dynam-

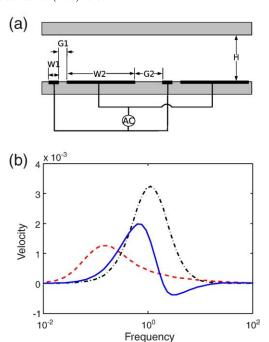


Fig. 10. (a) One period of an asymmetric array of planar microelectrodes in an ACEO pump studied in experiments [34,38,40,41] and simulations with the low-voltage model [34,35,42,44] with $W1=4.2~\mu m$, $W2=25.7~\mu m$, $G1=4.5~\mu m$, and $G2=15.6~\mu m$. (b) The dimensionless flow rate versus frequency for different models. In the low-voltage limit $V\ll kT/e=25~mV$, low-voltage models predict a single peak (black dash-dot line). For a typical experimental voltage, V=100kT/e=2.5~V, PB theory breaks downs and its capacitance (Eq. (10)) shifts the flow to low frequency (red dashed line) and Stern capacitance is needed to prevent the capacitance from diverging. Accounting for steric effects (Eq. (25)) with V=0.01 (solid blue line) reduces the shift and predicts high frequency flow reversal, similar to experiments [38,41]. (For interpretation of the references to color in this figure legend, the reader is referred to the web version of this article.)

ics at large voltage [129,131]. As shown in Fig. 10, the BF capacitance for Bikerman's MPB model of steric effects (Eq. (25)) reduces the peak shift and introduces flow reversal similar to experiments.

This result is the first, and to our knowledge the only, theoretical prediction of high-frequency flow reversal in ACEO. The physical mechanism for flow reversal in our model can be easily understood as follows: At low voltages, the pumping direction is set by the larger electrode, which overcomes a weaker reverse flow driven by the smaller electrode. At large voltages, however, the more highly charged, smaller electrode has its RC charging time reduced by steric effects, so at high frequency it is able to charge more fully in a single AC period and thus pump harder than the larger electrode.

As shown in Fig. 11, the MPB model is able to reproduce experimental data for ACEO pumping of dilute KCl rather well, including the dependence on both voltage and frequency. Through Fig. 11, we compare simulations to experimental data at two different concentrations. In the left column we show the experimental data and on the right we show the corresponding simulations using Bikerman's MPB theory for the double later capacitance. As in experiments, the flow reversal arises at 10-100 kHz frequency and high voltage, without shifting appreciably the main peak below 10 kHz frequency (which is hard to see in experiments at high voltage due to electrolysis). This is all the more remarkable, since the model has only one fitting parameter, the effective ion size a, and does not include any additional Stern-layer capacitance. As seen in Fig. 11(a) and (b), the magnitude of the flow is over-estimated by a roughly a factor of two ($\Lambda \approx 0.4$), but this is much better than in most predictions of the standard model (in Table 1), which fail to predict flow reversal under any circumstances.

In spite of this success, we do not claim a complete understanding of the flow reversal in ACEO. One difficulty with these results is that the M.Z. Bazant et al. / Advances in Colloid and Interface Science 152 (2009) 48-88

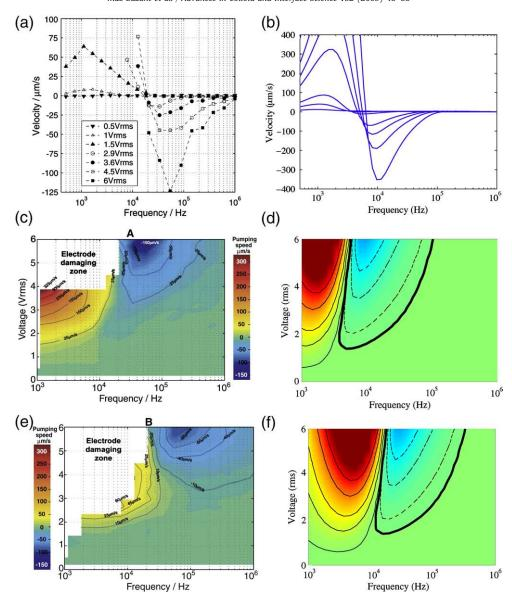


Fig. 11. (a) Velocity of ACEO pumping in 0.1 mM KCl by a planar electrode array around a microfluidic loop versus frequency at different voltages from the experiments of Studer et al. [38]. (b) Simulations by Storey et al. [67] of the same flow using the standard model with Bikerman's MPB theory (Eq. (25)) for the double-layer differential capacitance with only one fitting parameter, a = 4.4 nm or v = 0.01. Countour plots of ACEO pumping velocity contours in frequency-voltage space for (c) 0.1 mM and (e) 1.0 mM KCl from experiments of Studer et al. [38], compared to simulations under the same conditions using Bikerman's MPB theory with v = 0.01 in (d) and (f), respectively. Red indicates forward flow and blue reverse flow. The solid contour lines show positive velocity contour and the dashed show reverse flow. The heavy solid contour is the zero velocity contour in the simulations. (c, e) Reproduced by permission of The Royal Society of Chemistry. (For interpretation of the references to color in this figure legend, the reader is referred to the web version of this article.)

effective ion size in Bikerman's model needed to fit the data is unrealistically large. For the simulations to reproduce the experiments we seem to typically require v = 0.001-0.01, which implies an overly small bulk ion spacing $l_0 = (2c_0)^{-1/3} = v^{-1/3}a$, or overly large ion size a. For example, for the $c_0 = 0.1$ mM KCl data shown in Fig. 11(a) and (b), we use a = 4.4 nm in the model, which is clearly unphysical. As noted above and shown in Fig. 7, this can be attributed at least in part to the significant under-estimation of the steric effects in a liquid by the simple lattice approximation behind Bikerman's model.

Indeed, hard-sphere liquid models tend to improve the agreement between the simulation and the experiment, and this increases our confidence in the physical mechanism of ion crowding at large voltage. Using the CS MPB model for monodisperse charged hard spheres in the same simulations of ACEO pumping allows a smaller value of the ion size. For example, the 0.1 mM KCl shown in Fig. 11(a) can be fit by using a = 2.2 nm (instead of 4.4 nm for Bikerman), and the magnitude of the velocity also gets closer to the experimental data ($\Lambda \approx 0.7$). Assuming a reduced permittivity in the condensed layer could further

yield $a \approx 1$ nm (≈ 10 atomic diameters) [67]. This value is more realistic but still considerably larger than the bulk hydrated ion sizes in KCl and NaCl. For the commonly used electrolytes in ICEO experiments (see Table 1), the cation-anion radial distribution function from neutron scattering exhibits a sharp hard-sphere-like first peak at 3 Å, although the water structure is strongly perturbed out to the second neighbor shell (up to 1 nm), as if under electrostriction. Anion-anion correlations are longer ranged and softer, with peaks at 5 Å and 7 Å, but unfortunately such data are not available for crowded like charges within the double layer at high voltage. Perhaps under such conditions the effective hard-sphere radius grows due to strong correlations, beyond the mean-field approximation.

We have already noted that similar over-sized ionic sizes are needed to fit electrochemical capacitance data with MPB models. (See Fig. 8, where $a=1.1~\mathrm{nm}$ in Bikerman's model yields an excellent fit of capacitance data for KPF₆[Ag.) In the case of hard-sphere MPB models, DiCaprio et al. have likewise concluded that, in spite of good qualitative predictions, effective sphere radii over 1.2 nm are required to

fit capacitance data [192]. The fact that we reach similar conclusions in the completely different context of ACEO pumping suggests that various neglected effects, in addition to dielectric saturation (Section 3.1.6), may be extending the apparent scale for crowding effects in MPB models, as discussed below.

Along with overly large ion sizes, another difficulty is that the simulated results in Fig. 11(d) and (f), are reproducing data from two different concentrations using the same value of $\nu = 0.01$ in Bikerman's MPB theory. Since the concentration varies between the two experiments by a factor of 10, the simulations are using different values of the ion size, a: 4.4 nm at 0.1 mM and 2 nm at 1 mM. Physically, it would make sense to use the same ion size in the model regardless of concentration. If we use the same ion size to fit data from both concentrations, the comparison worsens significantly, representing one of the key difficulties of fitting model to experimental data.

The simple steric models (without dielectric saturation) can thus provide good qualitative agreement between the measured and predicted frequency responses. However, they cannot predict the proper frequency response as we change concentration and hold the ion size fixed. In the model calculations, the frequency response at high voltage always shows regions of forward and reverse flow. As concentration changes, features in the modeled frequency response (e.g. forward and reverse peaks, crossover frequency) shift along the frequency axis as the RC charging time changes with concentration. Since the capacitance of the double layer is insensitive to bulk concentration at high voltage (see Fig. 6), the RC charging time depends on concentration through the bulk resistance. Thus the location of peaks on the frequency response should vary approximately linearly with concentration; experiments at high voltage indicate a much weaker dependence. The difficulty in matching the frequency response of the experiments to the simulations may be due to the neglect of Faradaic reactions and other effects discussed below.

At least at a qualitative level, changes in the double-layer charging time due to crowding effects likely also play a role in the sensitivity of ACEO flow to the solution chemistry. For example, flow reversal in our models is related to an ion-specific scale for crowding effects. In cases of asymmetric electrolytes, there may also be two different frequency responses at large voltages, one for positive and another for negative charging of the double layer. Perhaps this effect is responsible for the double-peaked frequency spectrum of ACEO pumping in water with non-planar electrodes at high voltage [40]. In multicomponent electrolytes, the situation is even more complicated, since large voltages can induce segregation of different counterions, opposite to the PB predictions, e.g. with smaller ions condensing closest to the surface, even if the larger ions have high bulk concentration or carry more charge. These effects can be predicted by multi-component hard-sphere MPB models [62,192,193] consistent with x-ray reflectivity measurements on mixed double layers [258,259], so there is hope that applying such models in our weakly nonlinear formalism for ACEO may also be fruitful.

3.2.2. Field-dependent electrophoretic mobility

In the classical theory of electrophoresis [6,8], the electrophoretic mobility $b_{\rm ep}$ of a homogeneous particle with thin double layers is a material constant, given by the Smoluchowski's formula,

$$b_{\rm ep} = b = \frac{\varepsilon_{\rm b} \zeta}{\eta_{\rm b}}. \tag{41}$$

In particular, the electrophoretic mobility does not depend on the background field $E_{\rm b}$ or the shape or size of the particle. These are partly consequences of the assumption of fixed surface charge, or constant zeta potential. For polarizable particles, the theory must be modified to account for ICEO flows [19], which produce a shape-sensitive ICEP velocity scaling as $U \propto \varepsilon_{\rm b} R E_{\rm b}^2/\eta_{\rm b}$, where R is the particle size [15,23,24]. Transverse ICEP of metallo-dielectric Janus particles in

AC fields has recently been observed in experiments [25] up to fairly large induced double-layer voltages $E_bR \approx 15kT/e$.

ICEP theories aimed at AC fields tend to assume zero total charge, but ICEO flows can also alter the DC electrophoretic mobility of a charged, polarizable particle. In the limit of weak fields $E_{\rm b} \ll kT/eR$, A. S. Dukhin first showed that an ideally polarizable sphere with equilibrium zeta potential ζ_0 and radius R has a field-dependent electrophoretic mobility,

$$b_{\rm ep}(E_{\rm b}) \sim \frac{\varepsilon_{\rm b}}{\eta_{\rm b}} \left(\zeta_0 - \frac{3}{8} \frac{C'_{\rm D}(\zeta_0)}{C_{\rm D}(\zeta_0)} (E_{\rm b}R)^2 + \dots \right)$$
 (42)

if the diffuse-layer differential capacitance is voltage dependent [65]. (Note that field-depedent mobility is a general phenomenon [66] that can also arise for fixed-charge particles due to surface conduction [111] or convection [110].) This general correction has only been applied in the context of PB theory, Eq. (10), which predicts decreased mobility, $\Delta b_{\rm ep} < 0$ since ${\rm d} C_{\rm D}/{\rm d} \psi > 0$ for $\zeta_0 > 0$. It has also recently been derived as the small field limit of a general PB analysis for thin double layers by Yariv [145].

The basic physics of this nonlinear effect is illustrated in Fig. 12(a–b). If the double-layer voltage varies enough to cause spatial variations in its differential capacitance, then counterions aggregate with varying density (per area) around the surface of the particle upon polarization by the applied field, and this nonlinearity breaks symmetry in polarity with respect to the mean voltage. For example, if the positively charged part of the diffuse layer (relative to the mean charge) is less dense (e.g. due to larger or less charged cations than anions), it will cover more of the surface than the negatively charged part; cations are then more likely to dominate in regions of large tangential field near the equator and thus make an enhanced contribution to the electrophoretic mobility of the particle, regardless of its true surface charge. Other effects can also be important (see below), but this one is particularly sensitive to MPB models for the double layer.

Dukhin's formula (Eq. (42)) can be derived from the general weakly nonlinear formalism of Refs. [19,23] for ideally polarizable particles with thin double layers (yielding the same result as Ref. [65]). In the low-frequency or DC limit, the background field $E_{\rm b}$ causes a nonuniform polarization of the double layer around the particle to screen the bulk electric field ${\rm E}=-\nabla\phi$, which thus solves the Laplace's equation $\nabla^2\phi=0$ with the effective boundary condition, $\hat{n}\cdot{\rm E}=0$. If we let ϕ_0 denote the *induced* potential of the particle, relative to the background applied potential, then $\Delta\phi(r)=\phi_0-\phi(r)$ is the nonuniform voltage across the double layer, which enters the electrosmotic slip formula, either the HS formula (Eq. (5)) or one of its generalizations below. For a sphere with HS slip, the electrophoretic mobility is simply $b_{\rm ep}=\varepsilon_{\rm b}\phi_0/\eta_{\rm b}$.

The crucial step is to determine the particle's potential ϕ_0 , after polarization of the double layers, which generally differs from its initial equilibrium value, ζ_0 , due to nonlinearity of the charging process. (This phenomenon, first noted by Dukhin [65], was overlooked in recent ICEO papers [15,16,23,24].) Using the mathematical formalism of Ref. [23], the potential of the particle must adjust to maintain the same total charge Q, which can be related to the differential capacitance of the double layer as follows:

$$Q = \oint \left(\int_0^{\zeta_0} C_D(\psi) d\psi \right) dA = \oint \left(\int_0^{\phi_0 - \phi(r)} C_D(\psi) d\psi \right) dA, \tag{43}$$

for a given initial zeta potential ζ_0 , bulk polarization $\phi(r)$, and (total) double layer differential capacitance, $C_D(\psi)$. For simplicity, we assume the diffuse layer carries all the double-layer voltage, but a compact Stern layer can be easily included in Eq. (43) by replacing $\Delta \phi$ with $\Delta \phi/(1+\delta)$. Regardless of the particle shape, the assumption of a uniform, constant C_D implies $\phi_0 = \zeta_0 = Q/(C_D A)$ (where A is the surface area), and thus no impact of polarization on the electrophoretic mobility in the case of a

M.Z. Bazant et al. / Advances in Colloid and Interface Science 152 (2009) 48-88

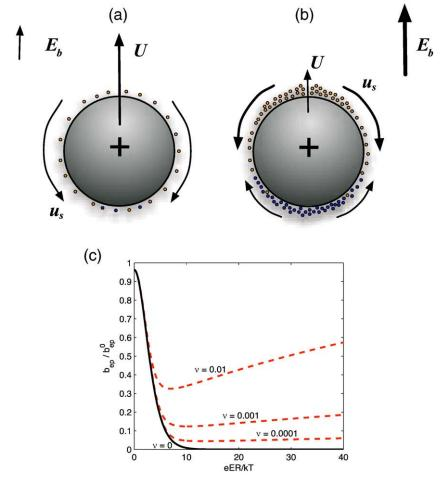


Fig. 12. Field-depenent electrophoretic velocity U of an ideally polarizable, charged sphere of radius R with thin double layers in a background field E_b . (a) In small fields, the mobility $b_{\rm ep} = U/E_b$ is set by the uniformly distributed double-layer charge. (b) In large fields, $E_b \gg kT/eR$, the dipolar induced charge overwhelms the pre-existing charge and alters $b_{\rm ep}$, if cations and anions do not condense at the same density and must redistribute to conserve total charge. (c) In PB theory, the unphysical collapse of point-like ions to the surface causes exponential decay of $b_{\rm ep}(E_b)$ via Eq. (44); finite-size effects in Bikerman's MPB model (Fig. 5) prevent this decay and lead to the opposite trend: increase of mobility in large fields via Eq. (47).

sphere [23]. With a nonlinear differential capacitance, however, Eq. (43) is a nonlinear algebraic equation for ϕ_0 , and thus $b_{\rm ep}$, in terms of ζ_0 and $E_{\rm b}$. In the geometry of a sphere, Dukhin's formula (Eq. (42)) can be derived by asymptotic analysis in the limit of small fields, $E_{\rm b} \ll kT/eR$ for any choice of $C_{\rm D}(\psi)$ [19], and for some models exact solutions and the large-field limit can also be derived [260].

Using this mathematical formalism with our MPB models, we predict that steric effects in the electrolyte can significantly influence the mobility of polarizable particles in large applied fields and/or highly concentrated solutions. Here, we focus on new qualitative phenomena predicted by the theory. (More details can be found in Ref. [260].) From Fig. 5 and Eq. (25), we see that the mobility of a highly charged particle $|\zeta_0| \gg kT/e$ can increase with the field squared in Dukhin's formula (Eq. (42)) since $\mathrm{d}C_\mathrm{D}/\mathrm{d}\psi < 0$, which is the opposite prediction of PB theory. The mobility is also clearly sensitive to the ionic species through C_D .

The discrepancy with PB theory becomes more dramatic in a large applied field, $E_b \gg kT/eR$, even if the particle is not highly charged $|\zeta_0| \approx kT/e$. Previous authors have only considered weak fields [65,66], so it was apparently not noticed until Refs. [145,260] that PB theory (Eq. (10)) leads to a surprising prediction, shown in Fig. 12(c): The mobility of a charged, ideally polarizable, spherical particle vanishes exponentially in the limit $E_b \gg kT/eR$ (=100 V/cm for R = 2.5 μ m),

$$b_{\rm ep}^{\rm PB} \sim \frac{3\varepsilon_{\rm b}}{\eta_{\rm b}} \sinh\left(\frac{ze\zeta_{\rm 0}}{2kT}\right) E_{\rm b} R e^{-3zeE_{\rm b}R/4kT},\tag{44}$$

which is the large-voltage limit of an exact solution for the ICEP mobility of an ideally polarizable sphere with thin double layers in PB theory.

$$b_{\rm ep}^{\rm PB} = 2\frac{kT}{ze} \sinh^{-1} \left[\frac{3zeE_{\rm b}R}{4kT} \frac{\sinh(ze\zeta_0/2kT)}{\sinh(3zeE_{\rm b}R/4kT)} \right] \tag{45}$$

The mechanism for this seemingly unphysical effect is the massive overcharging of the diffuse layer in PB theory at large voltages in Fig. 5(b), which causes the anti-symmetric induced charge (not causing motion) to overwhelm the symmetric pre-existing charge (giving rise to mobility). We view this prediction as another failure of the PB theory, since we are not aware of any evidence that polarizable particles lose their electrophoretic mobility so strongly in such fields, which are routinely applied in electrophoresis experiments. (Note that kT/eR = 100 V/cm for a 5 μ m diameter particle at room temperature.) The PB prediction of vanishing mobility is closely tied to the unphysical pile-up of point-like ions near a highly charged surface in PB theory.

Indeed, the situation is completely different and more physically reasonable in any mean-field theory with finite-sized ions, regardless of the model. Using our general MPB formula (Eq. (19)), the mobility in large fields $E_b \gg kT/eR$ can be expressed as

$$b_{\rm ep} \sim \frac{3\varepsilon_{\rm b} E_{\rm b} Rq(\zeta_0)}{2\eta_{\rm b} q(\frac{3}{2}E_{\rm b}R)} \tag{46}$$

68

and typically grows as $b_{\rm ep}^{\rm ep} \propto \sqrt{E_{\rm b}}$. For example, in Bikerman's model the BF formula (Eq. (25)) yields

$$b_{\rm ep}^{\nu} \sim \frac{\varepsilon_{\rm b}}{\eta_{\rm b}} \sqrt{\frac{3\nu kTE_{\rm b}R}{4ze}}. \tag{47}$$

As shown in Fig. 12(c), the mobility $b_{\rm ep}^{\rm v}$ rapidly decreases in weak electric fields until the PB theory breaks down, and then gradually increases in larger fields [260]. Physically, steric effects prevent overcharging of the double layer in the PB theory, thus preserving the asymmetry of the initial charge distribution.

A related general consequence is that asymmetry in the electrolyte, e.g. ions of different effective sizes, can affect a particle's electrophoretic mobility. Remarkably, an uncharged particle can acquire a nonzero mobility in an asymmetric electrolyte in a large applied field ($\zeta_0 = 0$ but $b_{\rm ep} \neq 0$). An asymmetric field-dependence of the double-layer capacitance is enough to predict such exotic effects on very general grounds.

As a first approximation for the weakly nonlinear regime using MPB theory, we simply postulate two different (homogeneous) ion sizes a_{\pm} for positive and negative polarization of the diffuse layer,

$$C_{\mathrm{D}}(\Psi_{\mathrm{D}}) = \begin{cases} C_{\mathrm{D}}(\Psi_{\mathrm{D}}; \nu = \nu^{+}) & \text{for } \Psi_{\mathrm{D}} > 0 \\ C_{\mathrm{D}}(\Psi_{\mathrm{D}}; \nu = \nu^{-}) & \text{for } \Psi_{\mathrm{D}} < 0 \end{cases}$$
(48)

where $\nu^{\pm}=2a_{\pm}^{3}c_{0}$ (or Φ^{\pm} for hard sphere models). This may seem like a crude approximation, but it is quite accurate for a binary electrolyte at large voltages since the diffuse layer mostly contains counterions of one sign; at low voltages, where all species are present in a dilute mixture, the ion sizes play no role. Inserting Eq. (48) into Eq. (43) yields the results shown in Fig. 13 for the (weakly nonlinear) mobility of a charged, ideally polarizable sphere in a DC field. Interestingly, at large voltages, positive or negative, the mobility tends to a |E| scaling, set by the ratio a_{+}/a_{-} , independent of the total charge of the particle Q. We also see that an uncharged particle with Q=0 can still have a nonzero mobility, once nonlinear charging of the double layers sets in.

We stress that all the calculations of this paper consider the weakly nonlinear limit of thin double layers, where the bulk concentration remains uniform and surface conduction is neglected. As such, the trends we predict for PB and MPB models are meaningful at moderate voltages, but may need to be significantly modified at large voltages for strongly nonlinear dynamics. Moreover, even in the weakly nonlinear regime, we will now argue that at least one more physical important effect may need to be considered.

4. Viscoelectric effect in a concentrated solution

4.1. Mean-field local-density theories

4.1.1. Modified Helmholtz-Smoluchowski slip formulae

There is a considerable literature on electrokinetic phenomena at highly charged surfaces with large (but constant) zeta potential [5,6,10,112,113]. In this context, it is well known that the linear electrophoretic mobility departs from Smoluchowski's formula at large surface potentials, $\Psi \! > \! \Psi_c$, and decreases at large voltage, due to effects of surface conduction (large Dukhin number). Using the PB theory for thin double layers, Dukhin and Semenikhin [112] derived a formula for the electrophoretic mobility of a highly charged, non-polarizable sphere, which was famously verified by O'Brien and White [261] via numerical solutions of the full electrokinetic equations for a dilute solution. This established the mathematical validity of the formula, but in this article we are questioning the *physical validity* of the underlying equations at large induced voltages and/or high salt concentrations.

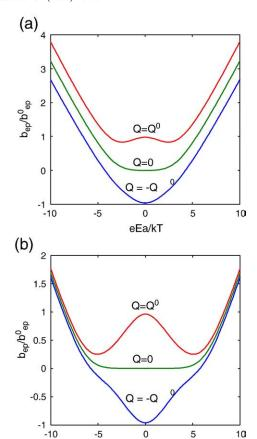


Fig. 13. Electrophoretic mobility $b_{\rm ep}$ of an ideally polarizable sphere of total charge Q in an asymmetric binary z: z electrolyte, scaled to $b_{\rm ep}^0 = \varepsilon_{\rm b}kT/ze\eta_{\rm b}$, in the weakly nonlinear limit of thin double layers. The case of an uncharged particle Q=0 is compared to those of total charge $Q=\pm Q^0$ where $Q^0=\varepsilon_{\rm b}kT/ze\lambda_{\rm D}$. Using the approximation (Eq. (48)), the mobility is calculated with Bikerman's MPB model (Eq. (25)) for an effective volume ratio $(a_-/a_+)^3=10$ in two cases: (a) high salt concentration with $\nu_-=0.1$ and $\nu_+=0.01$ and (b) moderate salt concentration with $\nu_-=10^{-3}$ and $\nu_+=10^{-4}$. At small electric fields and/or low salt concentrations, the size asymmetry is irrelevant, and the predictions of PB theory from Fig. 12 are apparent; at large fields and/or low concentrations, the particle acquires an apparent positive charge, due to the covering of more of the particle's area by the larger cations, regardless of its true surface charge.

eEa/kT

As described in Section 2, recent experiments on induced-charge electrokinetic phenomena reveal a strong decay of electro-osmotic mobility with increasing salt concentration at highly charged surfaces, which cannot be explained by the standard model, based on the HS formula (Eq. (5)), even if corrected for strongly nonlinear effects perturbing the salt concentration. Continuum electrohydrodynamics, however, does not require the HS formula, even for thin double layers, but instead provides a general expression for the electro-osmotic mobility [6],

$$b = \int_0^{\Psi_D} \frac{\varepsilon}{\eta} d\Psi \tag{49}$$

as an integral over the potential difference Ψ entering the diffuse layer from the bulk. This allows us to derive "modified Helmholtz–Smoluchowski" (MHS) formulae for $b(\Psi_{\rm D},\,c_0,\,\ldots)$ based on general microscopic electrokinetic equations.

The standard way to interpret electrokinetic measurements is in terms of the effective zeta potential,

$$\zeta_{\text{eff}} = \frac{b\eta_b}{\epsilon_b},$$
 (50)

but we view this as simply a measure of flow generated in units of voltage, and not a physically meaningful electrostatic potential. One can also use the PB theory for the hypothetical "mobile" part of the double layer to express the mobility in terms of an effective "electrokinetic charge" [6,10], e.g. using the Gouy–Chapman solution for a symmetric binary electrolyte,

$$q_{\rm ek} = 2\lambda_{\rm D} zec_0 \sinh\left(\frac{ze\zeta_{\rm eff}}{2kT}\right) \tag{51}$$

which measures the observed flow in units of charge.

It is well known that the classical theory tends to overpredict experimentally inferred zeta potentials $(|\zeta_{\rm eff}| < |\Psi_{\rm D}| \text{ or } |q_{\rm ek}| < |q|)$, and the discrepancy is often interpreted in terms of a "slip plane" or "shear plane" separated from the surface by a molecular distance $d \ge 0$, where the no-slip boundary condition is applied [10,262]. If the low-voltage theory with $\varepsilon = \varepsilon_{\rm b}$ and $\eta = \eta_{\rm b}$ is applied beyond this point, then $\zeta_{\rm eff}$ acquires physical meaning, as the potential of the slip plane relative to the bulk. Behind the slip plane, the fluid is assumed to be "stagnant" with effectively infinite viscosity, although it may still have finite ionic surface conductivity [10].

As in the case of effective hydrodynamic slip (d < 0) over hydrophobic surfaces [263,264] the slip-plane concept, although useful, obscures the true physics of the interface. In particular, it has limited applicability to nonlinear electrokinetic phenomena, where the double layer responds non-uniformly to a large, time-dependent applied voltage. We have already argued this leads to significant changes in the structure of the double layer, and clearly it must also have an impact on its rheology. Without microscopic models of how *local* physical properties, such as viscosity and permittivity, depend on local variables, such as ion densities or electric field, it is impossible to predict how the effective electro-osmotic slip depends on the *global* double-layer voltage or bulk salt concentration. This is also true in complicated geometries, such as nanochannels or porous structures, where the concept of a flat "slip plane" is not realistic.

4.1.2. The viscoelectric effect

Based on Eq. (49), there are good reasons to expect reduced mobility at large voltage, $|\Psi_D|>\Psi_c$, compared to the HS formula, $\zeta_{\rm eff}=\Psi_D$, based only on field-dependent properties of a polar solvent [6]. As discussed in Section 3.1.6, large normal electric fields in a highly charged double layer can decrease the permittivity by aligning the solvent dipoles ("dielectric saturation"). The local viscosity can also increase [251,265], through viscoelectric thickening of a dipolar liquid with polarization transverse to the shear direction.

Long ago, Lyklema and Overbeek [63,64] (LO) proposed the first (and to date, perhaps the only) microscopic electro-rheological model leading to an MHS slip formula. They focused on the viscoelectric effect in water, which they estimated to be more important than dielectric saturation for electrokinetics (consistent with recent atomistic simulations [105], albeit at low voltage). Physically, they argued that, for typical electric fields in aqueous double layers, dielectric saturation interferes more with the strongly cooperative rearrangements involved in viscous flow than the weakly correlated dipole alignments contributing to reduced permittivity. To model the viscoelectric effect, LO assumed a field-squared viscosity increase in PB theory,

$$\eta = \eta_b (1 + fE^2), \tag{52}$$

and were able to integrate Eq. (49) to obtain an analytical (although cumbersome) MHS formula. Physically, their model predicts that b saturates to a constant value at large $|\Psi_D|$, which decays with increasing c_0 . The saturation in the LO model, however, is tied to the unphysical divergence of the counterion concentration (and thus E) in

PB theory, and thus should be revisited with volume constraints and other effects.

It is straightforward to use the LO postulate (Eq. (52)) for the viscoelectric effect in our modified PB models to obtain corresponding MHS slip relations, although the integration of Eq. (49) cannot be done analytically. Numerical results for a typical case are shown in Fig. 14, using the value $f = 10^{-15} \text{m}^2 \text{V}^{-2}$ suggested by LO for water [63,64]. It is interesting to note that this choice makes all three models of double layer structure, PB, Bikerman MPB, and CS MPB, yield very similar electro-osmotic mobility versus voltage, in spite of completely different ion density profiles. The reason is that the viscoelectric effect sets in so quickly with increasing voltage that the shear plane is effectively still in the dilute, outer part of the diffuse layer, where all theories reduce to PB. Indeed, as shown in the figure, more differences become apparent we if choose a smaller value, $f = 10^{-17} \text{m}^2 \text{V}^{-2}$. The reduction in normal electric field due to crowding-induced expansion of the inner diffuse layer leads to slower saturation of $\zeta_{\rm eff}$ compared to PB theory, especially in the CS MPB model, since it has stronger steric effects than the Bikerman MPB model.

What this exercise shows is that the inner part of a highly charged double layer is effectively frozen by field-dependent viscosity in a similar way regardless of the model for the diffuse-charge profile. The LO model attributes this effect entirely to the solvent (water), independent of the local diffuse charge density or ionic currents, but this hypothesis does not seem entirely satisfactory. An implication is that water is effectively immobilized within a few molecular layers of the surface near a charged surface, even if there is no added salt. This effect seems to contradict recent experimental and theoretical literature on hydrodynamic slip [1,263,264,266] which has shown that shear flow in water persists down to the atomic scale with a noslip boundary condition for smooth hydrophilic surfaces and with significant slip lengths (up to tens of nanometers) on hydrophobic surfaces [267-269]. If the viscosity is a property of pure water (as opposed to the local electrolytic solution), then the field dependence should also be observable in the bulk, but we are not aware of any experiments or simulations showing that bulkde-ionized water becomes rigid in fields larger than $f^{-1}\!=\!30\mathrm{V}/\mu\mathrm{m}$. Of course, it is hard to apply such fields in the bulk at low frequency, due to capacitive screening by the double layers and Faradaic reactions, but the LO model is time-independent and should also apply at high frequency where these effects are reduced.

Molecular dynamics (MD) simulations of electrokinetic phenomena in nanochannels generally imply a local viscosity increase close to

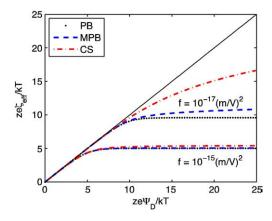


Fig. 14. Modified Helmholtz–Smoluchowski (MHS) slip formulae assuming a charge-independent viscoelectric effect in the polar solvent Eq. (52). This example assumes a bulk concentration $c_0 = 1$ mM of z:z electrolyte using different models of double-layer structure. The Lyklema–Overbeek (LO) model, based on Poisson–Boltzmann (PB) theory of point-like ions, is compared to MHS slip with the Bikerman (MPB) and Carnahan–Starling (CS) modified PB theories, using an effective ion size of a = 4 Å. The viscoelectric coefficient is set to the value $f = 10^{-15}$ m 2 V $^{-2}$ suggested by LO for water as well as a smaller value $f = 10^{-17}$ m 2 V $^{-2}$, which reduces the viscoelectric effect.

a charged surface, although its origin and mathematical description are not well understood. An early MD simulation of Lyklema et al. [104] showed a stagnant monolayer of water, which could pass ions freely, with a surface conductivity comparable to the bulk, but subsequent MD simulations of electro-osmosis have shown motion of the liquid (both ions and solvent) down to the atomic scale near the wall [105–109,194,270], albeit with an apparent viscosity often smoothly increasing across the closest molecular layers. We are not aware of any MD simulations of electro-osmosis in a large transverse voltage ($\gg kT/e$), but it seems that the presence of crowded counterions near the surface (described in Section 3) must affect the apparent viscosity, since the liquid no longer resembles the pure bulk solvent.

4.1.3. Charge-induced thickening

A natural physical hypothesis, sketched in Fig. 15, is that the crowding of counterions in a highly charged diffuse layer increases the local viscosity, not only through the viscoelectric effect of the bare solvent, but also through the presence of a large volume fraction of likecharged ions compressed against the surface. For now, we neglect explicit field dependence, such as Eq. (52), to focus on effects of large charge density. In a very crude attempt at a model, we consider an electrolyte with solvated ions of finite size and postulate that ε/η diverges as a power law,

$$\frac{\epsilon}{\eta} = \frac{\epsilon_b}{\eta_b} \left[1 - \left(\frac{|\rho|}{\rho_j^{\pm}} \right)^{\alpha} \right]^{\beta} \tag{53}$$

as the local charge density approaches a critical value, ρ_j^\pm , which generally must depend on the polarity $\mathrm{sign}(\rho) = \pm$ in an asymmetric electrolyte.

A natural choice is to postulate diverging viscosity ("jamming") at the steric limit, $\rho_j = \rho_{\max}^{\pm} = |z_{\pm}|ec_{\max}^{\pm}$. In that case, similar exponents α and β controlling the singularity also arise in the rheology of dense granular materials [271]. If we also assume $\alpha = \beta = 1$, then there are no new fitting parameters,

$$\frac{\varepsilon}{\eta} = \frac{\varepsilon_b}{\eta_b} \left(1 - \frac{|\rho|}{\rho_{\text{max}}^{\pm}} \right) \tag{54}$$

since the steric constraints $\rho_{\rm max}^\pm$ come from the MPB model. In our original letter [57], we considered only this postulate with Bikerman's model for steric effects and thus assumed an even simpler form,

$$\frac{\varepsilon}{\eta} = \frac{\varepsilon_{\rm b}}{\eta_{\rm b}} \left(1 - \frac{a^3 |\rho|}{ze} \right) \tag{55}$$

The resulting electrokinetic model is extremely simple in that it only involves one parameter beyond dilute-solution theory, the effective ion size, *a.* As such, it lacks flexibility to fit multiple sets of experimental data, but we will use it in our analytical calculations below to further understand the general consequences of steric constraints.

The general model (Eq. (53)) also allows for other types of behavior. With $\rho_j^\pm > \rho_{\rm max}^\pm$, there is a finite maximum viscosity in the condensed layer, or effectively some flow behind the slip plane. With $\rho_j^\pm < \rho_{\rm max}^\pm$, the model postulates flow arrest at high charge density before the close-packing limit is reached (and $\eta = \infty$ for $|\rho| > \rho_j^\pm$). The new parameters ρ_j^\pm , α and β allow some flexibility to fit experiments or simulations, in addition to the ion sizes a_\pm from the MPB models above.

The arbitrary choice (Eq. (53)) is motivated by a number of possible physical effects:

 Jamming against a surface. In a bulk colloid [7], the maximum density corresponds to random close packing at the jamming point [272], where the shear modulus becomes finite [273], diffusivity vanishes [274–276] and the viscosity diverges [271]. Molecular dynamics

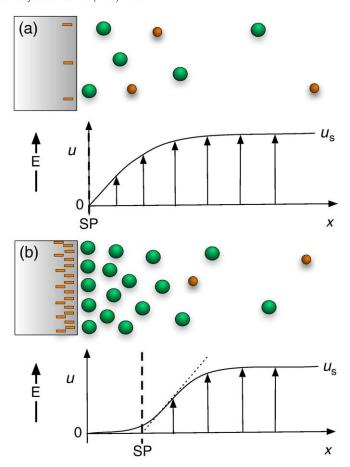


Fig. 15. Sketches of finite-sized hydrated ions near a polarizable surface as in Fig. 4, showing the solution velocity u profile in response to a tangential electric field. (a) At small induced voltages, the no-slip boundary condition holds at the surface, and the effective electro-osmotic slip u_s builds up exponentially across the diffuse layer. (b) At large voltages, crowding of hydrated ions increases the viscosity of the condensed layer, and the apparent slip plane "SP" (dashed line) moves away from the surface with increasing voltage.

simulations of soft disks in a periodic box have recently established a viscosity divergence of the form Eq. (53) with $\alpha = 1$ and $\beta = 1.7$ [271]. In an electrolyte, strong electrostatic compression of solvated counterions against a (typically rough) surface may cause some transient local jamming of the condensed layer, and thus increased viscosity (and decreased mobility of individual ions) at high charge density.

- Electrostatic correlations. Condensed counterions at large voltages ressemble a Wigner crystal [277,278] (or glass) of like charges. Discrete Coulomb interactions [187,189,279] may contribute to increased viscosity, e.g. through the attraction between a displaced ion and its "correlation hole", which effectively carries an opposite charge. (See Fig. 16.) We are not aware of attempts to predict the rheological response of sheared Wigner crystals or glasses, let alone discrete, correlated counterion layers, but we expect that electrostatic correlations will generally contribute to charge-induced thickening in electrolytes and ionic liquids.
- Solvent effects. Several molecular dynamics simulations of linear electro-osmosis (at low voltages) have inferred $\approx 5\times$ greater viscosity within 1 nm of a flat surface [105,106], which grows with surface charge [270] and surface roughness [280] (but decreases with hydrophobicity [108]). Dielectric saturation near a highly charged surface (Section 3.1.6) reduces the electro-osmotic mobility by lowering ε , but the aligning of dipoles leads to collective interactions that can also increase η , i.e. the classical viscoelectric effect, at even lower fields [63]. In the presence of crowded, like-

M.Z. Bazant et al. / Advances in Colloid and Interface Science 152 (2009) 48-88

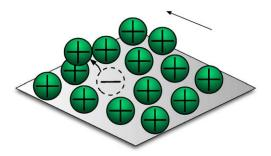


Fig. 16. Sketch of a physical mechanism for charge-induced thickening due to electrostatic correlations. A condensed layer of solvated counterions (spheres) is confined against a highly charged surface by the normal electric field. Shear of the fluid (arrow) causes an ion to leave its local equilibrium position in a Wigner-like crystal of like charges, but its motion is inhibited by a strong attraction back to its oppositely charged "correlation hole" (dashed).

charged counterions, frustrated solvation shells and confined hydrogen-bond networks in water may further increase η . The latter effect may be related to local electrostriction, which compresses the second hydration shell around certain cations (K⁺ and Na⁺, also used in ICEO experiments, Table 1) [182].

Of course, this electrohydrodynamic model is rather simple. In general, we expect that ε and η will depend independently on both the local field E and the solution composition. We have already mentioned the different physical effects affecting ε and η in a pure dipolar solvent, and the situation only becomes more complicated with large ion densities. In order to model general phenomena such as diffusio-osmosis or surface conduction, it is necessary to provide separate functional forms for ε and η , since these variables no longer only appear as the ratio ε/η . In that case, we would propose viewing Eq. (53) as a model for η with $\varepsilon = \varepsilon_b$ fixed, since molecular dynamics simulations of electro-osmosis predict smaller changes in permittivity than in viscosity near a charged surface, even within a few molecular diameters [105,106]. This is also analytically convenient because variable ε is a major complication in MPB models, although progress can be made as shown in Section 3.1.6. Finally, our neglect of explicit field-dependence such as Eq. (52), in favor of charge-density dependence (which is more closely related to our modeling of crowding effects), does not affect the modeling of quasi-equilibrium double layers, since the dominant normal field can be expressed in terms of the charge-density, and vice versa, in any MPB model. In more general models, however, it may be important to also include a field-dependent viscoelectric effect.

Our basic picture of charge-induced thickening is consistent with prior models for the increase of viscosity with salt concentration in neutral bulk solutions [251,253,265]. Traditionally, the viscosity of electrolytes has been described empirically using the Dole-Jones correlations [281–283], but more recent theories based on molecular models take a more fundamental approach. Like our hypothesis, these models also postulate infinite viscosity as the hard sphere solvated volume fraction approaches unity [253]. In a neutral bulk electrolyte, such high volume fractions are never reached due to limits of solubility, though a factor of ten increase in viscosity has been observed for some systems at high salt concentration [284]. The effective hard-sphere diameters (see Table 2) inferred from these viscosity models may also have relevance for our models, although there is an important difference: We neglect crowding effects in a neutral bulk solution and focus instead on crowding of like-charged counterions. As discussed above, at high charge density in a large electric field, various physical effects could significantly increase the viscosity compared to what would be observed in a neutral solution at the same concentration. Moreover, solubility limits are not relevant for like-charged ions, so higher concentrations approaching packing limits can more easily be reached, as we have postulated in response to a large voltage.

Regardless of the specific form of our model, its key feature is that the concentrated solution of counterions near a highly charged surface is thickened with voltage, compared to the bulk, although it can still flow slowly. This picture is consistent with molecular dynamics simulations of electro-osmosis [105,106,108,270,280,285], which do not observe a truly stagnant layer, even at low surface potentials. As sketched in Fig. 15, from a macroscopic point of view, there is an apparent slip plane separated from the surface, which depends on the ion density profiles and thus external conditions of voltage and bulk solution composition. At low voltage, near the point of zero charge, there is no change in the local viscosity, aside from any pure solvent interactions with the surface, e.g. due to hydrophobic or hydrophilic effects (which we neglect). At high voltage, the crowding of counterions leads to thickening and an apparent movement of the slip plane away from the surface. Without a microscopic model, it would not be possible to predict this dependence or derive a functional form for fitting.

The picture of a thin layer near the surface with different electrorheological properties also appears in models of electrokinetics with porous or soft surfaces [286,287], which build on the Zukowski-Saville [288,289] and Mangelsdorf-White [180,181,290] theories of the "dynamical Stern layer". In these models, ions are allowed to move within a flat Stern monolayer, while the diffuse layer is described by the standard electrokinetic model. Recently, López-Garcia, Grosse and Horno have extended these models to allow for some fluid flow in a thicker dynamical surface layer, and this allows more flexibility in fitting (linear) electrical and electrokinetic measurements [291,292]. In the case of a flat surface with an equilibrium double layer, this is similar to our picture, if the surface layer is ascribed a higher viscosity, but in our model there is no need to postulate a sharp plane where properties of the solution change. Instead, by modifying the electrokinetic equations everywhere in the solution, its electro-rheology changes continuously as a function of local continuum variables.

The concept of charge-induced viscosity increase may be widely applicable in nano-scale modeling of electrolytes, in conjunction with modified theories of the ions densities. The general modified electrokinetic equations are summarized in Section 5. Now, let us consider generic consequences of this hypothesis for electrokinetic phenomena with thin double layers and make some explicit calculations using Eq. (53).

4.2. Implications for nonlinear electrokinetics

4.2.1. Electro-osmotic slip at large voltages in concentrated solutions

To describe electro-osmotic flows with thin double layers, we can use our microscopic models to derive modified Helmholtz–Smoluchowski (MHS) slip formulae, which depend nonlinearly on double-layer voltage (or surface charge) and bulk salt concentration. Such predictions could perhaps be directly tested experimentally by field-effect flow control of electro-osmosis in microfluidic devices [158–160], if a nearly constant double-layer voltage could be maintained along a channel and then varied systematically for different electrolytic solutions. Alternatively, one could compare with molecular dynamics simulations of electro-osmotic flow in nanochannels with oppositely and highly charged walls, leading to large induced double-layer voltages.

A general MHS slip formula — If we assume $\varepsilon = \varepsilon_{\rm b}$ in Eq. (54) with $\alpha = \beta = 1$ (an arbitrary choice for analytical convenience), then for any MPB model with $|\rho_{\rm max}^{\pm}| < \infty$ we can integrate Eq. (49) obtain an MHS formula for the effective electro-osmotic slip outside the double layer.

$$\zeta_{\text{eff}} = \Psi_{\text{D}} \pm \frac{p_{\text{e}}(\Psi_{\text{D}})}{\rho_{i}^{\pm}} = \Psi_{\text{D}} \pm \frac{q(\Psi_{\text{D}})^{2}}{2\varepsilon_{\text{b}}\rho_{i}^{\pm}}$$
(56)

where $\pm = \mathrm{sign}(q) = -\,\mathrm{sign}(\Psi_\mathrm{D})$ and $p_\mathrm{e}(\Psi_\mathrm{D})$ and $q(\Psi_\mathrm{D})$ are given by Eqs. (17) and (18), respectively. This simple and general expression reduces to the HS formula $(\zeta_\mathrm{eff} = \Psi_\mathrm{D})$ in the limit of point-like ions $(\rho_\mathrm{max}^\pm \to \infty)$ and/or small voltages $(\Psi_\mathrm{D} \ll kT/e)$. At large voltages, $|\zeta_\mathrm{eff}|$ is always reduced, depending on how the model for $\mu_\mathrm{i}^\mathrm{ex}$ imposes volume constraints or other contributions to the excess chemical potential.

In any MPB model, such as Bikerman's, where counterions (\pm) form nearly uniform condensed layers with $c_{\pm} \approx c_{\max}^{\pm}$ and $\eta \gg \eta_{\rm b}$ from Eq. (53), the apparent zeta potential (Eq. (56)) either saturates to a constant,

$$\zeta_{\rm eff} \sim \Psi_{\rm c}^{\pm} = -\frac{kT}{z_{\pm}e} \ln\left(\frac{c_{\rm max}^{\pm}}{c_0}\right) \tag{57}$$

if the condensed layer is stagnant ($\rho_j^\pm=\rho_{max}^\pm$) or switches to a slower linear dependence

$$\zeta_{\text{eff}} \sim \Psi_{\text{D}} - \left[1 - \left(\frac{a_j^{\pm}}{a_{\pm}}\right)^3\right] (\Psi_{\text{D}}^{\pm} - \Psi_{\text{c}}^{\pm}) \tag{58}$$

if the condensed layer has a finite viscosity, as shown in Fig. 17. The former case (Eq. (57)) resembles the logarithmic concentration dependence of equilibrium zeta potential observed in many microfluidic systems [262], as well as the decay of ICEO flow noted above. The latter case allows for intermediate behavior between strong saturation of $\zeta_{\rm eff} \sim \Psi_c^\pm$ and the HS limit $\zeta_{\rm eff} = \Psi_{\rm D}$.

MHS slip with Bikerman's model — The reduction of $\zeta_{\rm eff}$ arises in different ways depending on the diffuse-layer model. In Bikerman's model for a symmetric electrolyte [57], the limiting behavior is reached fairly suddenly. In that case the integral (Eq. (55)) can be performed analytically to obtain a simple formula:

$$\zeta_{\rm eff}^{\nu} = \Psi_{\rm D} \pm \frac{kT}{ze} \left(\frac{a_j}{a}\right)^3 \ln\left[1 + 4a^3 c_0 \sinh^2\left(\frac{ze\Psi_{\rm D}}{2kT}\right)\right], \tag{59}$$

illustrated in Fig. 17. For a rigid condensed layer, this model predicts a simple logarithmic decay of ICEO flow with concentration, Eq. (57). If the condensed layer has a large, but finite viscosity, the decay is slower and more complex via Eq. (58). A general feature of even these very simple models is that ICEO flow becomes concentration-dependent and ion-specific at large voltages and/or high salt concentrations, through z_{\pm} , a_{\pm} , a_{\pm}^{\dagger} and c_0 .

It is interesting to compare Eq. (59) to the only previous MHS formula of Lyklema and Overbeek [63,64], based on the viscoelectric

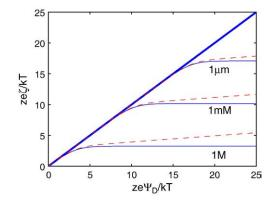


Fig. 17. MHS slip formula (59) using Bikerman's model with ion size a=4 Å and charge-induced thickening (53) with $\alpha=1=\beta=1$ at different bulk concentrations, $c_0=1$ µM, 1 mM, and 1 M. The viscosity is postulated to diverge either at a mean ion spacing $a_j=a$ (solid curves), in which case the condensed layer in Fig. 5(a) is effectively rigid, or at $a_j=0.9a$ (dashed curves), in which case it flows with a large, but finite viscosity.

effect (Eq. (52)) in the context of PB dilute-solution theory. As shown in Figs. 14 and 17, the two formulae make similar predictions of saturation of the zeta potential with voltage with $a_j = a$, but our formula (Eq. (59)) is simpler and more amenable to mathematical analysis, as illustrated below. (In contrast, the LO formula takes several lines to write down in closed form [64].) The parameter a is also more constrained on physical grounds, to be of order the hydrated ion size, than the empirical viscoelectric constant f. Qualitatively, the LO formula based on PB theory does not offer any explanation of the experimental fact that ICEO flows depend on the particular ions, even in different solutions of the same ionic valences, $\{z_i\}$ (such as NaCl and KCl), although we do not claim that our Bikerman MHS formula correctly captures any specific trends.

MHS slip in a hard-sphere liquid — As noted above, hard-sphere liquid models show qualitative differences with Bikerman's lattice-based model, beyond just allowing the use of more realistic, smaller effective ion sizes. As shown in Fig. 7, steric effects are stronger in a hard-sphere liquid. The ion density approaches close packing as the voltage is increased much more slowly with the Carnahan–Starling model when compared to Bikerman's model, as shown in Fig. 7(d). When the CS model is used to compute the effective zeta potential with $\rho_j^{\pm} = \rho_{\rm max}^{\pm}$ and $\alpha = \beta = 1$ in Eq. (53) as shown in Fig. 18, the effective zeta potential does not saturate as with Bikerman's model, and the layer continues to flow until extremely high voltages are reached, albeit much more slowly than in the classical HS model without charge-induced thickening.

However, at this time we have no reason to assume that $\alpha = \beta = 1$ in Eq. (53). The crucial exponent controlling the viscosity divergence is β . If we set $\beta = 4$, then the divergence is fairly strong as shown by the dashed curves in Fig. 18. Here, we find a strong saturation of $\zeta_{\rm eff}$ similar to what is predicted by Bikerman's model (Fig. 17), which more easily forms a condensed layer. A range of possible MHS slip behavior is possible with a given MPB model for the ion density profile, depending on the precise postulate for charge-induced thickening.

It is important to note that the CS equation was never intended to be used at high volume fractions and only fits the homogeneous chemical potential in the liquid state for $\Phi\!<\!0.55$. From Eq. (27) and Fig. 7(d) we see that the chemical potential diverges as $\Phi\!\to\!1$, but the physical maximum for random close packing for bulk hard spheres is $\Phi\!\approx\!0.63$ [271–273], which is exceeded in the CS MPB theory already at 1 V across the diffuse layer. Moreover, crowding in the double layer occurs against a hard wall, which removes geometrical degrees of freedom and thus reduces the accessible local volume fraction for random close packing of hard spheres [293], and induces correlations not captured by the LDA [250]. It is therefore not clear what the proper value of $\rho_{\rm max}^\pm$ should be to control our postulated viscosity divergence.

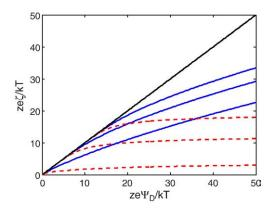


Fig. 18. Effective zeta potential $\zeta_{\rm eff}$ versus diffuse-layer voltage $\Psi_{\rm D}$ at different bulk concentrations using the Carnahan–Starling MPB model for charged hard spheres of diameter a=4 Å from Fig. 7. The concentration are $c_0=1$ μ M, 1 mM, and 1 M from top to bottom. The solid curves use the MHS slip formula (Eq. (53)) with $\alpha=\beta=1$ and $\rho_j=\rho_{\rm max}$, and the dashed curves change to $\beta=4$.

The development of accurate models of the local rheology of highly charged double layers should ideally be guided by molecular theories and simulations. We simply give a range of examples to show what kind of qualitative behavior can be predicted by various simple MPB/MHS models, which are suitable for macroscopic theory and simulation of electrokinetic phenomena.

Comparison to compact-layer models. For completeness, we briefly discuss how the general liquid-state models we develop above compare to the traditional approach of dividing the double layer into two parts, a flowing diffuse layer and a rigid compact layer, and assuming a constant viscosity and permittivity everywhere, leading to the HS formula. First we consider the classical Gouy–Chapman–Stern model which postulates an uncharged dielectric monolayer of solvent of constant effective thickness λ_S in contact with a diffuse layer of point-like ions obeying PB theory. The nonlinear charge-voltage relation [129],

$$\Psi = \Psi_{\rm D} + 2\frac{kT\lambda_{\rm D}}{ze\lambda_{\rm S}} \sinh\biggl(\frac{ze\Psi_{\rm D}}{2kT}\biggr), \tag{60}$$

then implies that only a logarithmically small diffuse-layer voltage Ψ_D contributes to the zeta potential at large total voltage Ψ applied to the double layer,

$$\zeta = \Psi_{\rm D} \sim \frac{kT}{ze} \ln \left(\frac{\varepsilon_{\rm b} \Psi^2}{2kT \lambda_{\rm S}^2 c_0} \right) \left[1 - \frac{kT}{ze\Psi} + \ldots \right]. \eqno(61)$$

This HS model also predicts that the zeta potential decays logarithmically with concentration and somewhat resembles our MHS models, as shown in Fig. 19.

Although the thin-dielectric compact-layer hypothesis leads to some reasonable predictions, it is not fully satisfactory either. As noted above, the saturation of zeta depends on the pileup of point-like ions, albeit reduced by transferring most of the voltage to the compact layer. This can be avoided by using an MPB model with steric constraints, such as Bikerman's model, together with a Stern layer and HS slip. As shown in Fig. 19(a), this tends to reduce the Stern-layer effect, since the diffuse layer is able to carry more voltage due to its reduced capacitance. With increasing δ , however, the Stern layer always carries most of the voltage, and the difference between PB and MPB models on HS slip with the Stern model is eventuallylost, as shown in Fig. 19(b) for $\delta \! = \! 10$.

This exercise shows that some concentration and voltage effects on slip can be captured by the classical Stern model and HS slip formula, but we are left with the same general criticisms made above for charging dynamics. The model places most of the large voltage across a region for which no detailed physical model is assumed, without attempting to account for liquid-state properties, salt concentration, surface roughness, liquid-surface interactions, etc. It is also not clear that a hypothetical Stern monolayer of solvent could withstand several volts, while leaving a dilute diffuse layer with a small voltage, and some model for dynamical effects in response to applied voltages should be required.

We have already seen in Section 2 that the classical model is unable to predict all the trends in nonlinear electrokinetics. Except in the case of a true dielectric coating (e.g. a native oxide on a metal electrode), it seems more physically realistic to discard the classical concept of the compact layer (defined as the inner region where the PB theory does not apply) and instead ascribe all of the double layer response to the dynamics of the liquid state, except perhaps for the dielectric response of a true Stern monolayer solvating the charged surface. An appropriate modified theory of the liquid can approximate the traditional properties of the compact layer through strong molecular interactions, as sketched in Fig. 15. At least in this work, we have shown that it is possible to describe a variety of nonlinear effects in charging dynamics and electro-osmotic flow at large voltages and/or large salt concentrations without resorting to lumping the errors from dilute-solution theory in a hypothetical compact layer outside the continuum model. Perhaps a more accurate theory would combine the ideas of this paper for the liquid phase with boundary conditions representing a compact interfacial phase, along the lines of the dynamical Stern layer model [288,290-292].

4.2.2. Ion-specific electrophoretic mobility

We have already noted that induced-charge electrokinetic phenomena are sensitive to the solution composition in our models, via both the nonlinear capacitance and the effective zeta potential. There are some surprising, general consequences, which are well illustrated by ICEP of an uncharged metallic sphere. It has been predicted using low-voltage models [15,23,24] and observed [25,294] that asymmetric polarizable particles in a uniform field have an ICEP velocity scaling as $E_{\rm b}^2$, but it is widely believed that linear velocity scaling, $U = b_{\rm ep} E_{\rm b}$, implies nonzero total charge. For non-polarizable particles with thin double layers, this is the case, unless the particle has both asymmetric shape and a non-uniform charge density [295,296]. For polarizable

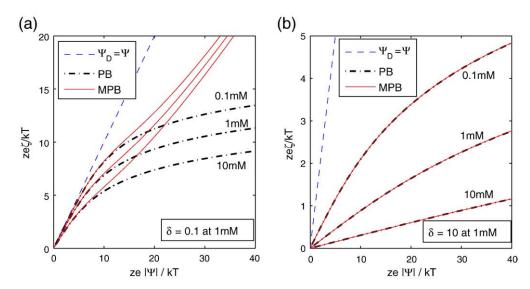


Fig. 19. Compact layer effects in traditional HS slip theory assuming a thin dielectric coating between the surface and the diffuse layer, whose importance is controlled by the parameter $\delta = \lambda_S/\lambda_D(c_0) = C_D(c_0)/C_S$ defined in Eq. (6). Both PB (dot–dash curves) and Bikerman's MPB (solid curves) models are considered for the diffuse layer. The zeta potential, equal to the diffuse-layer voltage $\zeta = \Psi_D$, is plotted versus the total double layer voltage Ψ at different values of the bulk salt concentration c_0 (labeled) for $\delta = 0.1$ in (a) and $\delta = 10$ in (b).

particles, our models predict that a nonzero mobility $b_{\rm ep}$ can result simply from *broken symmetry in the electrolyte*, even for a perfectly symmetric particle.

Consider an ideally polarizable, uncharged sphere of radius R in an asymmetric binary electrolyte with ions of unequal effective sizes a_\pm and charges $z_\pm e$, subject to a uniform DC background field $E_{\rm b}$. The first effect to consider is the shift in the potential $\phi_0(E_{\rm b})$ of the particle (relative to the applied background potential) due to its asymmetric nonlinear capacitance, since the induced charge (which must integrate to zero) is more dense on one side than the other, as shown in Fig. 20. As noted above, this already yields a nonzero mobility with the HS formula, $b_{\rm ep} = \epsilon_{\rm b}\phi_0/\eta_{\rm b}$.

The effect of zeta saturation (Eq. (57)) provides a different dependence on the solution composition, which dominates in large fields, $E_{\rm b}\!\gg\!kT/eR$. Since $|\phi_0(E_{\rm b})|\!\ll\!E_{\rm b}R$, the change in polarity of the induced charge occurs near the equator, around which there is only a narrow region with $|\zeta_{\rm eff}|\!<\!|\Psi_c^\pm|$. In this limit, therefore, we approximate one hemisphere with uniform $\zeta_{\rm eff}\!=\!\Psi_c^+$ and the other with Ψ_c^- , which yields the ion-dependent mobility

$$b_{\rm ep} \sim \frac{1}{2} \frac{\varepsilon_{\rm b}}{\eta_{\rm b}} \frac{kT}{e} ln \left[\frac{(a_+^3 c_0)^{1/z_+}}{(a_-^3 c_0)^{1/|z_-|}} \right] \tag{62}$$

The apparent zeta potential from a DC electrophoresis measurement $\zeta_{\rm ep} = \eta_{\rm b} b_{\rm ep}/\varepsilon$, tends to a constant of order $\approx kT/e$, independent of $E_{\rm b}$ and R. In a z:z electrolyte, the limiting value

$$\zeta_{\rm ep} \sim \frac{3}{2} \frac{kT}{ze} \ln \frac{a_+}{a_-} \tag{63}$$

is set by the size ratio a_+/a_- and does not depend on the bulk concentration c_0 . With equal sizes $a_+=a_-=a$, the limiting apparent zeta potential

$$\zeta_{\rm ep} \sim \frac{1}{2} \frac{kT}{\overline{z}e} ln(a^3 c_0) \tag{64}$$

is set by harmonic mean of the valences, $\bar{z}=z_+z_-/(z_++z_-)$, if $z_++z_-\neq 0$.

An interesting feature of this nonlinearity is that the limiting mobility is set by properties of the electrolyte and is independent of the true charge of the particle. As sketched in Fig. 20, the induced

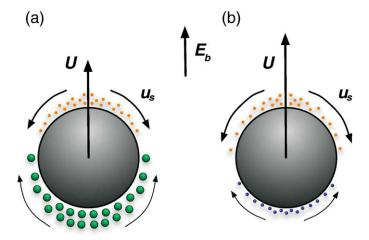


Fig. 20. Mechanisms for DC electrophoretic motion U of an uncharged metallic sphere in an asymmetric electrolyte (Eq. (62)) due to saturated ICEO flow (Eq. (57)) in a large field $E_b \gg kT/eR$. (a) Larger cations (below) in a z:z electrolyte $(a_+ > a_-, z_+ = |z_-|)$ pack at lower density than smaller anions (above) and thus cover more of the sphere, but produce less slip due to greater crowding. (b) Divalent cations (below) cover less area and also produce less slip than monovalent anions of the same size $(a_+ = a_-, z_+ > |z_-|)$. In both examples, the sphere has an *apparent* positive charge (U > 0).

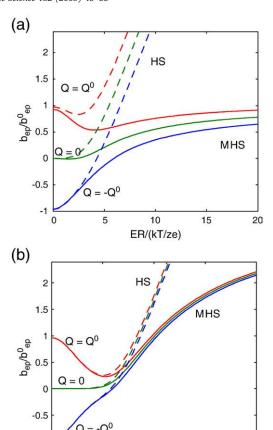


Fig. 21. Electrophoretic mobility of an ideally polarizable sphere of total charge Q in an asymmetric electrolyte with $(a_-/a_+)^3=10$ from Fig. 13 with HS slip (dashed curves) compared to the same calculations redone with MHS slip (Eq. (59)) for (a) high salt concentration $\nu_-=0.1$ and $\nu_+=0.01$ and (b) moderate salt concentration $\nu_-=10^{-3}$ and $\nu_+=10^{-4}$. Charge-induced thickening has the opposite effect of nonlinear capacitance, since it gives more weight to smaller and/or more highly charged counterions in determining the electrophoretic mobility. This significantly reduces the apparent charge of the particle at large fields and/or high salt concentrations, but not enough to change its sign.

10

ER/(kT/ze)

15

20

5

0

viscosity increase alone causes the neutral sphere to have an apparent charge whose sign is that of the ions which condense at a lower potential (larger z and/or larger a). For consistency, however, we should also include the nonlinear capacitance effect, which can act in the opposite direction, making the apparent charge that of the ions which pack less densely (smaller z and/or smaller a). As shown in Fig. 21, it turns out that the nonlinear capacitance effect is stronger and determines the sign of the apparent charge of the particle in large fields and/or high salt concentrations. Nevertheless, the charge-induced thickening effect significantly reduces the mobility in this regime and introduces a strong decay with salt concentration.

By now, it should be clear that ICEP of charged, asymmetric, polarizable particles can have a very complicated dependence on the solution chemistry in large electric fields and/or high salt concentrations. We must stress again that we do not include strongly nonlinear effects such as surface conduction and salt adsorption by the double layers, so the predictions of this paper only pertain to moderate voltages and thin double layers in the weakly nonlinear regime. Nevertheless, we already see some interesting new qualitative features predicted by the modified models. Our examples also showthat the electrophoretic mobility of a homogeneous polarizable particle need not provide a reliable measure of its total charge, contrary to common wisdom.

4.2.3. Concentration dependence of AC electro-osmosis

Next we revisit the weakly nonlinear analysis of ACEO pumping by adding the effect of charge-induced thickening via the MHS slip formula (Eq. (59)) in a symmetric electrolyte. In Fig. 22 we show predictions of an ACEO pump including steric effects (Bikerman) and the simplest MHS, Eq. (59) with $a_i/a = 1$. In interpreting these data, it is useful to remember that our simple model predicts the effective zeta potential to be the same as the voltage across the double layer up to a critical voltage whereafter the effective zeta potential saturates, see Fig. 17. At high frequency, there is insufficient time for the double layers to fully charge and therefore the cutoff voltage is not reached and the slip is unaffected. At low frequency and high volatge, the double layers fully charge and the saturated zeta potential severely limits the flow. Thus the MHS model acts as a high-pass filter for electro-osmotic slip. This effect can be seen in Fig. 22 as the ion size decreases (thus the cutoff voltage increases). The upper dashed curve, given the physical interpretation of the model would require an ion size of 0.1 angstroms at 0.1 mM concentration. For more realistic ion sizes (at 0.1 mM and a=3 Å, $v=7\times10^{-6}$) we find that the viscoelectric effect essentially eliminates the prediction flow reversal from Bikerman's model. To date we have not successfully predicted flow decay with concentration and high frequency reversal in ACEO with a single, unified model though work continues in this direction.

Fig. 23 shows the results applying the MHS model, Eq. (59), to the ACEO pumps of Urbanski et al. [40]. We see a decay in the maximum flow velocity with concentration that is reminiscent of experiments, Fig. 3, when we view the data in dimensionless form. Fig. 23(a) shows the dimensionless frequency response as we change concentration as in the experiments using a fixed ion size of 4 nm. As with the predictions of flow reversal in ACEO, it seems that the ion size that best fits the experiments is an order of magnitude larger than we would expect. The simulated data show the promise of a simple charge-induced thickening model to predict decay of flow with concentration. It is interesting to note that at the relatively low voltage of these experiments (3 Vpp \approx 1 Vrms) there is no flow reversal predicted even when the viscoelectric effect is relatively weak, contrary to the experimental observations.

We show the data in dimensional form in Fig. 23(b) for a direct comparison to the experiments. We again see one of the key discrepancies which occur in all models be they based on classical electrokinetic theory or based on the modified models presented here. All the models assuming blocking electrodes predict that the features in the frequency response are strongly concentration dependent, while the

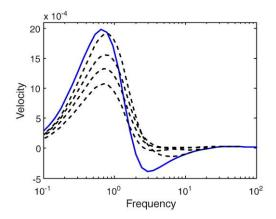


Fig. 22. Frequency response of ACEO pumping with MHS slip and Bikerman's model of steric effects. Data are shown in dimensionless form where frequency is scaled by the RC time of the equivalent circuit and the velocity is scaled by $\varepsilon V^2/\eta L_0$ [42]. The values of $\nu=2c_0a^3$ used in Eq. (59) are 0, 10^{-10} , 10^{-6} , 10^{-4} , and 10^{-2} , from top to bottom. Even at the extremely low values of ν , this model of charge-induced thickening essentially removes the prediction of reverse flow. For the steric effects, $\nu=0.01$, in the Bikerman model was used for all cases.

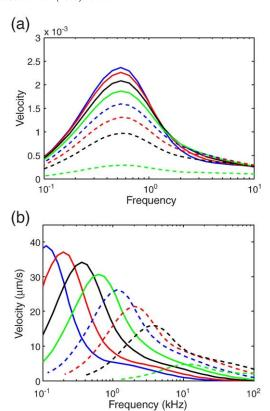


Fig. 23. Predicted frequency response of the ACEO pump of Urbanski *et al* [40] from Fig. 3(a) with an MPB double-layer model also accounting for MHS slip with charge-induced thickening. In (a) we show the dimensionless frequency response of the pump as we change concentration ($C=0.001,0.003,0.01,0.03,0.1\,0.3,1$, and 10 mM from top to bottom). In (b) the same data are plotted in dimensional form. The model of charge-induced thickening uses a constant ion size of 4 nm. The response is computed with the Bikerman model using a constant value of $\nu\!=\!0.01$, though no high-frequency flow reversal is predicted at this voltage.

data show relative insensitivity to concentration. As discussed in Section 3.2.1, we hypothesize this discrepancy is due to a neglect of Faradaic reactions though this remains an area for future study.

These simple models are capable of reproducing at least in qualitative way the general experimental trends of ACEO. The standard model which does not account for charge-induced thickening does not predict a strong flow decay as concentration is increased as all ACEO experiments have shown. We should also emphasize that our models are surely oversimplified, and various neglected effects, such as specific solvent-mediated forces or electrostatic correlations can effectively increase the range of crowding effects (to allow the use of realistic ion sizes) and change their form in ways that may improve the ability to fit experimental data.

5. Mathematical modeling of electrokinetics in a concentrated solution

5.1. Nanoscale physics

The fundamental difficulty in modeling all electrokinetic phenomena is that complex molecular-scale phenomena at the electrified interface give rise to macroscopic fluid motion. The modified models above attempt to take into account some new physics — steric effects for finite-sized ions and charge-dependent visco-electric effects — but these are just simple first steps away from dilute-solution theory in electrokinetics. In this section, we develop a general theoretical framework for modeling electrokinetic phenomena in concentrated solutions (including large applied voltages in dilute solutions).

We begin by discussing various neglected effects in our models above that might need to be incorporated into the general theory, some of which were anticipated (qualitatively) by J. J. Bikerman decades ago [297,298]. In some sense, what we are attempting is to model part of the "compact layer" in microscopic detail using the same continuum equations that describe the "diffuse layer" and the bulk electrolyte. The hypothetical partitioning of the interface between diffuse and compact parts has become entrenched in electrokinetics and had many successes, at least in describing linear phenomena with non-polarizable surfaces of fixed charge. In such cases, it usually suffices to define an effective slip plane, which marks the sharp transition from a dilute solution to a stagnant [10,262] or dynamical [288,290–292] compact layer, whose fixed position can be fit to electrokinetic measurements. At large induced voltages or concentrated solutions, however, we believe it is necessary to describe the nanoscale rheology of the liquid in more detail, since it is otherwise not clear how to shift the effective shear plane with voltage or concentration, as sketched in Fig. 15. As in prior work, it may still be useful to maintain the theoretical construct of a separate "compact layer" via effective boundary conditions on the continuum region, but crowding effects, which vary with the local electric field and ionic concentrations, should also be included in modified electrokinetic equations.

The following are some nanoscale physical effects, other than volume constraints and viscoelectric effects (in the local density approximation), that we have neglected or included only heuristically, which may be important in nonlinear electrokinetics and other situations discussed below. In some cases, simple continuum models are available but have not yet been applied to electrokinetic phenomena as part of a coherent theoretical framework. Setting the stage for such modeling is the goal of this section.

5.1.1. Electrostatic correlations

To our knowledge, all mathematical models in electrokinetics are based on the mean-field approximation, where each ion only feels an electrostatic force from the mean charge density of all the other ions In reality, ions are discrete charges that exert correlated forces on each other, which become especially important with increasing valence [186,187]. The breakdown of the mean-field approximation for multivalent ions can lead to counterion condensation on the surface, effectively leading to a correlated two-dimensional liquid (or glass) resembling a Wigner crystal of like charges in the limit of strong coupling [189,279].

In addition to this effect, a promising direction for continuum modeling (discussed below) may be to build on MPB equation of Ref. [299], which describes the effective restoring force acting on an ion that tries to fluctuate from its local electrostatic equilibrium position (in a one-component plasma [189]), only to be drawn back toward its correlation hole. We conjecture that this effect may not be so important at very high charge densities in large applied voltages, where simple crowding becomes dominant and flattens out any oscillations in the charge-density profiles. Some evidence comes from recent molecular simulations of the double-layer capacitance of ion liquids [83], which verifies the square-root scaling of MPB theory with the steric effects discuss above.

On the other hand, electrostatic correlations may be crucial for the dynamics of highly charged double layers under mechanical shear stress, which to our knowledge has never been studied. We have conjectured above that the correlation hole interaction may effectively enhance the viscosity of the solution and lead to charge-induced thickening. Electrostatic correlations may also effectively increase the critical length for crowding effects, and we have noted elsewhere that the Bjerrum length $\ell_{\rm B}=e^2/4\pi\varepsilon_{\rm b}kT$ is at the same scale as the effective ion size required in our steric MPB models of ACEO, especially if corrected for reduced permittivity in large field [60,67,130]. The electrostatic correlation length λ_c (defined below) is approximately $\lambda_c=z^2\ell_{\rm B}$ for a z:z electrolyte, so ion–ion correlations are particularly important for multivalent ions.

The relative importance of corrections to mean-field theory due to electrostatic ion–ion correlations is controlled by the dimensionless parameter,

$$\begin{split} \delta_c &= \frac{\lambda_c}{\lambda_D} \\ &= \frac{\ell_B z^2}{\lambda_D} = \frac{(ze)^2 (2c_0)^{1/2}}{4\pi (\epsilon_b kT)^{3/2}} (z:z \text{ electrolyte}) \end{split} \tag{65}$$

which grows with bulk salt concentration like $\sqrt{c_0}$, as the Debye screening length shrinks. The Bjerrum length in bulk water is $\ell_B \approx 7$ Å, so we expect strong correlation effects on electrochemical transport and electrokinetics when $\lambda_D > 7z^2$ Å which is 7 Å, 1.4 nm, and 2.8 nm for monovalent, divalent, and trivalent ions, respectively. The condition of "intermediate coupling" $\delta_C = O(1)$ is met in many concentrated aqueous solutions, so it may be necessary to include-correlation effects in theories of nonlinear electrokinetics and double-layer charging dynamics. Below, we discuss a possible modification of Poisson's equation [299], which could provide a starting point.

5.1.2. Specific ion-ion interactions

In addition to entropic effects such as hard-sphere repulsion and long-range electrostatic forces, ions can interact via more complicated short-range forces, due to direct molecular interactions or solvent-mediated effective forces. DiCaprio et al. [193] recently expressed the excess free energy density of an electrolyte as the sum of a hard-sphere entropic contribution (e.g. the CS model above, or its generalization to polydisperse mixtures) plus the first, quadratic terms in a Taylor expansion in the ionic concentrations. In our theoretical framework, the latter corresponds to an additional linear, enthalpic contribution to the excess chemical potential

$$\mu_i^{\text{ex}} = kT \sum_j a_{ij} c_j \tag{66}$$

where the coupling coefficients a_{ij} (with units of volume) are assumed to be concentration independent. These terms effectively "soften" the hard-sphere interactions by introducing further short-range forces. For example, if $a_{ii} > 0$ (or < 0), then like-charged ions experience an additional repulsion (or attraction) within a volume a_{ii} , and this increases (or decreases) the effective hard-sphere radius for crowded counterions. (More complicated concentration-dependent enthalpic terms have also been postulated for ions intercalated in crystalline solids in rechargeable battery electrodes [300]). Specific interactions may also contribute to dynamical friction coefficients between different ionic species, e.g. leading to off-diagonal elements in the mobility tensor (see below), which could be important in large ac fields [176] where oppositely charged ions must quickly pass each other upon polarization reversal.

5.1.3. Ion-surface correlations

Just as ions in the liquid phase can have short-range interactions with each other, beyond the mean-field electrostatic force and hard-sphere repulsion, so too can they have specific interactions with molecules comprising a phase boundary, such as a solid wall. The simplest of these result from hard-sphere ordering and solvent-mediated forces which produce correlations near the flat wall. Molecular simulations taking into account the solvent (beyond the primitive model) reveal strong density oscillations near a surface [105,106,301], and we have already discussed how non-local WDA theories can capture hard-sphere aspects [189,195–197,244,245,249,250]. Solvent-induced layering can also be described by local continuum MPB models, by simply adding an effective external potential $V_{\rm w}(x)$ to the excess chemical potential [106,108,194],

$$\mu_{i}^{ex} = V_{w}(x) = -kT \ln \left(\frac{\rho_{s}(x)}{\rho_{b}} \right) \tag{67}$$

which can be expressed in terms of the statistical density profile (pair correlation function) $\rho_{\rm s}(x)$ of the solvent molecules near the wall, relative to their bulk density $\rho_{\rm b}$ [301]. Contributions to the effective ion-wall potential $V_{\rm w}(x)$ can also arise from other effects, such as the polarizability of ions [302] and "cavitation forces" due to disruption of hydrogen bonding networks in water [303,304]; these effects have been studied for water/gas interfaces, but could also be important at solid metal surfaces.

Stern's original model of a solvation monolayer separating ions from the surface [183] can be viewed the simplest model of type (Eq. (67)) to account for excluded volume, since he essentially postulated an infinite chemical potential $V_{\rm w}(x)$ for ions in the monolayer. Of course, it is more realistic to allow for smooth oscillations in the ionwall correlation function over several molecular diameters, but at least Stern's model is easily incorporated into a boundary condition [129,154] (see below).

5.1.4. Surface heterogeneity

Discrete surface charges contribute to electrostatic correlations [279], but chemical heterogeneities can also play an important role in the structure of the double layer and electrokinetic phenomena [305,306]. In the context of PB theory, the effect of surface roughness on the differential capacitance of the double layer depends on the correlation length of the roughness relative to the Debye length [307,308]. With finite-size ions, roughness could have a much stronger effect, not only on capacitance, but also on slip generation. Molecular dynamics simulations of electro-osmosis over atomically rough surfaces have revealed departures from PB theory [280], but large induced voltages have yet to be studied. Given the arguments of the previous section, the charge-induced viscosity increase is likely to be enhanced by roughness, since the electrostatic compression of hydrated ions against molecular scale asperities should thicken the fluid and make the apparent ion size seem larger.

5.1.5. Specific adsorption of ions

Another effect we have neglected is the specific adsorption of ions, which break free of solvation and come into direct molecular contact with a surface, as already included by Stern [183] in his model for the isolated equilibrium diffuse layer based on a Langmuir adsorption isotherm. Much more refined surface adsorption models have been developed since then, especially to describe the colloid chemistry of oxidic materials [309]. Because specific adsorption of ions, and thus the surface charge, is a direct function of the ion concentration within the diffuse layer directly next to the interface, the close approach of two colloidal particles and the overlap of their respective diffuse layers lead to surface-charge modulation, or so-called "charge regulation" [305,310]. For identical interfaces approaching one another, the surface charge will be reduced, and in the limit of touching Stern (adsorption) planes, the surface charge will become zero. Charge regulation of different interfaces (hetero-interaction) leads to the sum of the two interfacial charge densities to approach zero when the interaction distance is reduced, an effect which can be so strong that for amphoteric materials (i.e., those that can be both positive and negatively charged) it will lead to the inversion of the surface charge on one of the interfaces. Simultaneously, the force-distance curve can be highly non-monotonic with for instance repulsion at contact and at sufficient separation, but with an electrostatic attraction at intermediate separation [310].

Ion adsorption effects are beginning to be considered in electrokinetics and may be particularly important in nonlinear electrokinetics, due to the large driving force for desolvation in large applied voltages. Effects of specific ion adsorption on the equilibrium surface charge of metal electrodes as function of surface potential [311] and on the electro-osmotic flow in a microchannel between electrodes have been considered by Duval [312]. Adsorption is an important mechanism of ion specificity of electrokinetics with hydrophobic surfaces [304,313]. In the present context of induced-charge electrokinetics, we have already highlighted the recent work of Suh and Kang [175,179] incorporating surface adsorption of ions in models of ACEO flow

In electrochemistry, the effect of specific ion adsorption is widely invoked to explain the increase of differential capacitance of the double layer at high voltage observed in many experimental situations, since the distance between plates of the equivalent capacitor effectively shrinks from the "outer Helmholtz plane" to the "inner Helmholtz plane" (Fig. 24), and a number of phenomenological models are available [155,314]. Some results combining specific adsorption with MPB models of the diffuse layer are in Ref. [260]. Of course, at very large voltages with steric effects included, the differential capacitance at blocking electrodes must eventually decrease, once the IHP and OHP both become saturated with ions, as we have argued above. This regime of universal square-root decay is often inaccessible at low frequency due to Faradaic reactions, but our modeling of ACEO flow reversal above suggests that it can be probed at high frequency.

5.1.6. Normal current and Faradaic reactions

Faradaic electron-transfer reactions can affect local surface potentials and ion concentrations, and thus also electro-osmotic flows over electrodes. This effect has recently been studied by Duval et al. [312,315–317] in the context of nonlinear streaming potentials over electrodes in the presence of a redox couple in solution. Reversible redox couples, in particular, can greatly reduce streaming potentials over electrodes due to conduction that results from bipolar electrolysis [316], and this effect can be isolated using an indifferent supporting electrolyte [317]. These studies are based on the standard Butler—Volmer equation, with reactions driven by the full double layer voltage (rather than just the compact part [318]) and a Frumkin correction based on dilute-solution theory, so some modifications may be required for large applied voltages (see below).

Most models for induced-charge electrokinetics assume blocking surfaces in order to focus on capacitive double-layer charging and simple ICEO flow. As noted in Section 2, however, there is growing evidence that Faradaic reactions play a major role, especially at low frequency and high voltage (as in Fig. 11). This leads to normal currents, which can perturb the equilibrium structure of the double layer. Lacoste et al. [22] have recently noted that reverse ICEO flows can arise even at low voltages in a mean-field theory of biological membranes passing a normal ionic current, in the Helmholtz limit of a thick dielectric layer $(\delta \rightarrow \infty)$. Since this limit corresponds to a large

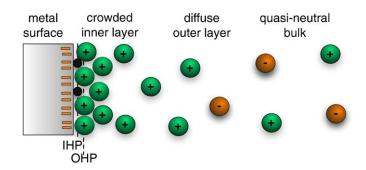


Fig. 24. Sketch of the double layer near a blocking electrode at high voltage. Solvated counterions (green) are crowded in the inner region and smoothly transition across the outer diffuse region to a dilute solution with solvated anions (orange). An ion can break free from its solvation shell and adsorb on the surface (black), thereby moving from the outer Helmholtz plane (OHP) to the inner Helmholtz plane (IHP). (For interpretation of the references to color in this figure legend, the reader is referred to the web version of this article.)

"correction factor" in the standard model as inferred from most experiments (see Section 2), it may be that non-equilibrium double-layer structure in the presence of Faradaic reactions is involved in the low-frequency, high-voltage flow reversal in ACEO and TWEO, in addition to effects of diffusion-layer electroconvection [151]. Below, we note that the mathematical description of Faradaic reactions may also need to be modified for large voltages or concentrated solutions.

In the next section, we summarize a general mathematical framework for the dynamics of electrolytes and ionic liquids, which naturally allows the incorporation of some of these effects.

5.2. Modified electrokinetic equations

5.2.1. Continuum modeling approaches

Until now we have focused on situations with thin double layers and integrated over the double-layer structure to obtain modified effective boundary conditions on the quasi-neutral bulk fluid, namely the MPB differential capacitance in Section 3 and MHS slip in Section 4. In this section, we summarize the modified continuum electrokinetic equations corresponding to these models, which could be applied to arbitrary geometries with thin or thick double layers in nonlinear electrokinetics. A few examples of this approach been developed for linear electrokinetics [68,69] and electrochemical dynamics [130,221]. Such modified continuum equations aim to capture more of the essential physics of nanoscale electrokinetics, while remaining much simpler and widely applicable than brute-force molecular dynamics [104—109] or more complex statistical approaches [77,319,320], and could have broad applicability beyond the problems considered here.

We have made the case for modified electrokinetic equations based on experimental and theoretical arguments in nonlinear electrokinetics, but similar issues also arise in other fields. We have already noted that Bikerman's model has recently been adapted to model the double layer in ionic liquids [81—83], but mainly to predict the differential capacitance for use in RC circuit models. We are not aware of any attempt to describe electrokinetics or non-equilibrium dynamics of ionic liquids, so our general approach below may have some relevance, in the limit of very high salt concentration, approaching a molten salt. Steric effects in polyelectrolytes have also been described by Bikerman's model [220] as well as the CS and BMCSL hard-sphere models [234,235], and this is another interesting area to consider electrokinetics with crowding effects.

Even in the more familiar context of electrolytes, there has been a recent explosion of interest in nanofluidics [89,90], since the high surface-to-volume ratio of nanochannels amplifies the importance of transport phenomena occurring in confined geometries, effectively inside double layer. In recent years, the classical electrokinetic equations for a dilute solution have been used extensively (and exclusively) to model nanochannel phenomena such as ion selectivity [91—94] and mechanical-to-electrical power conversion [95—100], but quantitative agreement with experiments often requires fitting "extra" compact-layer properties. Modified electrokinetic equations with additional physics might improve theoretical predictions without relying as much on adjusting boundary conditions.

As noted in the introduction, Liu et el. [77] have recently considered correlations and crowding effects in steady nanochannel transport via a continuum MPB theory, based on more complex statistical thermodynamical models than those considered here [78—80]. This approach incorporates more physics than we have considered above, but this comes at the expense of sacrificing some generality and mathematical simplicity, since it assumes equilibrium charge profiles and requires numerical integration of coupled integral equations to determine the self-consistent charge density in Poisson's equation. Nonlinear integral equations for ion profiles or correlation functions also result from other statistical approaches [241], such as the hypernetted chain and related models [186,187], and statistical density

functional theory [239,319,321]. For hard-sphere models, perhaps the simplest theories of this type are based on the weighted-density approximation [250], as discussed above. In spite of many successes, however, all of these methods require significant effort to solve numerically, even in simple situations, while their underlying physics remains relatively simple (e.g. charged hard spheres). As such, it may be more fruitful to apply modern computers to molecular dynamics simulations with more realistic interatomic forces than to solve non-local continuum models numerically.

Twenty years ago, in the context of fitting double-layer capacitance data, Macdonald concluded that "integral-equation statistics treatments are too complicated and too limited... to be of practical usefulness", while lattice-gas models may be "entirely adequate to describe the diffuse layer" [188]. Although computational advances have made integral-equation approaches more feasible today, we believe that simple mathematical descriptions are still useful, if not necessary, to model non-equilibrium dynamical phenomena. Therefore, we focus here on local continuum models with finite-size ions, following Cervera et al. [68,69]. We will also mention a simple non-local WDA, which could serve as a first correction to the LDA in the general theory.

5.2.2. Electrochemical transport

We now present a general modeling framework based on electrochemical potentials, which applies to non-equilibrium situations and includes the simple cases considered above. In principle, one could start with the full theory of non-equilibrium thermodynamics of multicomponent systems [322,323], but we develop a simpler phenomenological theory for electrokinetics in an isothermal concentrated solution. Our general starting point is to postulate a MF-LDA continuum model for the electrochemical potential of an ion of the species i (possibly including a solvation shell, depending on the model), decomposed into ideal, electrostatic, and excess contributions as follows:

$$\mu_i = kT \ln c_i + z_i e \phi + \mu_i^{\text{ex}}(x, \{c_i\}, \phi)$$
(68)

The thermodynamic meaning of μ_i is the Gibbs free energy difference upon adding a particle of species i (and replacing other particles or empty space) within a continuum element, viewed as a local open system in quasi-equilibrium with the reservoir of nearby elements. Its gradient $-\nabla \mu_i$ acts as a mean "thermodynamic force" on each particle, driving the system toward local equilibrium. In (68), we have defined μ_i^{ex} as the excess chemical potential of ion *i* relative to a dilute solution, expressed in terms of local continuum variables, such as the position x (e.g. distance from a surface), ionic concentrations $\{c_i\}$ and their gradients (to approximate non-local contributions), electrostatic potential ϕ and field $E = -\nabla \phi$, etc. The fundamental significance of electrochemical potentials is emphasized by Newman [190], who also questions validity of the mean electrostatic potential ϕ at the molecular level in a multi-component concentrated solution. Nevertheless, it is necessary to separate long-range electrostatic forces from short-range chemical interactions to develop continuum equations for electrokinetics, so we proceed with the phenomenological decomposition in Eq. (68). From this perspective, we can view $\mu_i^{\text{ex}} = kT \ln f_i$ as defining the chemical activity coefficient f_i in terms of the mean-field approximation for ϕ .

In principle, the excess chemical potential $u_i^{\rm ex}$ can be derived from microscopic statistical models or by fitting to molecular dynamics simulations or experiments. For example, throughout this article, we have focused on two simple MF-LDA models of $u_i^{\rm ex}$ for steric effects of excluded volume for solvated ions, namely Bikerman's lattice-based model (Eq. (20)) and the Carnahan–Starling hard-sphere-liquid model (Eq. (27)). Above in this section, we noted some other possible contributions. Simple MF-LDA models are also available for specific

solvent-mediated ion-wall interactions (Eq. (67)) and ion-ion interactions (Eq. (66)).

More complicated effects of statistical correlations can also be included in $u_i^{\rm ex}$ by making it a non-local functional of the ion density-profiles. The simplest prescription of this type is the weighted-density approximation (WDA), where $\mu_{\rm ex}$ for a bulk homogeneous liquid is evaluated with local reference concentrations \bar{c}_i in place of c_i , which are obtained by non-local averaging of the nearby inhomogeneous concentrations.

$$\overline{c}_i(\mathbf{r}) = \int w(|\mathbf{r} - \mathbf{r}'|) c_i(\mathbf{r}') d\mathbf{r}'. \tag{69}$$

Several methods to construct the weight function $w(\mathbf{r})$ are available for general liquids [189,244–246,248] and have been applied in equilibrium MF-WDA electrolyte simulations [195–197,249,250]. For hard-sphere liquids, the simplest and most natural choice for w(r) is the hard-sphere indicator function, $w=3/(4\pi a_i^3)$ for $\mathbf{r} < a_i$ and w=0 for $\mathbf{r} > a_i$, which turns out to be quite successful, so it would be interesting to try to include this particular WDA in electrokinetic models, as a first correction to the LDA. This WDA leads to realistic density oscillations near a surface without the need to fit an empirical wall potential (Eq. (67)) in the LDA. On the other hand, LDA models are much simpler to implement numerically and allow analytical progress, while any non-local continuum model may be intractable for dynamical problems or complicated geometries.

In non-equilibrium thermodynamics [190,322,323], the mass flux densities \mathbf{F}_i are obtained from the phenomenological hypothesis of linear response:

$$\mathbf{F}_i = c_i \mathbf{u} - \sum_j L_{ij} c_j \nabla \mu_j \tag{70}$$

where $\mathbf{f}_j = -c_j \nabla \mu_j$ is the thermodynamic force density (force/volume) acting on species j and L_{ij} is the (symmetric, positive definite) Onsager mobility tensor converting these forces into mean drift velocities in the frame moving with the mass-averaged velocity \mathbf{u} . The mobility tensor is related to the diffusivity tensor by the Einstein relation, $D_{ij} = L_{ij}kT$, and is usually assumed to be diagonal, $D_{ij} = D_i\delta_{ij}$, but this can only be justified for a dilute solution. In a highly concentrated solution, the mobility tensor (or its inverse, the friction tensor) may have significant off-diagonal elements [322,323].

The Onsager mobility in Eq. (70) is generally take to be a constant (i.e. linear response), but in highly concentrated and dissipative liquids, there may be nonlinear concentration dependence. Various models for glassy relaxation [274,275] and granular flow [276] have postulated a power-law decay of the mobility,

$$L_{ij} = L_{ij}^0 \left(1 - \frac{\Phi}{\Phi}\right)^p \tag{71}$$

as the particle volume fraction Φ approaches the jamming or glass transition Φ_c , respectively. The crowding and compression of counterions against a highly charged surface by a large, time-dependent normal electric field may cause a similar, temporary decrease in mobility very close to the surface. Such a nonlinear effect on ion transport would be consistent with the charge-induced viscosity increase proposed above.

With the fluxes defined by Eq. (70), the differential form of mass conservation is

$$\frac{\partial c_i}{\partial t} + \nabla \cdot \mathbf{F}_i = r_i \tag{72}$$

where r_i is the reaction rate density for production (or removal) of ion i, which is usually (but not always [257]) set to zero for electrolytes.

With these further assumptions, the modified Nernst–Planck equations take the general form [130],

$$\frac{\partial c_i}{\partial t} + \nabla \cdot (c_i \mathbf{u}) = \nabla \cdot \left\{ D_i \left[\nabla c_i + c_i \nabla \left(\frac{z_i e \phi + \mu_i^{\text{ex}}}{kT} \right) \right] \right\}$$
 (73)

5.2.3. Electrostatics

The system of modified PNP equations [130] is usually closed by making the mean-field approximation, in which the electrostatic potential self-consistently satisfies Poisson's equation

$$-\nabla \cdot (\varepsilon \nabla \Phi) = \rho = \sum_{i} z_{i} e c_{i}$$
 (74)

where ρ is the mean charge density. The permittivity ε of a polar solvent like water is usually taken as a constant in Eq. (74), but numerous models exist for field-dependent permittivity $\varepsilon(|\nabla \varphi|)$, such as Eq. (34) or Eq. (35), discussed in Section 3.1.6. The classical effect of dielectric saturation reduces the permittivity at large fields due to the alignment of solvent dipoles [155,188,228,256], although an increase in dipole density near a surface may have the opposite effect [254]. The permittivity can also vary with temperature, due to Joule heating or reactions, but here we only consider isothermal systems.

We are not aware of any attempts to go beyond the mean-field approximation (Eq. (74)) in dynamical problems of ion transport or electrokinetics. This would seem to require a simple continuum treatment of correlation effects, ideally leading to a general modification of Eq. (74). Recently, Santangelo [299] derived a simple modified PB equation accounting for ion–ion electrostatic correlations in a one-component plasma [189] near a charged wall in the relevant regime of "intermediate coupling", $\delta_c = \lambda_c/\lambda_D = O(1)$, which suggests modifying Poisson's equation with an additional term,

$$(\lambda_c^2 \nabla^2 - 1) \nabla \cdot (\varepsilon \nabla \phi) = \rho \tag{75}$$

where λ_c is the electrostatic ion–ion correlation length, set by the balance of thermal energy and Coulomb energy in the dielectric medium. Physically, the extra term roughly accounts for interactions between an ion and its correlation hole during thermal fluctuations. The higher derivative of the correction term introduces the possibility of oscillations in the ion densities at the scale of the correlation length. (It also requires additional boundary conditions, discussed below.) The relative importance of the correction term in Eq. (75) is measured by the dimensionless parameter $\delta_c = \lambda_c/\lambda_D$ introduced above, which takes the form $\delta_c z^2 \ell_B/\lambda_D$ for a z:z electrolyte. Since $\delta_c = O(1)$ for concentrated aqueous solutions (and increases if local permittivity decreases), correlation effects could be important in electrokinetics, and Santangelo's equation may provide a useful starting point for analysis. For ionic liquids, correlation effects are even more important, since the diffuse layer shrinks to the molecular scale $(\delta_c \gg 1)$.

5.2.4. Electrochemical hydrodynamics

To determine the mass-averaged solution velocity, ${\bf u}$, we enforce the conservation of linear momentum

$$\rho_m \frac{\partial \mathbf{u}}{\partial t} + \nabla \cdot \mathbf{T} = \mathbf{f} \tag{76}$$

where ρ_m is the total solution mass density (which can be set to its bulk value in most cases), **T** is the hydrodynamic stress tensor (arising from mechanical friction), and $\mathbf{f} = \sum_i \mathbf{f}_i$ is the thermodynamic force density (acting on all the ions, independent of fluid flow). The nonlinear inertial convection term $\mathbf{u} \cdot \nabla \mathbf{u}$ could be added to Eq. (76), but it is typically negligible in nonlinear electrokinetics due to a very small Reynolds number. For the stress tensor, the first approximation is the Newtonian form, $\mathbf{T} = p\mathbf{I} - \mathbf{T}^{(\nu)}$ with contributions from the

dynamic pressure p (to satisfy incompressibility, $\nabla \cdot \mathbf{u} = 0$) and the viscous stress tensor,

$$T_{ij}^{(\nu)} = \eta \left(\frac{\partial u_i}{\partial x_i} + \frac{\partial u_j}{\partial x_i} \right). \tag{77}$$

As explained in Section 4, there may be significant local changes in viscosity near a highly charged surface. For example, the following empirical form combines the viscoelectric effect (Eq. (52)) and charge-induced thickening (Eq. (53)),

$$\eta = \eta_b \left[1 - \left(\frac{\rho}{\rho_i^{\pm}} \right)^2 \right]^{-\beta} (1 + fE^2)^{\gamma}. \tag{78}$$

For simplicity, one could typically set $\gamma = 0$, since E tends to grow with ρ in a similar way, via the MPB equations, as noted above. Alternatively, one could set $\beta = 0$, but that removes any explicit dependence on the effective ion sizes or other modified interactions.

The thermodynamic force \mathbf{f} , which acts as a source of momentum in Eq. (76), can be simplified, if we assume small departures from local thermal equilibrium. We also neglect heat transfer and assume isothermal conditions. In that case, the Gibbs free energy density, $g = \sum_i c_i \mu_i$, varies as

$$\delta g = \delta p_0 + \sum_i \mu_i \delta c_i + \rho \delta \phi = \sum_i (c_i \delta \mu_i + \mu_i \delta c_i)$$
 (79)

where p_0 is the hydrostatic pressure. Taking the variation between adjacent continuum elements, we obtain

$$-\mathbf{f} = \sum_{i} c_{i} \nabla \mu_{i} = \nabla p_{0} + \rho \nabla \Phi$$
 (80)

which is a form of the Gibbs–Duhem relation [190,322], adapted for an isothermal charged system. Note that p_0 includes the osmotic pressure that balances concentration gradients, which takes the form, $kT \sum_i c_i$, in a dilute solution upon inserting Eq. (13) into Eq. (80). In a concentrated solution, the osmotic pressure can take a more complicated, possibly non-algebraic form, but its gradient should still uphold the local Gibbs–Duhem relation (Eq. (80)) near thermal equilibrium.

Since we assume incompressible flow, we can insert Eq. (80) into Eq. (76) and absorb p_0 into the dynamical pressure p. In this way, we arrive at the familiar form of the unsteady Stokes equation,

$$\rho_m \frac{\partial \mathbf{u}}{\partial t} + \nabla \cdot \mathbf{T} = \mathbf{f}_e \tag{81}$$

with an electrostatic force density, $\mathbf{f}_e = -\rho \nabla \varphi$. The unsteady term $\partial \mathbf{u}/\partial t$ in Eq. (81) is often overlooked, but it can be important in nonlinear electrokinetics, e.g. for oscillating momentum boundary layers and vortex shedding in response to AC forcing [16,43].

The Stokes Eq. (81) is the standard description of fluid mechanics at low Reynolds number, which is normally applied in to a dilute solution, but we see that it also holds for an isothermal, concentrated solution near equilibrium, regardless of the form of μ_i^{ex} . In their theory of nonequilbrium thermodynamics, De Groot and Mazur [322] instead assert Eq. (81) as the fundamental expression of momentum conservation, where the "external" or "long-ranged" force \mathbf{f}_e acts as the source of momentum flux in a continuum element, whose internal "short-ranged" forces are described by \mathbf{T} . Here, we show the equivalence of starting with Eq. (76) based on the full thermodynamic force \mathbf{f} for a concentrated solution and deriving Eq. (81) as the quasi-equilibrium limit, where only the external (electrostatic) force \mathbf{f}_e produces momentum. In this limit, which is consistent with the assumption of linear response (Eq. (70)) for the mass fluxes, all other the "chemical" interactions in $\mathbf{f} - \mathbf{f}_e$ only contribute to the (osmotic) pressure.

Non-equilibrium thermodynamics can be extended to account for the electrical polarizability of a concentrated solution [322]. For a linear dielectric medium with variable permittivity ε , the electrostatic force density can be expressed in the familiar form, $\mathbf{f}_e = -\nabla \cdot \mathbf{T}^{(e)}$, where

$$T_{ij}^{(e)} = \varepsilon \left(E_i E_j - \frac{1}{2} \left| E \right|^2 \delta_{ij} \right) \tag{82}$$

is the Maxwell stress tensor [324]. As noted above, in polar solvents, the permittivity should generally decrease in large fields. Various phenomenological models for $\varepsilon(E)$ can be incorporated into the theory of electrokinetics for concentrated solutions, but they complicate analysis and can introduce seemingly unphysical oscillations or singularities in the concentration profiles [260] and are perhaps best avoided, or included only heuristically in the boundary conditions.

5.3. Modified boundary conditions

5.3.1. Electrostatic boundary conditions

For Poisson's equation in the mean-field approximation (Eq. (74)), the electrostatic boundary conditions at a dielectric surface require continuity of the tangential electric field E_t and equate the jump in normal electric displacement εE across the interface to the free charge q_S (which is related to the equilibrium zeta potential) [324]. For a low-dielectric surface with a fixed surface charge density, the internal electric field can often be neglected, yielding the standard boundary condition,

$$\varepsilon \,\hat{\mathbf{n}} \cdot \nabla \phi = q_{\mathsf{S}}. \tag{83}$$

Alternatively, for a metal surface, one can simply fix the potential $\phi = \phi_0$ or allow for a thin dielectric layer (or compact Stern layer) on the surface through the mixed boundary condition [22,27,144,154],

$$\Delta \phi_{\mathsf{S}} = \phi - \phi_{\mathsf{0}} = \lambda_{\mathsf{S}} \hat{n} \cdot \nabla \phi - \frac{q_{\mathsf{S}}}{C_{\mathsf{S}}},\tag{84}$$

where $\lambda_S = \varepsilon h_S/\varepsilon_S$ is an effective thickness of the layer, equal to the true thickness h_S by the ratio of permittivities of the solution ε and the layer ε_S , and $C_S = \varepsilon_S/h_S$ is its capacitance. The boundary condition can also be generalized for voltage-dependent surface capacitance, which makes the surface-layer voltage drop $\Delta \phi_S$ a nonlinear function of the normal electric field [154]. When applying Eq. (84) to a metal electrode, one can set $q_S = 0$ to model the Stern layer as a thin dielectric coating of solvent molecules [228], while specific adsorption of ions would lead to $q_S \neq 0$.

The preceding boundary conditions can be imposed on the mean-field Poisson Eq. (74), but the modified equation for electrostatic correlations (Eq. (75)) introduces a fourth derivative term and requires one more boundary condition on each surface. Charge conservation requires the following boundary condition

$$\hat{n} \cdot \left[\left(\lambda_{c}^{2} \nabla^{2} - 1 \right) \varepsilon \nabla \phi \right] = q_{S} \tag{85}$$

where brackets indicate the jump across the boundary. For consistency with the derivation of Eq. (75), Santangelo sets the second term (jump in mean dielectric displacement) to zero and thus equates the surface charge to the jump in the curvature of the field [299]. For an insulating surface of fixed charge density, this would imply replacing Eq. (83) with two boundary conditions

$$\hat{n} \cdot \nabla \phi = 0 \text{ and } \hat{n} \cdot \lambda_c^2 \nabla^2 (\varepsilon \nabla \phi) = q_S$$
 (86)

For a metal surface with a compact Stern layer modeled as a thin dielectric coating (with a uniform electric field), we would replace Eq. (84) with

$$\phi - \phi_0 = \lambda_S \, \hat{n} \cdot \nabla \phi \text{ and } \hat{n} \cdot \lambda_c^2 \nabla^2 (\varepsilon \nabla \phi) = q_S. \tag{87}$$

This mathematical model provides an interesting opportunity for analysis of correlation effects in electrochemical dynamics and electrokinetics, although it is only a first approximation.

5.3.2. Electrochemical boundary conditions

Standard boundary conditions for the concentration fields equate normal ionic fluxes with surface reaction rates

$$\hat{\mathbf{n}} \cdot \mathbf{F}_i = \mathbf{R}_i(\{c_i\}, \phi, \{\mu_i\}, \dots), \tag{88}$$

which vanish for inert ions (R_i =0). The flux boundary condition can also be generalized for a dynamical Stern layer, which supports tangential ionic fluxes [288,290,291] or adsorption of ions [175,179–181], although some effects of this type are already captured by the modified electrokinetic equations, as noted above. The reaction rate R_i may describe surface adsorption, in which case there is an auxiliary equation for the surface concentration,

$$\frac{\partial c_{s}}{\partial t} + \nabla_{s} \cdot \mathbf{F}_{s} = R_{i}, \tag{89}$$

where the second term allows for surface diffusion. If the kinetics of this reaction are fast (large Damkoller number) and surface transport is slow (small Dukhin–Bikerman number) compared to bulk transport, then the reaction is in quasi-equilibrium. In that case, the surface concentration c_s is given by an adsorption isotherm, which equates the surface and nearby liquid chemical potentials, $\mu_s = \mu_i$. For example, the popular Langmuir isotherm follows from a lattice-gas model of the surface adsorption sites, $\mu_s = kT \ln[c_s/(c_{\rm max} - c_s)]$, with dilute-solution theory for μ_i . The reaction rate R_i may also describe Faradaic electron-transfer reactions, such as electrodeposition (which also involves an adsorption step, and resulting motion of the metal surface) or redox reactions (which alter the charge of ions remaining in the liquid region).

The proper mathematical description of electrochemical reaction kinetics is complex and not fully understood [155]. The standard model in electrochemistry is the Butler–Volmer equation, usually applied across the entire double layer under conditions of electroneutrality [190]. Applying an analogous expression at the molecular level has better theoretical justification and introduces the "Frumkin correction" for diffuse-layer voltage variations [325]. See Ref. [318] for a recent review. For example, for the redox reaction $R \leftrightarrow O + ne^-$, this model asserts Arrhenius kinetics for the forward (anodic) and backward (cathodic) reaction rates,

$$R = k_a c_R e^{-\alpha_0 n e \Delta \Phi_S / kT} - k_c c_0 e^{\alpha_R n e \Delta \Phi_S / kT}, \tag{90}$$

where $k_{\rm a}$ and $k_{\rm c}$ are rate constants for the anodic and cathodic reactions, c_R and c_O are concentrations of species R and O, and α_R and α_O are transfer coefficients defined below $(\alpha_R + \alpha_O = 1)$. The bias voltage $\Delta \phi_{\rm S}$ can be interpreted as the Stern-layer voltage in models of the type we have considered here [191,318,326,327]. This approach has been used to model ACEO [42] and TWEO [151] at reacting electrode arrays in dilute solutions. It is straightforward to include nonlinear differential capacitance of the Stern layer, $C_{\rm S}(\Delta \phi_{\rm S})$, as well [191], but more significant modifications may be needed for concentrated solutions and large voltages.

For consistency with our theoretical framework based on non-equilibrium thermodynamics, the reaction rate should properly be expressed in terms of the electrochemical potentials [328],

$$R = k_0 \left(e^{(\mu_R - \mu_{TS}^{ex})/kT} - e^{(\mu_0 - \mu_{TS}^{ex})/kT} \right), \tag{91}$$

where μ_R and μ_O are the complete electrochemical potentials of the reaction complex in the reduced and oxidized states, and μ_{TS}^{ex} is the excess electrochemical potential in the transition state, and k_0 is an arbitrary rate constant (which can be set by shifting μ_{TS}^{ex}). The Butler–Volmer Eq. (90) follows from dilute-solution theory ($\mu_R^{ex} = \mu_O^{ex} = 0$)

and a purely electrostatic model for the activation barrier which is a linear combination of the electrostatic energy of the reduced and oxidized states, weighted by the transfer coefficients:

$$\mu_{TS}^{\text{ex}} = E_{\text{a}} + \alpha_{\text{R}} q_{\text{R}} \phi + \alpha_{\text{O}} (q_{\text{O}} \phi - ne \phi_{\text{O}})$$
(92)

where $E_{\rm a}$ is a composition-independent activation energy barrier, absorbed into the rate constants $k_{\rm a}$ and $k_{\rm c}$, and $q_{\rm R}$ and $q_{\rm O} = q_{\rm R} + ne$ are the charges of the reduced and oxided states. The general expression (Eq. (91)) can be derived from statistical transition-state theory in a hypothetical local open system, and it contains a variety of possible non-electrostatic influences on the reaction rate, via the excess contributions to the chemical potentials. This approach was recently introduced in the context of ion intercalation in rechargeable-battery materials, where the chemical potential in the electrode, and thus the reaction rate, depends on gradients in the ion concentration [300]. Steric effects were also recently considered in the context of fuel-cell membranes [327], and a form of Eq. (91) was effectively applied. In nonlinear electrokinetics, it may also be necessary to consider more general forms of the reaction rate in Eq. (91), whenever the voltage is large enough to invalidate the dilute-solution approximation close to the surface.

5.3.3. Hydrodynamic boundary conditions

Until recently, almost all theoretical studies in electrokinetics have assumed the no-slip boundary condition for the liquid velocity, $\mathbf{u} = \mathbf{U}$, where \mathbf{U} is the velocity of the surface. With the emergence of microfluidics [1], the phenomenon of hydrodynamic slip has been studied extensively in simple, Newtownian fluids [263,264,266] and interpreted in terms of the Navier boundary condition [329],

$$\Delta \mathbf{u} = \mathbf{u} - \mathbf{U} = b \,\hat{\mathbf{n}} \cdot \nabla \mathbf{u},\tag{93}$$

where the slip $\Delta \mathbf{u}$ is proportional to the shear strain rate via the slip length b. Flow past smooth hydrophilic surfaces have been shown to be consistent with the no-slip hypothesis, but b can reach tens of nanometres for hydrophobic surfaces [267–269] or even several microns over super-hydrophobic textured surfaces with trapped nanobubbles [330–334].

The study of electrokinetic phenomena in the presence of slip was perhaps first pursued by the group of N. V. Churaev [335,336]. For electro-osmotic flow in a microchannel, Kiseleva et al. [335] considered the effect of exponentially varying viscosity $\eta(x)$ near a wall, increasing toward a hydrophilic surface or decreasing toward a hydrophobic surface, and Muller et al. [336] studied the impact of the slip boundary condition Eq. (93), which enhances the flow by a factor $(1 + b/\lambda_D)$ at low voltage [264]. This enhancement of electro-osmosis was recently analyzed and demonstrated by Joly et al. [108] via molecular dynamics simulations and extended to diffusio-osmosis by Ajdari and Bocquet [337]. (The permittivity may also vary near a hydrophobic surface, and this also can affect particle interactions [338].) The possibility of slipenhanced (linear) electro-osmotic flows has generated considerable excitement in nanofluidics [100,339], but so far it has only been analyzed with the classical electrokinetic equations and the simple, purely viscous boundary condition (Eq. (93)).

We suggest using a modified Navier slip boundary condition [340],

$$\Delta \mathbf{u} = \mathbf{M}(\mathbf{T} \cdot \hat{\mathbf{n}}),\tag{94}$$

where $\mathbf{T} \cdot \hat{\mathbf{n}}$ is the total normal traction on the surface due to short-range forces (force/area) and \mathbf{M} is an interfacial mobility tensor (velocity × area/force), which is non-diagonal for anisotropic surfaces. For an isotropic, impermeable surface, the mobility matrix is diagonal, $\mathbf{M} = M\mathbf{I}$, with zero elements for normal flow, and then Eq. (93) is recovered from Eq. (94) with $b = M\eta$.

Using these models, it would be interesting to study the competition of viscoelectric effects (Eq. (78)) and hydrodynamic

slip (Eq. (93) or Eq. (94)) in nonlinear electrokinetic phenomena at polarizable, hydrophobic surfaces in large applied voltages and/or concentrated solutions. The simple low-voltage amplification factor $(1 + b/\lambda_D(c_0))$ associated with Eq. (93) increases with concentration and becomes appreciable when the diffuse-layer thickness becomes smaller than the slip length, so hydrophobic surfaces may counteract the effect of increasing viscosity very close to the surface and allow induced-charge electro-kinetic phenomena to be observed at higher concentrations and voltages. On the other hand, these predictions depend sensitively on the location of the slip plane where the hydrodynamic boundary condition is imposed, and how it relates to the compact-layer plane (OHP, Stern plane, reaction plane, etc.) where the electrochemical boundary conditions are imposed, especially in the concentrated-solutions models. For example, we have seen that charge-induced thickening reduces the flow in the diffuse layer, but this can be counteracted by hydrodynamic slip if the slip plane lies closer to the surface than the thickened region, due to the amplification of viscous stress on the slip plane. We pose the effect of hydrodynamic slip in a highly charged double layer on a metal surface as an interesting open question for future work.

5.4. Thin double layers and diffusion layers

The modified electrokinetic equations and boundary conditions above may be useful in modeling nanoscale electrokinetic phenomena, e.g. taking into account steric effects of finite ion sizes, but at larger scales, where the double layers become thin, matched asymptotic expansions can be used to systematically integrate out the diffuse layer and derive effective boundary conditions on the quasineutral bulk. First, we briefly summarize the results in the typical situation where the voltage is not strong enough to drive the double layer out of equilibrium or fully deplete the bulk salt concentration, due to diffusion limitation. In that case, the ion transport Eq. (72) remain unchanged in the bulk, but Poisson's Eq. (74) is replaced by the condition of electroneutrality, $\sum_i z_i e c_i = 0$. The fluid equations are also unchanged, and bulk viscosity variations can usually be neglected.

As noted above, chemical potentials are approximately constant (or "quasi-equilibrium" holds) in the normal direction across a thin double layer. For the ionic concentrations, the boundary conditions then take the form of surface conservation laws [114],

$$\frac{\partial \Gamma_i}{\partial t} + \nabla_s \cdot \mathbf{F}_i^{(s)} = \hat{n} \cdot \mathbf{F}_i - R_i, \tag{95}$$

where $\Gamma_i(\Psi_D, \{c_i\})$ is the excess concentration of species i per unit area, $\nabla_s \cdot \mathbf{F}_i^{(s)}(\Psi_D, \{c_i\})$ is the surface divergence of the integrated tangential flux in the diffuse layer, $\hat{n} \cdot \mathbf{F}_i$ is the normal flux from the bulk, and R_i ($\Psi_D, \{c_i\}$) is the Faradaic reaction rate density at the surface, evaluated in terms of the bulk variables, which thus includes the Frumkin correction. See Ref. [114] for expressions for Γ_i and $\mathbf{F}_i^{(s)}$ using Bikerman's model, neglecting convective fluxes, and Refs. [154,318,326,341] for expressions for R_i for Faradaic reactions in a dilute solution, neglecting tangential transport. Eq. (95) generalizes the RC boundary condition (Eq. (2)).

Integrating over the diffuse-layer also yields a "first kind" effective slip boundary condition for the bulk fluid velocity,

$$\mathbf{u}_{s} = b^{(eo)} \mathbf{E}_{t} - \sum_{i} b_{i}^{(do)} kT \nabla_{t} \ln \frac{c_{i}}{c_{0}}, \tag{96}$$

where the first term describes electro-osmosis driven by the bulk tangential field with $b^{(eo)}(\Psi_{\rm D}, \{c_i\})$ given by Eq. (49) and various approximations above. The second term describes diffusio-osmosis in response to tangential bulk salt concentration gradients [8,112,123, 177,342]. The diffusio-osmotic mobilities $b_i^{(do)}(\Psi_{\rm D}, \{c_i\})$ can be systematically derived from the full transport equations above in the limit of thin

double layers, following the asymptotic analysis of Prieve et al. [177] or Rubinstein and Zaltzman [123,124]. Simple expressions can be derived for dilute-solution theory, such as

$$\mathbf{u}_{\mathrm{s}} = \frac{\varepsilon_{\mathrm{b}}}{\eta_{\mathrm{b}}} \left[\zeta \mathbf{E}_{\mathrm{t}} - 4 \left(\frac{kT}{ze} \right)^{2} \ln \left(\cosh \left(\frac{ze\zeta}{4kT} \right) \nabla_{\mathrm{t}} \ln \frac{c}{c_{\mathrm{0}}} \right) \right]$$
(97)

for a dilute z:z electrolyte, where $c = c_+ = c_-$ is the quasi-neutral bulk salt concentration. (Equivalent forms are in Refs. [123,177], and this corrects a missing factor of 4 in Eq. (111) of Ref. [115].). More cumbersome expressions, which are not expressible in terms of elementary functions, result from modified equations with volume constraints [260]. Similar asymptotic methods can also express the effective slip boundary condition in terms of bulk electrochemical potential gradients, $\{\nabla_t \mu_i\}$.

In our many examples of induced-charge electrokinetic phenomena with blocking surfaces, we have assumed "weakly nonlinear" dynamics [129,131], where the bulk concentration is not significantly perturbed. Under "strongly nonlinear" dynamics at large voltages, even with blocking electrodes [129,174–176,179,343,344], strong bulk concentration gradients can develop, and the other terms in Eqs. (95) and (96) become important [112,123,124]. Although steric effects generally reduce the importance of surface conduction (smaller Dukhin-Bikerman number) compared to dilute-solution theory since there are not nearly as many ions in the double layer [60], diffusio-osmosis, concentration polarization, and diffusion-layer electro-convection [151] are affected less and could be significant. In addition to Faradaic reactions, other sources of normal ion flux, such as salt adsorption by the diffuse-charge layers and Langmuir adsorption of ions on the surface, can also produce time-depedent diffusion layers (thicker than the diffuse charge layer, but thinner than the bulk region) oscillating at twice the frequency of the AC forcing, although these layers are weakly charged and may not have a large effect on the effective fluid slip [175,176,179]. All of the problems we have considered above should be revisited in the strongly nonlinear regime to better understand the predictions of the modified electrokinetic equations, but this is beyond the scope of the paper.

As noted in Section 2, the effects of Faradaic reactions or other mechanisms for normal ionic flux are still poorly understand in nonlinear electrokinetics, even for thin double layers. Normal currents can disturb the quasi-equilibrium structure of the double layer, even at small currents (in the Helmholtz limit $\delta \rightarrow 0$), and lead to seemingly reverse ICEO flows [22]. Concentration gradients can also develop due to normal ionic fluxes under diffusion limitation. If the bulk salt concentration approaches zero, at a limiting current, the quasiequilibrium diffuse layer expands into a non-equilibrium space charge layer and drives second-kind electro-osmotic flows [113] and hydrodynamic instability [122,124]. The classical electrokinetic equations suffice in that case, since the decreasing concentration only helps to validate dilute-solution theory. In the case of inducedcharge electrokinetic phenomena, however, the strongly nonlinear regime is just beginning to be explored and may require modeling with modified electrokinetic equations.

6. Conclusion

We have provided a critical review of recent work in nonlinear "induced-charge" electrokinetics, comparing theory to experiment for the first time across a wide range of phenomena to extract general trends. In doing so, we were naturally led to question the theoretical foundations of the field and develop modified equations for electrokinetics in concentrated solutions at large voltages. These equations may find applications in diverse areas of electrochemistry and fluid mechanics. A crucial aspect of this effort was to survey microscopic models of electrolytes from different fields, where convection and charge relaxation are neglected. Our experience shows the importance of integrating knowledge across scientific communities. For example,

we managed to find *seven* independent formulations of Bikerman's model (1942) from 1947 to 1997 and two rediscoveries of Freise's capacitance formula (1952) in 2007, each leading to separate literatures without any cross references (Section 3.1.2).

We have argued that many new nonlinear phenomena can arise at large induced voltages, and we focused on three that could play a major role in induced-charge electrokinetics: (i) crowding of counterions against a blocking surface (Fig. 4) decreases the differential capacitance (Fig. 5), which may explain high frequency flow reversal in ACEO pumps (Fig. 10) and imply ion-specific mobility of polarizable particles in large fields (Fig. 12); (ii) a charge-induced viscosity increase upon ion crowding (Fig. 15) reduces the effective zeta potential (Fig. 17), which implies flow decay with increasing concentration and an additional source of ion-specificity (Fig. 20); and (iii) each of these effects is enhanced by dielectric saturation of the solution in large electric fields (Fig. 9). To illustrate these phenomena, we have derived extensive analytical formulae based on simple models in the mean-field and local-density approximations (MF-LDA), including lattice-gas and hard-sphere models for steric effects of finite ion sizes, as well as various postulates of chargeinduced thickening leading to modified electro-osmotic slip formulae.

We have also developed a theoretical framework for electrokinetics based on non-equilibrium thermodynamics in a concentrated solution (Section 5). Although motivated by induced-charge electrokinetics, these general equations and boundary conditions could find applications in many other areas involving nanoscale electrochemical transport. Our examples of MF-LDA models focusing on the effects above should be refined and extended in future work, e.g. to account for various solvent effects, specific adsorption of ions, and Faradaic reactions, and we have reviewed some of the relevant literature for guidance. Especially for multivalent ions, it may be necessary to go beyond the MF approximation to account for electrostatic correlations, which we alter the inner double-layer structure and could contribute to charge-induced thickening. A proper description of volume constraints may require going beyond the LDA, especially very close to a surface, to account for short-range correlations and related density oscillations.

Legend has it that Wolfgang Pauli once said, "if God made materials, then surfaces are the work of the Devil". At end of this study, it is tempting to draw the same conclusion, given the complexity of possible phenomena occurring at large surface potentials and our inability to devise a single model to predict all the experimental data. We remain optimistic, however, that simple, predictive models will follow from improved nanoscale understanding of the double layer.

Our study raises an important general question for continuum modeling, "Where should the continuum region end and give way to a boundary condition?" This question has received much attention recently in the context of hydrodynamic slip, but the situation is much more complicated for electrochemical relaxation and electrokinetic phenomena. The pioneering papers of Stern [183] and Bikerman [59] introduced two opposing, general perspectives, which provide the historical context for our work. Stern first proposed describing the outer "diffuse part" of the double layer with dilute-solution theory, while lumping any discrepancies into an empirical boundary condition on the inner "compact layer". Bikerman then showed that a similar finite-size cutoff of dilute-solution theory could instead be obtained by modifying the bulk equations for a concentrated solution, without adjusting the boundary condition. By the latter half of the century, Stern's approach became widely adopted through simple empirical models for the compact layer, and Bikerman's paper was essentially forgotten.

We have argued that Bikerman's perspective should be revisited, especially for extreme conditions of large applied voltage, salt concentration, and/or frequency, since otherwise it is not clear how compact-layer boundary conditions should change to describe a dynamical region of nonlinear response near the surface. Bikerman's

perspective also applies more easily to nontrivial nanoscale geometries, where the classical concepts of "Stern plane" and "slip plane" are less well defined. We have shown that simple continuum equations for ion crowding, dielectric saturation, and viscoelectric response all predict that the compact layer and slip plane both effectively advance into the solution with increasing surface charge, but without the need to define these empirical concepts. On the other hand, Stern's perspective remains attractive for mathematical modeling, since it preserves simple equations for the fluid domain and lumps complicated molecular details into boundary conditions, so perhaps a combined approach is needed. Certainly, true surface effects, such as specific adsorption and Faradaic reactions, require effective boundary conditions, consistent with any modifications of the bulk equations (Section 5.2).

In our opinion, it remains a grand challenge to describe double-layer structure, electrochemical relaxation, and ICEO flow at a polarizable surface over vast parameter ranges, from 10 mV to 10 V in voltage, 0 to 100 kHz in frequency, and 1 μ M to 1 M in ionic strength, using a simple — but not over-simplified — mathematical model, amenable to analytical results (in idealized limits) and numerical simulations (for typical experimental situations). The upper extremes of these conditions correspond to a new regime for the theory of electrokinetic phenomena, where counterions become crowded during time-dependent relaxation and flow near a highly charged surface. Nanoscale experiments and molecular dynamics simulations will be crucial to further develop and validate various theoretical postulates. If properly validated, we believe that modified mathematical models can advance our understanding and better predict experimental observations.

Acknowledgements

This research was supported by the National Science Foundation, under Contract DMS-0707641 (MZB). AA acknowledges the hospitality of MIT and financial help from ANR grant Nanodrive. MZB acknowledges the hospitality of ESPCI and support from the Paris Sciences Chair. MZB and MSK also thank A. Ramos for helpful discussions, made possible by the MIT-Spain program. We are also grateful to P. M. Biesheuvel, Y. Levin, J. R. Macdonald, and the anonymous referees for comments and important references.

References

- [1] Stone H, Stroock A, Ajdari A. Engineering flows in small devices: microfluidics toward a lab-on-a-chip. Annu Rev Fluid Mech 2004;36:381–411.
- [2] Squires TM, Quake SR. Microfluidics: fluid physics on the nanoliter scale. Rev Mod Phys 2005;77:977–1026.
- [3] Laser DJ, Santiago JG. A review of micropumps. J Micromechanics Microengineering 2004;14:R35–64.
- [4] Lyklema J. Electrokinetics after Smoluchowski. Colloids Surf A 2003;222:5–14.
- Hunter RJ. Foundations of colloid science. Oxford: Oxford University Press; 2001.
 Lyklema J. Fundamentals of interface and colloid science. Solid-liquid interfaces, vol. II. San Diego, CA: Academic Press Limited; 1995.
- [7] Russel WB, Saville D, Schowalter WR. Colloidal dispersions. Cambridge, England: Cambridge University Press; 1989.
- [8] Anderson JL. Colloid transport by interfacial forces. Annu Rev Fluid Mech 1989;21:61–99.
- [9] Dukhin SS. Electrochemical characterization of the surface of a small particle and nonequilibrium electric surface phenomena. Adv Colloid Interface Sci 1995;61:17–49.
- [10] Delgado A, González-Caballero F, Hunter R, Koopal L, Lyklema J. Measurement and interpretation of electrokinetic phenomena. J Colloid Interface Sci 2007;309:194–224.
 [11] Ramos A, Morgan H, Green NG, Castellanos A, AC electric-field-induced fluid flow
- in microelectrodes. J Colloid Interface Sci 1999;217:420–2. [12] Ajdari A. AC pumping of liquids. Phys Rev E 2000;61:R45–8.
- [13] Bazant MZ. AC electro-osmotic flow. In: Li D, editor. Encyclopedia of microfluidics and nanofluidics, Vol. Part 1. Springer; 2008. p. 8–14.
- [14] Bazant MZ. Nonlinear electrokinetic phenomena. In: Li D, editor. Encyclopedia of microfluidics and nanofluidics, Vol. Part 14. Springer; 2008. p. 1461–70.
- [15] Bazant MZ, Squires TM. Induced-charge electro-kinetic phenomena: theory and microfluidic applications. Phys Rev Lett 2004;92:066101.
- [16] Squires TM, Bazant MZ. Induced-charge electro-osmosis. J Fluid Mech 2004;509: 217–52

- [17] Squires TM. Induced-charge electrokinetics: fundamental challenges and opportunities. Lab on a Chip 2009;9:2477-83.
- [18] Murtsovkin VA. Nonlinear flows near polarized disperse particles. Colloid J
- [19] Bazant MZ. Electrokinetic motion of polarizable particles. In: Li D, editor. Encyclopedia of microfluidics and nanofluidics, Vol. Part 5. Springer; 2008. n 522-9
- [20] Levitan JA, Devasenathipathy S, Studer V, Ben Y, Thorsen T, Squires TM, et al. Experimental observation of induced-charge electro-osmosis around a metal wire in a microchannel. Colloids Surf A 2005;267:122-32.
- [21] Harnett CK, Templeton J, Dunphy-Guzman KA, Senousya YM, Kanouff MP. Model based design of a microfluidic mixer driven by induced charge electroosmosis. Lab Chip 2008;8:565-72.
- [22] Lacoste D, Menon GI, Bazant MZ, Joanny JF. Electrostatic and electrokinetic contributions to the elastic moduli of a driven membrane. Eur Phys I E 2009:28:
- [23] Squires TM, Bazant MZ. Breaking symmetries in induced-charge electro-osmosis and electrophoresis. J Fluid Mech 2006;560:65-101.
- [24] Yariv E. Induced-charge electrophoresis of nonspherical particles. Phys Fluids 2005;17:051702.
- [25] Gangwal S, Cayre OJ, Bazant MZ, Velev OD. Induced-charge electrophoresis of metallo-dielectric particles. Phys Rev Lett 2008;100:058302.
- [26] Thamida SK, Chang H-C. Nonlinear electrokinetic ejection and entrainment due
- to polarization at nearly insulated wedges. Phys Fluids 2002;14:4315. [27] Yossifon G, Frankel I, Miloh T. On electro-osmotic flows through microchannel
- junctions. Phys Fluids 2006;18:117108. [28] Gamayunov NI, Murtsovkin VA, Dukhin AS. Pair interaction of particles in electric field. 1. Features of hydrodynamic interaction of polarized particles. Colloid I USSR 1986;48:197-203.
- [29] Murtsovkin VA, Mantrov GI. Steady flows in the neighborhood of a drop of mercury with the application of a variable external electric field. Colloid J USSR 1991:53:240-4
- [30] Gamayunov NI, Mantrov GI, Murtsovkin VA. Study of flows induced in the vicinity of conducting particles by an external electric field. Colloid J 1992;54: 20-3.
- [31] Green NG, Ramos A, González A, Morgan H, Castellanos A. Fluid flow induced by nonuniform ac electric fields in electrolytes on microelectrodes. I. Experimental measurements. Phys Rev E 2000;61:4011-8.
- [32] González A, Ramos A, Green NG, Castellanos A, Morgan H. Fluid flow induced by non-uniform ac electric fields in electrolytes on microelectrodes. II. A linear double-layer analysis. Phys Rev E 2000;61:4019.
- [33] Green NG, Ramos A, González A, Castellanos A, Morgan H. Fluid flow induced by nonuniform ac electric fields in electrolytes on microelectrodes. III. Observation of streamlines and numerical simulation. Phys Rev E 2002;66:026305.
- [34] Brown ABD, Smith CG, Rennie AR. Pumping of water with ac electric fields
- applied to asymmetric pairs of microelectrodes. Phys Rev E 2000;63:016305.
 [35] Ramos A, González A, Castellanos A, Green NG, Morgan H. Pumping of liquids with ac voltages applied to asymmetric pairs of microelectrodes. Phys Rev E 2003;67:056302.
- [36] Studer V, Pépin A, Chen Y, Ajdari A. Fabrication of microfluidic devices for ac electrokinetic fluid pumping. Microelectron Eng 2002;61:915-20.
- [37] Mpholo M, Smith CG, Brown ABD. Low voltage plug flow pumping using anisotropic electrode arrays. Sens Actuators B 2003:92:262-8.
- [38] Studer V, Pépin A, Chen Y, Ajdari A. An integrated ac electrokinetic pump in a microfluidic loop for fast tunable flow control. Analyst 2004;129;944-9, doi:10.1039/b408382m.
- [39] Debesset S, Hayden CJ, Dalton C, Eijkel JCT, Manz A. An AC electroosmotic micropump for circular chromatographic applications. Lab Chip 2004;4: 396-400
- [40] Urbanski IP, Levitan IA, Bazant MZ, Thorsen T, Fast AC electro-osmotic pumps with non-planar electrodes. Appl Phys Lett 2006;89:143508.
- [41] Bazant MZ, Urbanski JP, Levitan JA, Subramanian K, Kilic MS, Jones A, et al. Electrolyte dependence of AC electro-osmosis. In: Viovy JL, Tabeling P, Descroix S, Malaquin L, editors. Micro total analysis systems 2007, vol. 1. Chemical and Biological Microsystems Society; 2007. p. 285–7.
- [42] Olesen LH, Bruus H, Ajdari A. AC electrokinetic micropumps: the effect of geometrical confinement faradaic current injection and nonlinear surface capacitance. Phys Rev E 2006;73:056313.
- [43] Olesen LH. AC electrokinetic micropumps, Ph.D. thesis, Danish Technical University
- [44] Bazant MZ, Ben Y. Theoretical prediction of fast 3d AC electro-osmotic pumps. Lab Chip 2006:6:1455-61.
- [45] Urbanski IP, Levitan IA, Burch DN, Thorsen T, Bazant MZ, The effect of step height on the performance of AC electro-osmotic microfluidic pumps. I Colloid Interface Sci 2006:309:332-41.
- [46] Weiss B, Hilber W, Holly R, Gittler P, Jakoby B, Hingerl K. Dielectrophoretic particle dynamics in alternating-current electro-osmotic micropumps. Appl Phys Lett 2008:92(18):184101.
- [47] Hilber W, Weiss B, Mikolasek M, Holly R, Hingerl K, Jakoby B. Particle manipulation using 3d ac electro-osmotic micropumps. J Micromechanics Microengineering 2008;18(6):064016 6 pp.
- [48] Huang CC, Bazant MZ, Thorsen T. Ultrafast high-pressure ac electro-osmotic pumps for portable biomedical microfluidics. Lab on a Chip 2009, doi:10.1039/b915979g.
- [49] Cahill BP, Heyderman LJ, Gobrecht J, Stemmer A. Electro-osmotic streaming on application of traveling-wave electric fields. Phys Rev E 2004;70:036305.
- [50] Ramos A, Morgan H, Green NG, Gonzalez A, Castellanos A. Pumping of liquids with traveling-wave electro-osmosis. J Appl Phys 2005;97:084906.

- [51] García-Sanchez P, Ramos A, Green NG, Morgan H. Experiments on AC electrokinetic pumping of liquids using arrays of microelectrodes. IEEE Trans Dielectr Electr Insul 2006;13:670-7.
- [52] Ramos A, González A, García-Sánchez P, Castellanos A. A linear analysis of the effect of faradaic currents on traveling-wave electroosmosis. J Colloid Interface Sci 2007;309:323-31.
- [53] Rose KA, Santiago JG. Rotational electrophoresis of striped metallic microrods. Phys Rev E 2006:75:197-203.
- [54] Saintillan D, Darve E, Shaqfeh ESG. Hydrodynamic interactions in the inducedcharge electrophoresis of colloidal rod dispersions. J Fluid Mech 2006;563:223-59.
- [55] M. S. Kilic, M. Z. Bazant, Induced-charge electrophoresis near an insulating wall, arXiv:0712.0453v1 [cond-mat.mtrl-sci].
- [56] Bazant MZ, Kilic MS, Ajdari A. A theory of electrokinetics at highly charged surfaces. ELKIN International Electrokinetics Meeting, Nancy, France, 25-29 June; 2006.
- [57] Bazant MZ, Kilic MS, Storey BD, Ajdari A. Nonlinear electrokinetics at large voltages, arXiv:cond-mat/0703035v2 [cond-mat.other] (2007).
- [58] Bazant MZ, Kilic MS, Storey BD, Ajdari A. Nonlinear electrokinetics at large voltages. New J Phys 2009;11:075016.
- [59] Bikerman JJ. Structure and capacity of the electrical double layer. Philos Mag 1942:33:384.
- [60] Kilic MS, Bazant MZ, Ajdari A. Steric effects in the dynamics of electrolytes at large applied voltages: I Double-layer charging. Phys Rev E 2007;75:033702.
- [61] Lue L, Zoeller N, Blankschtein D. Incorporation of nonelectrostatic interactions in the Poisson Boltzmann equation. Langmuir 1999;15:3726-30.
- [62] Biesheuvel PM, van Soestbergen M. Counterion volume effects in mixed electrical double layers. J Colloid Interface Sci 2007;316:490-9.
- [63] Lyklema J, Overbeek JTG. On the interpretation of electrokinetic potentials. Colloid Interface Sci 1961;16:501–12.
- [64] Lyklema J. On the slip process in electrokinetics. Colloids Surf A Physicochem Eng Asp 1994;92:41-9.
- [65] Dukhin AS. Biospecific mechanism of double layer formation and peculiarities of
- cell electrophoresis. Colloids Surf A 1993;73:29-48. [66] Dukhin AS, Dukhin SS. Aperiodic capillary electrophoresis method using alternating current electric field for separation of macromolecules. Electrophoresis 2005;26:2149-53.
- Storey BD, Edwards LR, Kilic MS, Bazant MZ. Steric effects on ac electro-osmosis in dilute electrolytes. Phys Rev E 2008;77 art. no. 036317.
- [68] Cervera J, Manzanares JA, Mafé S. Ion size effects on the current efficiency of narrow charged pores. J Membr Sci 2001;191:179-87.
- [69] Cervera J, García-Morales V, Pellicer J. Ion size effects on the electrokinetic flow in nanoporous membranes caused by concentration gradients. J Phys Chem B 2003;107:8300-9.
- López-Garca J, Aranda-Rascón M, Horno J. Electrical double layer around a spherical colloid particle: the excluded volume effect. J Colloid Interface Sci 2007:316:196-201.
- [71] López-Garc'a I. Aranda-Rascón M. Horno I. Excluded volume effect on the electrophoretic mobility of colloidal particles. J Colloid Interface Sci 2008;323:146–52.
- [72] Aranda-Rascón M, Grosse C, López-García J, Horno J. Electrokinetics of suspended charged particles taking into account the excluded volume effect. J Colloid Interface Sci 2009;335:250-6.
- [73] Aranda-Rascón M, Grosse C, López-García J, Horno J. nßuence of the Þnite ion size on the predictions of the standard electrokinetic model: frequency response. Colloid Interface Sci 2009;335:250-6.
- [74] Wiegel FW, Strating P. Distribution of electrolytes with excluded volume around a charged DNA molecule. Mod Phys Lett B 1993;7:483-90.
- [75] Baker-Jarvis J, Riddle B, Young AM. Ion dynamics near charged electrodes with excluded volume effect, IEEE Trans Dielectr Electr Insul 1999;6:226-35.
- [76] Borukhov I, Andelman D, Orland H. Steric effects in electrolytes: a modified Poisson–Boltzmann approach. Phys Rev Lett 1997;79:435–8.
- Liu Y, Liu M, Lau WM, Yang J. Ion size and image effect on electrokinetic flows. Langmuir 2008;24:2884-91.
- [78] Outhwaite C, Bhuiyan L. Theory of the electric double layer using a modified Poisson-Boltzmann equation. J Chem Soc Faraday Trans 1980;2(76):1388-408.
- [79] Outhwaite C, Bhuiyan L. An improved modified Poisson-Boltzmann equation in electric-double-layer theory. J Chem Soc Faraday Trans 1983;2(78):707–18.
- [80] Bhuiyan L, Outhwaite C. Comparison of the modified Poisson-Boltzmann theory with recent density functional theory and simulation results in the planar electric double layer. Phys Chem Chem Phys 2004;6:3467-73.
- [81] Kornyshev AA. Double-layer in ionic liquids: paradigm change? J Phys Chem B 2007;111:5545-57.
- [82] Fedorov MV. Kornyshev AA. Towards understanding the structure and capacitance of electrical double layer in ionic liquids. Electrochimica Acta 2008;53(23):6835-40. [83] Fedorov MV, Kornyshev AA. Ionic liquid near a charged wall: structure and
- capacitance of electrical double layer. J Phys Chem B 2008;112(38):11868-72. [84] Oldham KV. A Gouy-Chapman-Stern model of the double layer at a metal/ionic
- liquid interface. Journal of Electroanalytical Chemistry 2008;613:131-8. [85] Grimley TB, Mott NF. The contact between a solid and a liquid electrolyte. Discuss
- Faraday Soc 1947;1:3-11. [86] Grimley TB. The contact between a solid and an electrolyte. Proc R Soc Lond Ser A
- 1950;201:40-61. [87] Macdonald JR. Layered lattice gas model for the metal-electrolyte interface. Surf
- Sci 1982;116:135-47.
- [88] Lauw Y, Horne MD, Rodopoulos T, Leermakers FAM. Room-temperature ionic liquids: excluded volume and ion polarizability effects in the electrical doublelayer structure and capacitance. Phys Rev Lett 2009:117801.

- [89] Eijkel J, van den Berg A. Nanofluidics: what is it and what can we expect from it? Microfluidics Nanofluidics 2005:1(3):249-67.
- Schoch RB, Han J, Renaud P. Transport phenomena in nanofluidics. Rev Mod Phys 2008:80(3):839-83.
- Zheng Z, Hansford DJ, Conlisk AT. Effect of multivalent ions on electroosmotic flow in micro- and nanochannels. Electrophoresis 2003;24:3006-17.
- [92] Pennathur S. Santiago IG. Electrokinetic transport in nanochannels, 1, Theory, Anal Chem 2005:77:6772-81.
- Pennathur S, Santiago JG. Electrokinetic transport in nanochannels. 2. Experiments. Anal Chem 2005;77:6782-9.
- [94] Baldessari F, Santiago JG. Electrophoresis in nanochannels: brief reivew and speculation. J Nanobiotechnol 2006;4:12.
- Morrison FA, Osterle JF. Electrokinetic energy conversion in ultrafine capillaries. I Chem Phys 1965;43:2111-5.
- Yao SH, Santiago JG. Porous glass electroosmotic pumps: theory. J Colloid Interface Sci 2003;268(1):133-42.
- [97] Daiguji H, Yang PD, Szeri AJ, Majumdar A. Electrochemomechanical energy conversion in nanofluidic channels. Nano Lett 2004;4(12):2315-21
- van der Heyden FHJ, Bonthuis DJ, Stein D, Meyer C, Dekker C. Electrokinetic energy conversion efficiency in nanofluidic channels. Nano Lett 2006;6(10):
- [99] van der Heyden FHJ, Bonthuis DJ, Stein D, Meyer C, Dekker C. Power generation by pressure-driven transport of ions in nanofluidic channels. Nano Lett 2007;7
- [100] Pennathur S, Eijkel JCT, van den Berg A. Energy conversion in microsystems: is there a role for micro/nanofluidics? Lab Chip 2007;7(10):1234-7, doi:10.1039/ b712893m.
- [101] Yossifon G, Mushenheim P, Chang YC, Chang HC. Nonlinear current-voltage characteristics of nanochannels. Phys Rev E 2009;79:046305.
- [102] Mani A, Zangle TA, Santiago JG. On the propagation of concentration polarization from microchannel/nanochannel interfaces part i: analytical model and characteristic analysis. Langmuir 2009;25:3898-908.
- [103] Zangle TA, Mani A, Santiago JG. On the propagation of concentration polarization from microchannel/nanochannel interfaces part ii: numerical and experimental study. Langmuir 2009;25:3909-16.
- [104] Lyklema J, Rovillard S, De Coninck J. Electrokinetics: the properties of the stagnant layer unraveled. Langmuir 1998;14(20):5659–63.
- [105] Freund J. Electroosmosis in a nano-meter scale channel studied by atomistic simulation. J Chem Phys 2002;116:2194–200.
- [106] Qiao R, Aluru NR. Ion concentrations and velocity profiles in nanochannel electroosmotic flows. J Chem Phys 2003;118:4692–701.
- [107] Thompson AP. Nonequilibrium molecular dynamics simulation of electro-osmotic flow in a charged nanopore. J Chem Phys 2003;119(14):7503-11, doi:10.1063/ 1 1609194
- [108] Joly L, Ybert C, Trizac E, Bocquet L. Hydrodynamics within the electric double layer on slipping surfaces. Phys Rev Lett 2004;93 art. no. 257805.
- [109] Lorenz CD, Crozier PS, Anderson JA, Travesset A. Molecular dynamics of ionic transport and electrokinetic effects in realistic silica channels. J Phys Chem C 2008;112(27):10222–32, doi:10.1021/jp711510k.
- [110] Mishchuk NA, Dukhin SS. Electrophoresis of solid particles at large peclet numbers. Electrophoresis 2002;23:2012-22.
- [111] Shilov V, Barany Ŝ, Grosse C, Shramko O. Field-induced disturbance of the double layer electro-neutrality and non-linear electrophoresis. Adv Colloid Interface Sci 2003;104:159-73.
- [112] Dukhin SS, Derjaguin BV. Surface and colloid science, vol. 7. New York: Academic Press; 1974. Ch. 2.
- [113] Dukhin SS. Non-equilibrium electric surface phenomena. Adv Colloid Interface Sci 1993:44:1-134.
- [114] Chu KT, Bazant MZ. Surface conservation laws at microscopically diffuse interfaces. J Colloid Interface Sci 2007;315:319–29.
- Khair AS, Squires TM. Fundamental aspects of concentration polarization arising from nonuniform electrokinetic transport. Phys Fluids 2008;20:087102.
- [116] Dukhin SS. Electrokinetic phenomena of the second kind and their applications. Adv Colloid Interface Sci 1991;35:173-96.
- [117] Mishchuk NA, Dukhin SS. Electrokinetic phenomena of the second kind. Interfacial electrokinetics and electrophoresis. CRC Press; 2001. p. 241. chapter 10.
- [118] Mishchuk NA, Takhistov PV. Electroosmosis of the second kind. Colloids Surf A 1995;95:119-31.
- [119] Barany S, Mishchuk NA, Prieve DC. Superfast electrophoresis of conducting dispersed particles. J Colloid Interface Sci 1998;207:240-50.
- [120] Ben Y, Chang H-C. Nonlinear smoluchowski slip velocity and micro-vortex generation. J Fluid Mech 2002;461:229–38.
- [121] Barinova NO, Mishchuk NA, Nesmeyanova TA. Electroosmosis at spherical and cylindrical metal surfaces. Colloid J 2008;70:695-702.
- [122] Rubinstein I, Zaltzman B. Electro-osmotically induced convection at a permselective membrane. Phys Rev E 2000;62:2238-51.
- [123] Rubinstein I, Zaltzman B. Electro-osmotic slip of the second kind and instability in concentration polarization at electrodialysis membranes, Math Models Methods Appl Sci 2001;2:263–99.
- [124] Zaltzman B, Rubinstein I. Electro-osmotic slip and electroconvective instability. J Fluid Mech 2007;579:173-226.
- [125] Kim SJ, Wang Y, Lee JH, Jang H, Han J. Concentration polarization and nonlinear electrokinetic flow near a nanofluidic channel. Phys Rev Lett 2007;99:044501.
- [126] Yossifon G, Chang H-C. Selection of non-equilibrium over-limiting currents: universal depletion layer formation dynamics and vortex instability. Phys Rev Lett 2008;101:254501.

- [127] Leinweber FC, Tallerek U. Nonequilibrium electrokinetic effects in beds of ionpermselective particles. Langmuir 2004;20:11637-48.
- Tallarek U, Leinweber FC, Nischang I. Perspective on concentration polarization effects in electrochromographic separations. Electrophoresis 2005;26:391-404.
- [129] Bazant MZ, Thornton K, Ajdari A. Diffuse charge dynamics in electrochemical systems. Phys Rev E 2004;70:021506.
- [130] Kilic MS, Bazant MZ, Ajdari A. Steric effects on the dynamics of electrolytes at large applied voltages: II modified Nernst-Planck equations, Phys Rev E 2007;75:034702.
- Chu KT, Bazant MZ. Nonlinear electrochemical relaxation around conductors. Phys Rev E 2006;74:060601.
- [132] Bown MR, Meinhart CD. AC electroosmotic flow in a dna concentrator. J Microfluidics Nanofluidics 2006;2:513-23.
- [133] Loucaides N, Ramos A, Georghiou GE. Novel systems for configurable AC electroosmotic pumping. J Microfluidics Nanofluidics 2007;3:709–14.
- [134] Burch DN, Bazant MZ. Design principle for improved three-dimensional ac electro-osmotic pumps. Phys Rev E 2008;77 art. no. 055303(R).
- [135] Nadal F, Argoul F, Hanusse P, Pouligny B, Ajdari A. Electrically induced interactions between colloidal particles in the vicinity of a conducting plane, Phys. Rev. E 65.
- Nadal F, Argoul F, Kestener P, Pouligny B, Ybert C, Ajdari A. Electrically-induced flows in the vicinity of a dielectric stripe on a conducting plane. Eur Phys J E 2002;9:387-99.
- Ristenpart WD, Aksay IA, Saville DA. Electrically guided assembly of planar superlattices in binary colloidal suspensions. Phys Rev Lett 2003;90:128303.
- [138] Ristenpart WD, Aksay IA, Saville DA. Ehd flow around a colloidal particle near an electrode with an oscillating potential. J Fluid Mech 2007;575:83-109.
- [139] Zhao H, Bau HH. Microfluidic chaotic stirrer utilizing induced-charge electroosmosis. Phys Rev E 2007;75:066217.
- [140] Wu Z, Li D. Mixing and flow regulating by induced-charge electrokinetic flow in a microchannel with a pair of conducting triangle hurdles. Microfluidics Nanofluidics 2008;5(1):65-76.
- [141] Wu Z, Li D. Micromixing using induced-charge electrokinetic flow. Electrochim Acta 2008:53(19):5827-35
- [142] Gregersen MM, Okkels F, Bazant MZ, Bruus H. Topology and shape optimization of induced-charge electro-osmotic micropumps. New J Phys 2009;11:075016.
- [143] Gregersen MM, Andersen MB, Soni G, Meinhart C, Bruus H. Numerical analysis of finite debye-length effects in induced-charge electro-osmosis. Phys Rev E 2009:79:066316.
- [144] Yossifon G, Frankel I, Miloh T. Symmetry breaking in induced-charge electroosmosis over polarizable spheroids. Phys Fluids 2007;19:068105.
 [145] Yariv E. Nonlinear electrophoresis of ideally polarizable particles. Europhys Lett
- 2008;82(5):54004.
- [146] Soni G, Squires TM, Meinhart CD. Nonlinear phenomena in induced-charge electroosmosis: a numerical and experimental investigation. In: Viovy Tabeling P, Descroix S, Malaquin L, editors. Micro total analysis systems 2007, vol. 1. Chemical and Biological Microsystems Society; 2007. p. 291–3.
- [147] Saintillan D, Shaqfeh ESG, Darve E. Stabilization of a suspension of sedimenting rods by induced-charge electrophoresis. Phys Fluids 2006;18:121701
- [148] Saintillan D. Nonlinear interactions in electrophoresis of ideally polarizable particles. Phys Fluids 2008;20(6):067104.
- [149] Wu Z, Li D. Induced-charge electrophoretic motion of ideally polarizable particles. Electrochim Acta 2009:54:3960-7.
- [150] Zhao H, Bau HH. On the effect of induced electro-osmosis on a cylindrical particle next to a surface. Langmuir 2007;23:4053-63.
- Gonzalez A, Ramos A, García-Sanchez P, Castellanos A. Effect of the difference in ion mobilities on traveling wave electro-osmosis. IEEE international conference on dielectric liquids; 2008. p. 1-4, doi:10.1109/ICDL.2008.4622452.
- [152] Yariv E, Miloh T. Electro-convection about conducting particles. J Fluid Mech 2008:595:163-72.
- [153] Miloh T. Dipolophoresis of nanoparticles. Phys Fluids 2008;20(6):063303, doi:10.1063/1.2931080.
- [154] Bazant MZ, Chu KT, Bayly BJ. Current-voltage relations for electrochemical thin films. SIAM J Appl Math 2005;65:1463-84.
- [155] Bockris JO, Reddy AKN. Modern electrochemistry. New York: Plenum; 1970.
- [156] Green NG, Ramos A, Morgan H. AC electrokinetics: a survey of submicrometre particle dynamics. J Appl Phys D 2000;33:632–41.
- [157] J. A. Levitan, Experimental study of induced-charge electro-osmosis, Ph.D. thesis, MIT (2005).
- [158] Schasfoort R, Schlautmann S, Hendrikse J, van den Berg A. Field-effect flow control for microfabricated fluidic networks. Science 1999;286:942.
- [159] van der Wouden E, Heuser T, Hermes RODC, Gardeniers J, van den Berg A. Fieldeffect control of electro-osmotic flow in microfluidic networks. Colloids Surf A Physicochem Eng Asp 2005;267:110-6.
- [160] van der Wouden EJ, Hermes DC, Gardeniers JGE, van den Berg A. Directional flow induced by synchronized longitudinal and zeta-potential controlling acelectrical fields. Lab Chip 2006;6:1300-5.
- [161] Sides PJ. Electrohydrodynamic particle aggregation on an electrode driven by an alternating electric field normal to it. Langmuir 2001;17:5791-800.
- [162] García-Sanchez P, Ramos A, Green NG, Morgan H. Traveling-wave electrokinetic micropumps: velocity, electrical current, and impedance measurements. Langmuir 2008;24:9361-9.
- Lastochkin D, Zhou RH, Wang P, Ben YX, Chang HC. Electrokinetic micropump and micromixer design based on ac faradaic polarization. J Appl Phys 2004;96:1730–3. [164] García-Sanchez P, Ramos A, González A, Green NG, Morgan H. Flow reversal in
- traveling-wave electrokinetics: an analysis of forces due to ionic concentration gradients. Langmuir 2009;25:4988-97.

- [165] González A, Ramos A, Morgan H, Green NG, Castellanos A. Electrothermal flows generated by alternating and rotating electric fields in microsystems. J Fluid Mech 2006;564:415-33.
- [166] Wu J, Lian M, Yang K. Micropumping of biofluids by alternating current electrothermal effects. Appl Phys Lett 2007;90:234103.
- [167] Wu J, Ben Y, Chang H-C. Particle detection by electrical impedance spectroscopy with asymmetric-polarization AC electroosmotic trapping. J Microfluidics Nanofluidics 2005:1:161-7.
- [168] Wu J. Biased AC electro-osmosis for on-chip bioparticle processing, IEEE Trans Nanotechnol 2006;5:84-8.
- [169] Lian M, Wu J. Ultrafast micropumping by biased alternating current electrokinetics. Appl Phys Lett 2009;94:064101.
- [170] Gregersen MM, Olesen LH, Brask A, Hansen MF, Bruus H. Flow reversal at low voltage and low frequency in a microfabricated ac electrokinetic pump. Phys Rev E 2007:76:056305.
- [171] Chapman DL. A contribution to the theory of electrocapillarity. Philos Mag 1913;25:475-81.
- [172] Gouy M. Sur la constitution de la charge électrique a la surface d'un électrolyte. J Phys 1910;9:457-68.
- [173] Gonzalez A, Ramos A, Castellanos A. Pumping of liquids using travelling wave electro-osmosis: a nonlinear analysis. IEEE international conference on dielectric liquids, 2005. p. 221-4.
- [174] Marescaux M, Beunis F, Strubbe F, Verboven B, Neyts K. Impact of diffusion layers in strong electrolytes on the transient current. Phys Rev E 2009;79:011502.
- [175] Suh YK, Kang S. Asymptotic analysis of ion transport in a nonlinear regime
- around polarized electrodes under ac. Phys Rev E 2008;77:011502. [176] Olesen LH, Bazant MZ, Bruus H, Strongly nonlinear dynamics of electrolytes in large ac voltage-sArXiv:0908.3501v1 [physics.flu-dyn].
- [177] Prieve DC, Anderson JL, Ebel JP, Lowell ME. Motion of a particle generated by chemical gradients. Part 2. Electrolytes. J Fluid Mech 1984;148:247-69.
- [178] Leinweber F, Eijkel J, Bomer J, vandenBerg A. Continuous flow microfluidic demixing of electrolytes by induced charge electrokinetics in structured electrode arrays. Anal Chem 2006;78(5):1425–34.
- [179] Suh YK, Kang S. Numerical prediction of ac electro-osmotic flows around polarized electrodes. Phys Rev E 2009;79:046309.
- [180] Mangelsdorf CS, White LR. The dynamic double layer part 1: theory of a mobile stern layer. J Chem Soc Faraday Trans 1998;94:2441–52.
- [181] Mangelsdorf CS, White LR. The dynamic double layer part 2: effects of stern-layer conduction on the high-frequency electrokinetic transport properties. J Chem Soc Faraday Trans 1998;94:2583-93.
- [182] Mancinelli R, Botti A, Bruni F, Ricci MA, Soper AK. Hydration of sodium, potassium, and chloride ions in solution and the concept of structure maker/ breaker. J Phys Chem B 2007;111:13570-7.
- [183] Stern O. Zur theorie der electrolytischen doppelschicht. Z Elektrochem 1924;30: 508-16.
- [184] Jones HM, Kunhardt EE. Pulsed dielectric breakdown of pressurized water and
- salt solutions. J Appl Phys 1995;77:795–805. [185] Grochowski P, Trylska J. Continuum molecular electrostatics, salt effects, and counterion binding: a review of the Poisson-Boltzmann theory and its modifications. Biopolymers 2008;89:93-113.
- [186] Vlachy V. Ionic effects beyond Poisson-Boltzmann theory. Annu Rev Phys Chem 1990:50:145-65.
- [187] Attard P. Electrolytes and the electrical double layer. Adv Chem Phys 1996;92: 1-159.
- [188] Macdonald JR. Comparison and discussion of some theories of the equilibrium electrical double layer in liquid electrolytes. J Electroanal Chem 1987;223: 1-23.
- [189] Levin Y. Electrostatic correlations: from plasma to biology. Rep Prog Phys 2002:65:1577-632.
- [190] Newman J. Electrochemical systems, 2nd Edition. Englewood Cliffs, NJ: Prentice-Hall, Inc.; 1991.
- [191] Chu KT, Bazant MZ. Electrochemical thin films at and above the classical limiting current. SIAM J Appl Math 2005;65:1485-505.
- [192] di Caprio D, Borkowska Z, Stafiej J. Simple extension of the Gouy-Chapman theory including hard sphere effects: diffuse layer contribution to the differential capacitance curves for teh electrode|electrolyte interface. J Electroanal Chem 2003;540:17-23.
- [193] di Caprio D, Borkowska Z, Stafiej J. Specific ionic interactions within a simple extension of the Gouy-Chapman theory including hard sphere effects. J Electroanal Chem 2004;572:51-9.
- [194] Qiao R, Aluru NR. Multiscale simulation of electroosmotic transport using embedding techniques. Int J Multiscale Comput Eng 2004;2:173-88.
- [195] Zhang L, Scriven L, Davis HT. A three-component model of the electrical double layer. J Chem Phys 1992;97:494-502.
- [196] Zhang L, Davis HT, White H. Simulations of solvent effects on confined electrolytes. J Chem Phys 1993;98:5793-9.
- [197] Tang Z, Scriven L, Davis H. Effects of solvent exclusion on the force between charged surfaces in electrolyte solution. J Chem Phys 1994;100:4527–30.
- [198] Freise V. Zur theorie der diffusen doppelschicht (theory of the diffuse double layer). Z Elektrochem 1952;56:822-7.
- [199] Dutta M, Bagchi SN. On the distribution of ions in solutions of strong electrolytes. Indian J Physics 24. p. 61.
- [200] Bagchi SN. A new equation for strong electrolytes, part i. J Indian Chem Soc 27. p. 199.
- [201] Bagchi SN. A new equation for strong electrolytes, part ii. J Indian Chem Soc 27. p. 204.

- [202] Dutta M, Sengupta M. A theory of strong electrolytes in solution based on new statistics. Proc Natl Inst Scif India 1954;20:1–11.
- Eigen M, Wicke E. Zur theorie der starken elektrolyte. Naturwissenschaften 1951:38:453-4.
- [204] Wicke E, Eigen M. über den einfluß des raumbedarfs von ionen in wässriger lösung auf ihre verteilung im elektrischen feld und ihre aktivitätskoeffizienten. 7 Elektrochem 1952:56:551-61
- [205] Eigen M, Wicke E. The thermodynamics of electrolytes at higher concentration. J Phys Chem 1954;58:702-14.
- [206] Strating P, Wiegel FW. Effects of excluded volume on the electrolyte distribution around a charged sphere. J Phys A Math Gen 1993;26:3383-91.
- [207] Strating P, Wiegel FW. Distribution of ions around a charged sphere. Physica A 1993:193:413-20.
- [208] Wiegel FW. Physical principles in chemoreception, lecture notes in biomathematics. Berlin: Springer; 1991.
- [209] Iglic A, Kralj-Iglic V. Influence of finite size of ions on electrostatic properties of electric double layer. Electrotecnical Rev (Slovenia) 1994;61:127-33.
- [210] Kralj-Iglic V, Iglic A. A simple statistical mechanical approach to the free energy of the electric double layer including the excluded volume effect. J Phys II France 1996;6:477-91.
- [211] Bohinc K, Kralj-Iglic V, Iglic A. Thickness of electrical double layer. Effect of ion size. Electrochim Acta 2001;46:3033-40.
- [212] Bohinc K, Iglic A, Slivnik T, Kralj-Iglic V. Charged cylindrical surfaces: effect of finite ion size. Bioelectrochemistry 2002;57:73-81.
- [213] Borukhov I, Andelman D, Orland H. Adsorption of large ions from an electrolyte solution: a modified Poisson Boltzmann equation. Electrochim Acta 2000;46: 221-9.
- [214] Borukhov I. Charge renormalization of cylinders and spheres: ion size effects. J Pol Sci B Pol Phys 2004;42:3598-620.
- [215] Redlich O, Jones AC. Solutions of electrolytes. Annu Rev Phys Chem 1955;6:
- [216] Macdonald JR, Kenkel SW. A finite-length-dipole model of the double layer in polar polarizable materials. J Chem Phys 1984;80:2168–82. Kenkel SW, Macdonald JR. A lattice model for the electrical double layer using
- finite-length dipoles. J Chem Phys 1984;81:3215-21.
- [218] Biesheuvel PM. Ionizable polyelectrolyte brushes: brush height and electrosteric interaction. J Colloid Interface Sci 2004;275:97-106.
- [219] Israëls R. On the theory of grafted weak polyacids. Macromolecules 1994;27: 3087.
- [220] González-Amezcua O. Hernández-Contreras M. Phase evolution of lamellar cationic lipid-dna complex: steric effect of an electrolyte. J Chem Phys 2004;121:
- van Soestbergen M, Biesheuvel PM, Rongen RTH, Ernst LJ, Zhang GQ. Modified Poisson-Nernst-Planck theory for ion transport in polymeric electrolytes. Electrostatics 2008;66:567-73.
- [222] Valette G. Double layer on silver single-crystal electrodes in contact with electrolytes having anios which present a slight specific adsorption; part I, the (110) face. J Electroanal Chem 1981;122:285-97.
- [223] Valette G. Double layer on silver single-crystal electrodes in contact with electrolytes having anios which present a slight specific adsorption: Part I. the (100) face. J Electroanal Chem 1982;138:37-54.
- [224] Hamelin A. Study of the (210) face of gold in aqueous solutions. J Electroanal Chem 1982;138:395-400.
- [225] Hamelin A, Stoicoviciu L. Study of gold low index faces in KPF₆ solutions. i: experimental behaviour and determination of the points of zero charge. J Electroanal Chem 1987;234:93-105.
- [226] Tymosiak-Zielińlska A, Borkowska Z. Interfacial properties of polycrystalline gold electrode in tetramethylammonium hydroxide solutions. Electrochim Acta 2000:45:3105-16.
- [227] Grahame DC. The electrical double layer and the theory of electrocapillarity. Chem Rev 1947;41:441-501.
- [228] Macdonald JR, Barlow CA. Theory of double-layer differential capacitance in electrolytes. J Chem Phys 1962;36:3062-80.
- [229] Blum L. Structure of the electric double layer. Adv Chem Phys 1990;78:171.
- [230] Porkess RJE. The forbidden volume of a gas. Phys Educ 1977;12:240–3. [231] Sparnaay MJ. Recl Trav Chim Pays-Bas 1958;77:872.
- Dufrêche J, Simonin J, Turq P. Sedimentation of charged colloids in the gravitational field: relaxation toward equilibrium. J Mol Liq 1999;79:137-49.
- [233] Biesheuvel PM, Lyklema J. Sedimentation-diffusion equilibrium of binary mixtures of charged colloids including volume effects. J Phys Condens Matter 2005:17:6337.
- [234] Biesheuvel PM, de Vos WM, Amoskov VM. Semi-analytical continuum model for non-dilute neutral and charged brushes including finite stretching. Macromolecules 2008;41:6254-9.
- [235] de Vos WM, Biesheuvel PM, de Keizer A, Kleijn JM, Cohen-Stuart MA. Adsorption of the protein bovine serum albumin in a planar poly(acrylic acid) brush layer as measured by optical reflectometry. Langmuir 2008;24:6575-84.
- [236] Carnahan NF, Starling KE. Equation of state for nonattracting rigid spheres. J Chem Phys 1969;51:635–6.
- [237] Bhuiyan L, Outhwaite C, Henderson D. A modified Poisson-Boltzmann analysis of the capacitance behaviour of the electric double layer at low temperatures. J Chem Phys 2005;123:034704.
- [238] Henderson JR, editor. Fundamentals of inhomogeneous fluids. New York: Marcel Dekker: 1992.
- [239] Gillespie D, Nonner W, Eisenberg RS. Density functional theory of charged hardsphere fluids. Phys Rev E 2003;68:0313503.

- [240] Reszko-Zygmunt J, Sokolowski S, Henderson D, Boda D. Temperature dependence of the double layer capacitance for the restricted primitive model of an electrolyte solution from a density functional approach. J Chem Phys 2005;122:
- [241] Hansen J-P, McDonald IR. Theory of simple liquids. London: Academic; 1986.
- [242] Boublik T. Hard sphere equation of state. J Chem Phys 1970;53:471–2.
- [243] Mansoori GA, Carnahan NF, Starling KE, Leland TW. Equilibrium thermodynamic properties of the mixture of hard spheres. J Chem Phys 1971;54:1523-5.
- Tarazona P. Mol Phys 1985;52:847.
- [245] Tarazona P. Phase equilibria of fluid interfaces and confined fluids: non-local versus local density functionals. Mol Phys 1987;60:573–95.
- [246] Curtin WA, Ashcroft NW. Phys Rev A 1985;32:2909.
- [247] Meister TF, Kroll DM. Density-functional theory for inhomogeneous fluids: application to wetting. Phys Rev A 1985;32:4055. [248] de Groot R, van der Eerden JP. Renormalized density-functional theory for
- inhomogeneous liquids. Phys Rev A 1987;36:4536–9.
- [249] Tang Z, Scriven L, Davis H. Structure of a dipolar hard sphere fluid near a neutral hard wall. J Chem Phys 1992;96:4639-45.
- [250] Antypov D, Barbosa MC, Holm C. Incorporation of excluded-volume correlations into Poisson-Boltzmann theory. Phys Rev E 2005;71:061106.
- [251] Stokes R, Mills T. Viscosity of electrolytes and related properties. Pergamon Press Ltd; 1965.
- Nightingale ER. Phenomenological theory of ion solvation. effective radii of hydrated ions. J Phys Chem 1959;63:1381-7.
- [253] Gering KL. Prediction of electrolyte viscosity for aqueous and non-aqueous systems: results from a molecular model based on ion solvation and a chemical physics framework. Electrochim Acta 2006;51:3125–38.
- [254] Abrashkin A, Andelman D, Orland H. Dipolar Poisson-Boltzmann equation: ions and dipoles close to charge interfaces. Phys Rev Lett 2007;99:077801
- [255] Hughes B. Random walks and random environments, vol. 1. Oxford University Press; 1996.
- [256] Grahame DC. Effects of dielectric saturation upon the diffuse double layer and the
- free energy of hydration of ions. J Chem Phys 1950;18:903–9. [257] Macdonald JR. Theory of the differential capacitance of the double layer in unadsorbed electrolytes. J Chem Phys 1954;22:1857-66.
- [258] Shapovalov VL, Brezesinski G. Breakdown of the Gouy-Chapman model for highly charged langmuir monolayers: counterion size effect. J Phys Chem B 2006;110:
- [259] Shapovalov VL, Ryskin ME, Konovalov OV, Hermelink A, Brezesinski G. Elemental analysis within the electrical double layer using total reflection x-ray fluorescence technique. J Phys Chem B 2007;111:3927–34.
- [260] Kilic MS, Induced-charge electrokinetics at large voltages, Ph.D. thesis, Massachusetts Institute of Technology (2008).
- [261] O'Brien RW, White LB. Electrophoretic mobility of a spherical colloidal particle. Chem Soc Faraday Trans II 1978;74:1607-26.
- [262] Kirby BJ, Hasselbrink EH. Zeta potential of microfluidic substrates: 1. theory, experimental techniques, and effects on separations. Electrophoresis 2004;25:
- [263] Vinogradova OI. Slippage of water over hydrophobic surfaces. Int J Miner Process 1999;56:31-60.
- [264] Bocquet L, Barrat JL. Flow boundary conditions from nano- to micro-scales. Soft Matter 2007:3:685-93.
- [265] Vand V. Viscosity of solutions and suspensions. J Phys Chem 1948;52:277-99.
- Lauga E, Brenner MP, Stone HA. Handbook of experimental fluid dynamics. NY: Springer; 2007. p. 1219-40. Ch. 19.
- Vinogradova OI, Yakubov GE. Dynamic effects on force measurements. 2. Lubrication and the atomic force microscope. Langmuir 2003;19:1227-34.
- [268] Cottin-Bizonne C, Cross B, Steinberger A, Charlaix E. Boundary slip on smooth hydrophobic surfaces: intrinsic effects and possible artifacts. Phys Rev Lett 2005:94:056102.
- [269] Joly L, Ybert C, Bocquet L. Probing the nanohydrodynamics at liquid-solid interfaces using thermal motion. Phys Rev Lett 2006;96:046101.
- [270] Qiao R, Aluru NR. Scaling of electrokinetic transport in nanometer channels. Langmuir 2005;21:8972-7.
- Olsson P, Teitel S. Critical scaling of shear viscosity at the jamming transition. Phys Rev Lett 2007;99:178001.
- [272] Liu AJ, Nagel SR. Jamming is not just cool any more. Nature (Lond) 1998;396:21.
- [273] O'Hern CS, Silbert LE, Liu AJ, Nagel SR. Jamming at zero temperature and zero applied stress: the epitome of disorder. Phys Rev E 2003;68:011306.
- [274] Götze W, Sjögren L. Relaxation processes in supercooled liquids. Rep Prog Phys 1992:55:241.
- [275] Kob W. Andersen HC. Kinetic lattice-gas model of cage effects in high-density liquids and a test of mode-coupling theory of the ideal-glass transition. Phys Rev E 1993:48:4364.
- [276] Levin Y, Arenzon JJ, Sellitto M. Aging dynamics and density relaxation in kinetic lattice gases under gravity. Europhys Lett 2001;55:767-73
- [277] Shklovskii BI. Screening of a macroion by multivalent ions: correlation-induced inversion of charge. Phys Rev E 1999;60:5802-11.
- [278] Nguyen TT, Shklovskii BI. Adsorption of charged particles on an oppositely charged surface: oscillating inversion of charge. Phys Rev E 2001;64:0410407.
- Grosberg AY, Nguyen TT, Shklovskii BI. The physics of charge inversion in chemical and biological systems. Rev Mod Phys 2002;74:329-45.
- [280] Kim D, Darve E. Molecular dynamics simulations of rough wall microchannels. Phys Rev E 2006:73:051203.
- [281] Jones G, Dole M. The viscosity of aqueous solutions of strong electrolytes with special reference to barium chloride. J Am Chem Soc 1929;51:2950-64.

- [282] Jones G, Talley SK. The viscosity of aqueous solutions as a function of concentration. Am Chem Soc 1933:55:624-42.
- Jenkins HD, Marcus Y. Viscosity B-coefficients of ions in solution. Chem Rev 1995:95:2695-724.
- [284] Lide DR. CRC handbook of chemistry and physics, 89th Edition. CRC Press; 2008.
- [285] Chakraborty S. Generalization of interfacial electrohydrodynamics in the presence of hydrophobic interactions in narrow fluidic confinements. Phys Rev Lett 2008:100:09801.
- [286] López-Garcia JJ, Grosse C, Horno J. Numerical study of colloidal suspensions of soft spherical particles using the network method 1. dc electrophoretic mobility. Colloid Interface Sci 2003;265:327.
- López-Garcia JJ, Grosse C, Horno J. Numerical study of colloidal suspensions of soft spherical particles using the network method 2. ac electrokinetic and dielectric properties. J Colloid Interface Sci 2003;265:341.
 [288] Zukowski CF, Saville DA. The interpretation of electrokinetic measurements
- using a dynamic model of the stern layer i. the dynamic model. J Colloid Interface Sci 1986;114:32.
- [289] Zukowski CF, Saville DA. The interpretation of electrokinetic measurements using a dynamic model of the stern layer i. comparisons between theory and experiment. J Colloid Interface Sci 1986;114:32.
- [290] Mangelsdorf CS. White LR. Effects of stern-layer conductance on electrokinetic transport properties of colloidal particles. I Chem Soc Faraday Trans 1990:86:
- [291] López-Garcia JJ, Grosse C, Horno J. A new generalization of the standard electrokinetic model. J Phys Chem B 2007;111:8985-92.
- [292] López-Garcia JJ, Grosse C, Horno J. J Colloid Interface Sci 2009;329:384–9. [293] Rycroft CH, Grest GS, Landry JW, Bazant MZ. Analysis of granular flow in a pebble-bed nuclear reactor. Physical Review E (Statistical, Nonlinear, and Soft Matter Physics) 2006;74(2).
- [294] Murtsovkin VA, Mantrov GI. Study of the motion of anisometric particles in a uniform variable electric field. Colloid J USSR 1990;52:933-6.
- [295] Long D, Ajdari A. Electrophoretic mobility of composite objects in free solution: application to dna separation. Electrophoresis 1996;17:1161-6.
- [296] Long D, Ajdari A. Symmetry properties of the electrophoretic motion of patterned colloidal particles. Phys Rev Lett 1998;81:1529-32.
- Bikerman JJ. Surface chemistry for industrial research. New York: Academic Press; 1948.
- Bikerman JJ. Physical surfaces. London: Academic Press; 1970.
- [299] Santangelo CD. Computing counterion densities at intermediate coupling. Phys Rev E 2006;73(4):041512.
- [300] Singh GK, Ceder G, Bazant MZ. Intercalation dynamics in rechargeable battery materials: general theory and phase-transformation waves in LiFePO₄, Electrochimica Acta 53 (26) (2008) 7599-7613, doi:10.1016/j.electacta.2008.03.083.
- [301] Marcelja S. Exact description of aqueous electrical double layers. Langmuir 2000;16:6081-3
- [302] Levin Y. Polarizable ions at interfaces. Phys Rev Lett 2009;102:147803.
- Hummer G, Garde S, Garcia AE, Pohorille A, Pratt LR. An information theory model of hydrophobic interactions. PNAS 1996;93:8951.
- [304] Huang D, Cottin-Bizonne C, Ybert C, Bocquet L. Aqueous electrolytes near hydrophobic surfaces: dynamic effects of ion specificity and hydrodynamic slip. Langmuir 2008;24:1442.
- [305] Lyklema J, Duval JFL. Hetero-interaction between gouystern double layers: charge and potential regulation. Adv Colloid Interface Sci 2005;114–115:27–45.
- [306] Duval JFL, Leermakers FAM, van Leeuwen HP. Electrostatic interactions between double layers: influence of surface roughness, regulation, and chemical heterogeneities. Langmuir 2004;20:5052-65.
- [307] Daikhin LI, Kornyshev AA, Urbakh M. Double-layer capacitance on a rough metal surface. Phys Rev E 1995;53:6192-9.
- [308] Daikhin LI, Kornyshev AA, Urbakh M. Double-layer capacitance on a rough metal surface: surface roughness by 'debye ruler'. Electrochimica Acta 1997;42:2853-60.
- [309] Hiemstra T, van Riemsdijk WH, Bolt GH. Multisite proton adsorption modeling at the solid/solution interface of (hydr)oxides: a new approach. i. Model description and evaluation of intrinsic reaction constants. J Colloid Interface Sci 1989;133:91-104.
- [310] Biesheuvel PM. Electrostatic free energy of interacting ionizable double layers. Colloid Interface Sci 2004;275:514-22.
- [311] Duval JFL, Lyklema J, Kleijn MJ, van Leeuwen HP. Amphifunctionally electrified interfaces: coupling of electronic and ionic surface-charging processes. Langmuir 2001;17:7573-81.
- [312] Duval JFL. Electrokinetics of the amphifunctional metal/electrolyte solution interface in the presence of a redox couple. J Colloid Interface Sci 2004;269:211-23.
- [313] Huang DM, Cottin-Bizonne C, Ybert C, Bocquet L, Ion-specific anomalous electrokinetic effects in hydrophobic nanochannels. Phys Rev Lett 2007;98:
- [314] Damaskin BB, Safonov VA. Analysis of modern phenomenological approaches toward describing the structure and properties of the electrical double layer dense part on the metal solution interface, Electrochimica Acta 1997:42:737-46.
- [315] Duval JFL, van Leeuwen HP, Cecilia J, Galceran J. Rigorous analysis of reversible faradaic depolarization processes in the electrokinetics of the metal/electrolyte solution interface. J Phys Chem B 2003;107:6782-800.
- [316] Duval JFL, Huijs GK, Threels WF, Lyklema J, van Leeuwen HP. Faradaic depolarization in the electrokinetics of the metal/electrolyte solution interface. Colloid Interface Sci 2003;260:95-106.
- [317] Duval IFL, Buffle I, van Leeuwen HP. Quasi-reversible faradaic depolarization processes in the electrokinetics of the metal/ solution interface. J Phys Chem B 2006;110:6081-94.

M.Z. Bazant et al. / Advances in Colloid and Interface Science 152 (2009) 48-88

- [318] Biesheuvel PM, van Soestbergen M, Bazant MZ. Imposed currents in galvanic cells. Electrochimica Acta 2009;54:4857–71.
- [319] Gillespie D, Nonner W, Eisenberg RS. Coupling Poisson–Nernst–Planck and density functional theory to calculate ion flux. J Phys Condens Matter 2002;14: 12129–45.
- [320] Roth R, Gillespie D. Physics of size selectivity. Phys Rev Lett 2005;95:247801.
- [321] Gillespie D, Valisko M, Boda D. Density functional theory of the electrical double layer: the rfd functional. J Phys Condens Matter 2005;17:6609–26.
- [322] Groot SRD, Mazur P. Non-equilibrium thermodynamics. New York, NY: Interscience Publishers, Inc.; 1962.
- [323] Taylor R, Krishna R, Multicomponent mass transfer, Wiley IEEE, 1993.
- [324] Jackson JD. Classical electrodynamics, 3rd Edition. 1999. Wiley; 1999.
- [325] Frumkin A. Wasserstoffüberspannung und struktur der doppelschict. Z Phys Chem 1933;164A:121–33.
- [326] Bonnefont A, Argoul F, Bazant M. Analysis of diffuse-layer effects on time-dependent interfacial kinetics. J Electroanal Chem 2001;500:52–61.
- [327] Biesheuvel M, Franco AA, Bazant MZ. Diffuse-charge effects in fuel-cell membranes. J Electrochem Soc 2009;156:B225–33.
- [328] Bazant MZ, Mathematical modeling of electrochemical energy systems, Massachusetts Institute of Technology, 2009, lecture notes for subject 10.95. URL http://stellar.mit.edu/S/course/10/sp09/10.95/.
- [329] Navier CLMH. Mémoire sur les lois du mouvement des fluides. Mém Acad R Sci lnst France 1823;6:389–440.
- [330] Vinogradova OI, Bunkin NF, Churaev NV, Kiseleva OA, Lobeyev AV, Ninham BW. Submicrocavity structure of water between hydrophobic and hydrophilic walls as revealed by optical cavitation. J Colloid Interface Sci 1995;173:443–7.
- [331] Cottin-Bizonne C, Barrat JL, Bocquet L, Charlaix E. Low-friction flows of liquid at nanopatterned interfaces. Nat Mater 2003;2:237–40.
- [332] Ou J, Rothstein JP. Direct velocity measurements of the flow past drag-reducing ultrahydrophobic surfaces. Phys Fluids 2005;17:103606, doi:10.1063/1.2109867.

- [333] Joseph P, Cottin-Bizonne C, Beno JM, Ybert C, Journet C, Tabeling P, et al. Slippage of water past superhydrophobic carbon nanotube forests in microchannels. Phys Rev Lett 2006;97:156104.
- [334] Choi CH, Ulmanella U, Kim J, Ho CM, Kim CJ. Effective slip and friction reduction in nanograted superhydrophobic microchannels. Phys Fluids 2006;18:087105.
- [335] Kiseleva OA, Sobolev VD, Starov VM, Churaev NV. Colloid J USSR 1979;41(2):926 Russian.
- [336] Muller VM, Sergeeva IP, Sobolev VD, Churaev NV, Boundary effects in the theory of electrokinetic phenomena, Colloid J. USSR 48 (1986) 606–614 (English), 718–727 (Russian).
- [337] Ajdari A, Bocquet L. Giant amplification of interfacially driven transport by hydrodynamic slip: diffusio-osmosis and beyond. Phys Rev Lett 2006;96(18): 186102
- [338] Mishchuk NA. Electric double layer and electrostatic interaction of hydrophobic particles. J Colloid Interface Sci 2008;320:599–607.
- [339] Tandon V, Kirby BJ. Zeta potential and electroosmotic mobility in microfluidic devices fabricated from hydrophobic polymers: 2. Slip and interfacial water structure. Electrophoresis 2008;29:1102–14.
- [340] Bazant MZ, Vinogradova OI. Tensorial hydrodynamic slip. J Fluid Mech 2008;613: 125–34.
- [341] Richardson G, King JR. Time-dependent modelling and asymptotic analysis of electrochemical cells. J Eng Math 2007;59:239–75.
- [342] Deryaguin BV, Dukhin SS, Korotkova AA. Diffusiophoresis in electrolyte solutions and its role in the mechanism of film formation from rubber latexes by the method of ionic deposition. Kolloidn Z 1961;23:53.
- [343] Beunis F, Strubbe F, Marescaux M, Beeckman J, Neyts K, Verschueren ARM. Dynamics of charge transport in planar devices. Phys Rev E 2008;78:031504.
- [344] Verschueren ARM, Notten PHL, Schlangen LJM, Strubbe F, Beunis F, Neyts K. Screening and separation of charges in microscale devices: complete planar solution of the Poisson–Boltzmann equation. J Phys Chem B 2008;112:13038–50.