1

Distributed Throughput Maximization in Wireless Mesh Networks via Pre-Partitioning

Andrew Brzezinski, Gil Zussman Senior Member, IEEE, and Eytan Modiano Senior Member, IEEE

Abstract—This paper considers the interaction between channel assignment and distributed scheduling in multi-channel multiradio Wireless Mesh Networks (WMNs). Recently, a number of distributed scheduling algorithms for wireless networks have emerged. Due to their distributed operation, these algorithms can achieve only a fraction of the maximum possible throughput. As an alternative to increasing the throughput fraction by designing new algorithms, we present a novel approach that takes advantage of the inherent multi-radio capability of WMNs. We show that this capability can enable partitioning of the network into subnetworks in which simple distributed scheduling algorithms can achieve 100% throughput. The partitioning is based on the notion of Local Pooling. Using this notion, we characterize topologies in which 100% throughput can be achieved distributedly. These topologies are used in order to develop a number of centralized channel assignment algorithms that are based on a matroid intersection algorithm. These algorithms pre-partition a network in a manner that not only expands the capacity regions of the subnetworks but also allows distributed algorithms to achieve these capacity regions. We evaluate the performance of the algorithms via simulation and show that they significantly increase the distributedly achievable capacity region. We note that while the identified topologies are of general interference graphs, the partitioning algorithms are designed for networks with primary interference constraints.

Index Terms—Stability, Channel assignment, Scheduling, Distributed algorithms, Local Pooling, Matroid intersection

I. INTRODUCTION

Wireless Mesh Networks (WMNs) have recently emerged as a solution for providing last-mile Internet access [2]. A WMN consists of mesh routers, that form the network backbone, and mesh clients. Mesh routers are rarely mobile and usually do not have power constraints. The mesh routers are usually equipped with multiple wireless interfaces operating in orthogonal channels. Therefore, a major challenge in the design and operation of such networks is to allocate channels and schedule transmissions to efficiently share the common spectrum among the mesh routers. Several recent works focused on *multi-radio multi-channel* WMNs. Specifically, [3], [14], [22] study the issues of channel allocation, scheduling, and routing in WMNs, assuming that the traffic statistics are given. In this paper, we study the issues of channel allocation

Andrew Brzezinski is with Fidelity Investments, Boston, MA (brzezin@mit.edu). Gil Zussman is with the Dept. of Electrical Engineering, Columbia University, New York, NY (gil@ee.columbia.edu). Eytan Modiano is with MIT, Cambridge, MA (modiano@mit.edu).

A preliminary version of this work was presented at ACM Mobicom'06 [5]. This work was supported by NSF ITR grant CCR-0325401, ONR grant number N000140610064, DARPA/AFOSR through the University of Illinois grant no. F49620-02-1-0325, NASA grant number NAG3-2835, a Marie Curie International Fellowship within the 6th European Community Framework Programme, and the MAGNET/ISRC Consortium.

and scheduling but unlike most previous works, we *do not* assume that the traffic statistics are known. Alternatively, we assume a *stochastic arrival process* and present a novel partitioning approach that enables throughput maximization in each partition by distributed scheduling algorithms.

Joint scheduling and routing in a slotted multihop wireless network with a stochastic packet arrival process was considered in the seminal paper by Tassiulas and Ephremides [23]. In that paper they presented the first *centralized* policy that is guaranteed to stabilize the network (i.e. provide 100% throughput) whenever the arrival rates are within the stability region. The results of [23] have been extended to various settings of wireless networks and input-queued switches (e.g. [18], [20]). However, optimal algorithms based on [23] require repeatedly solving a global optimization problem, taking into account the queue backlog information for every link in the network. Obtaining a centralized solution to such a problem in a wireless network does not seem to be feasible, due to the communication overhead associated with continuously collecting the queue backlog information, and due to the limited processing capability of the nodes. On the other hand, distributed algorithms usually provide only approximate solutions, resulting in significantly reduced throughput.

Hence, the design of distributed scheduling algorithms has attracted a lot of attention recently. Lin and Shroff [17] studied the impact of imperfect scheduling on cross-layer rate control. Regarding primary interference constraints¹, they showed that using a distributed maximal matching algorithm along with a rate control algorithm may achieve as low as 50% throughput. Similar results for different settings were obtained in [6], [7], [16], [24]. Chaporkar et al. [6] characterize the stability region of a maximal scheduling algorithm under arbitrary topologies and interference models. They show that under secondary interference constraints, the stability region may be reduced to $\Lambda^*/8$, where Λ^* is the stability region under a perfect (centralized) scheduler. Finally, a novel distributed randomized approach that can achieve 100% throughput has been presented in [19]. Although randomized algorithms can obtain maximum throughput, deterministic distributed algorithms are desirable, due to their simplicity and since they often result in attractive delay performance.

In this paper, we show that the multi-radio and multichannel capabilities of WMNs provide an opportunity for simple deterministic distributed algorithms to achieve high throughput. Mesh routers are usually equipped with multiple

¹Under primary interference constraints, each station can converse with at most a single neighbor at a time. Namely, the set of active links at any point of time is a matching.

radios (transceivers) and can transmit and receive on multiple channels simultaneously [1], [3], [14]. Hence, channels have to be allocated to the links and the transmissions on each link have to be scheduled to avoid collisions. By allocating different channels to different links, several non-interfering subnetworks can be constructed. We study which subnetwork topologies enable simple distributed scheduling algorithms to achieve 100% throughput. Based on these results, we develop centralized network partitioning algorithms that decompose the network into such subnetworks.

Although in *arbitrary topologies* the worst case performance of distributed maximal scheduling algorithms can be very low, there are some topologies in which they *can achieve 100% throughput*. This observation is based on a work by Dimakis and Walrand [9] in which they study the performance of the Longest Queue First (LQF) scheduling algorithm in a graph of interfering queues². The LQF algorithm is a greedy maximal weight scheduling algorithm that selects the set of served queues greedily according to the queue lengths. Unlike a *maximum* weight (optimal) solution, a *maximal* weight solution can be easily obtained in a distributed manner. Sufficient conditions for a maximal weight algorithm to achieve 100% throughput are presented in [9]. These conditions are referred to as *Local Pooling* (LoP) and are related to the properties of all maximal independent sets in the conflict graph.

In this paper we conduct the first thorough study of the implications of the LoP conditions on the network performance. We start by presenting a motivating example demonstrating that channel allocation algorithms that take into account LoP have desirable properties. We then conduct an extensive numerical study of the satisfaction of LoP by conflict graphs of up to 7 nodes. We show that out of 1,252 graphs, only 14 do not satisfy LoP. It is an indication of the strength of maximal weight scheduling for achieving 100% throughput regardless of the network topology, aside from a few "bad" topologies. Due to computational limitations, exhaustively verifying the satisfaction of LoP in graphs with more than 7 nodes seems infeasible. In order to be able to utilize larger graphs, we study what general properties of conflict graphs assist or hinder the LoP conditions. For example, we show that cliques that are connected to each other in different manners satisfy LoP.³

These observations provide several building blocks for partitioning a graph into subgraphs satisfying LoP. In order to demonstrate this capability and for the ease of presentation, we focus on scheduling under primary interference constraints⁴ (studied in [6], [7], [19], [24]). For example, we show that a tree network graph, when subject to primary interference constraints, yields an interference graph which satisfies LoP. Hence, in trees, maximal weight matching algorithms achieve 100% throughput. We also study bipartite network graphs that provide insights regarding the number of required subgraphs. For instance, we show that in any $K_{2,n}$ bipartite graph

(i.e. a $2 \times n$ input-queued switch) maximal weight matching algorithms achieve 100% throughput.

Building upon our observations, we design centralized channel allocation algorithms that pre-partition the network. Similarly to [3] and to the static channel assignment in [14], we assume that a channel is assigned to a radio interface for an extended period of time. For simplicity, similarly to the static channel assignment in [14], we also assume that one channel is assigned to each link. Under these assumptions, using the minimum number of channels requires a partitioning of the network into the minimum number of subnetworks satisfying LoP. The general LoP conditions are extremely challenging to incorporate into a channel allocation algorithm. Fortunately, our study provides some useful building blocks. Since tree network graphs satisfy LoP, our approach is to partition the network into non-overlapping forests, such that each edge will be part of a single forest and each forest will use a different channel. This problem is closely related to the matroid intersection and matroid partitioning problems.

Given k channels, the problem of partitioning the graph into k forests such that the number of edges included in the forests is maximized is referred to as the k-forest problem [10]. A simple approach is to obtain an approximate solution by a Breadth First Search (BFS) algorithm. Alternatively, since the k-forest problem is actually a specific case of a Matroid Cardinality Intersection problem, an optimal solution can be found by the Matroid Cardinality Intersection (MCI) algorithm of [15] (having polynomial complexity). We show that the MCI algorithm can be adapted to take into account the scenario in which different nodes have different numbers of radios. Using either the BFS algorithm or the MCI algorithm enables a simple distributed scheduling algorithm to achieve the capacity region of the subnetworks (i.e. achieve 100% throughput in the subnetworks). Yet, the capacity region itself may not be the best possible. This results from the undesirable property that the sizes (number of edges) of the forests are unbalanced.

We present three algorithms that aim to expand the capacity region, while maintaining the LoP conditions in all the subnetworks. The main objective is to balance the number of edges across channels and to reduce the node degrees in each channel. Two of these novel capacity expansion algorithms make use of augmenting paths (in the spirit of the MCI algorithm of [15]) to balance the node degree across channels. Thus, they can be viewed as balanced Matroid Cardinality Intersection algorithms. We evaluate the performance of the algorithms via simulation. We show that the MCI algorithm significantly outperforms the BFS algorithms. We also compare the performance of the capacity expansion algorithms and the MCI algorithm and show that a large capacity improvement can be gained by using these algorithms. We conclude by comparing the performance of the capacity expansion algorithms and the channel allocation algorithm of [14].

The main contributions of this paper are two-fold. First, we conduct a rigorous study of the properties of network graphs satisfying Local Pooling. The second contribution is the development of network partitioning (i.e. channel allocation) algorithms that generate subnetworks with large capacity regions, while enabling distributed throughput maximization in

²A graph of interfering queues can be constructed from the network graph according to the interference constraints and is usually referred to as an interference or conflict graph [13].

³In [25] we identify several additional graph classes that satisfy LoP.

⁴The approach can be extended to more realistic interference constraints and to joint routing and scheduling (for more details, see [25]).

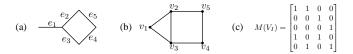


Fig. 1. (a) A network graph G_N , (b) the corresponding interference graph G_I under the primary interference constraints, and (c) the matrix $M(V_I)$ of maximal independent sets in G_I .

each of the subnetworks. To the best of our knowledge, this is the first attempt to study the algorithmic implications of Local Pooling. This work is not only different from previous works on distributed stability, due to the focus on partitioning mesh networks, but also different from previous works on optimizing mesh networks that mostly rely on traffic statistics.

This paper is organized as follows. In Section II we present the network model and formulate the problem. In Section III we present and clarify the LoP conditions and demonstrate their effect on the channel assignment problem. Section IV studies the characteristics of conflict graphs satisfying LoP. In Section V we present network partitioning and capacity expansion algorithms and in Section VI we evaluate their performance. We summarize the results and discuss future research directions in Section VII.

II. MODEL

We consider the backbone of a Wireless Mesh Network modeled by a network graph $G_N=(V_N,E_N)$, where $V_N=\{1,\ldots,n\}$ is the set of nodes (mesh routers) and $E_N=\{(i,j):i,j\in V_N\}$ is the set of bi-directional links, with $m\triangleq |E_N|$. Depending on the context, we denote a link either by (i,j) or by e_k . We assume that the time is slotted, denoted by t, and that the packet length is normalized to be one time slot. We denote by K_n a clique having n vertices and by $K_{i,j}$ a complete bipartite graph with i and j vertices.

Different wireless technologies pose different constraints on the set of transmissions that can take place simultaneously. For example, under primary interference constraints, the set of possible transmissions is the set of all possible matchings on G_N . In many cases an interference graph (also known as a conflict graph) $G_I = (V_I, E_I)$ can be defined based on the network graph G_N [13]. We assign $V_I \triangleq E_N$. Thus, each edge e_i in the network graph is represented by a vertex v_i of the interference graph and an edge (v_i, v_i) in the interference graph indicates a conflict between network graph links e_i and e_i (i.e. transmissions on e_i and e_j cannot take place simultaneously). In graph theoretic terminology, the interference graph resulting from primary interference constraints is called a line graph [11]. For example, Fig. 1 illustrates a network graph and the corresponding interference graph under primary interference constraints (i.e. the line graph corresponding to the network graph). The model can be easily generalized to capture network graphs with directional links. In such a case, link (i, j) may interfere with different links than those link (j,i) interferes with. Accordingly, the interference graph will include a node for each directional link.

We consider the application of Local Pooling to multiradio multi-channel WMNs. Following the model of [3], we assume that each node v is equipped with R(v) interfaces (radios). There are k available orthogonal channels and it is assumed that each of the R(v) interfaces operates on a different channel. Similarly to [3] and to the static model of [14], we consider a static channel allocation model in which a channel is allocated to each interface for an extended period of time. Such an approach enables the use of commodity 802.11 radios [3]. We note that the extension of the model for a dynamic channel allocation is a subject for further research. We assume that transmissions in different channels cannot collide. Therefore, once the different channels are allocated, k disjoint interference graphs are generated.

For the simplicity of presentation, we consider single-hop bi-directional traffic. As mentioned above, the model can be extended to more general scenarios. Let $A_{ij}(t)$ denote the number of packets arrived at node i or node j by the end of time-slot t that need to be transmitted across link (i,j). $A_{ij}(t)$ can be viewed as the cumulative number of packets arriving at node (i,j) of the interference graph. We assume that arrivals are mutually independent and temporally i.i.d. processes with arrival rate λ_{ij} , that is $\mathbb{E}[A_{ij}(1)] = \lambda_{ij}$. Let the column vector $\Lambda = (\lambda_{ij}, (i,j) \in E_N)$ denote the arrival rate vector.

Let $Q_{ij}(t)$ denote the number of packets waiting to be transmitted on link (i,j) at the beginning of time-slot t and Q(t) denote the queue-size vector. We will use Q(t) as the system state at time t. Let $\Pi(G_N)$ denote the set of all feasible link activations in the network graph G_N . In particular, let $\pi = (\pi_{ij}, (i,j) \in E_N) \in \Pi(G_N)$ be a (0,1) column vector representing a possible link activation. Under primary interference constraints, $\Pi(G_N)$ includes all possible matchings, while in general, it corresponds to all independent sets in the interference graph G_I . Following the notation of [9], we denote by $M(V_I)$ the matrix that includes all the maximal independent sets in G_I (i.e. all the maximal elements of $\Pi(G_N)$). For example, Fig. 1(c) shows the matrix $M(V_I)$ for the interference graph G_I in Fig. 1(b). We can now define the stability region (also known as the capacity region).

Definition 1 (Admissible Rate-Vector): An arrival rate vector Λ is called admissible, if there exists a collection of link activations, π_l , $1 \le l \le L$ such that

$$\Lambda \leq \sum_{l=1}^{L} \alpha_l \pi_l, \quad \alpha_l \geq 0, \quad \sum_{l=1}^{L} \alpha_l < 1.$$
 Definition 2 (Stability Region): The set of all admissible

Definition 2 (Stability Region): The set of all admissible rate vectors Λ is called the stability region and is denoted by Λ^* .

A scheduling algorithm has to select a schedule that satisfies the transmission constraints at each time slot. Let $S_{ij}(t) \in \{0,1\}$ be the indicator variable of whether link (i,j) is active at time t and S(t) denote the scheduling decision vector. Then, $S(t) \in \Pi(G_N)$. Under a scheduling algorithm, the state of the system $(Q(t), t \geq 0)$ evolves according to a Markov Chain. A stable algorithm is defined as follows. We will also refer to it as an algorithm that achieves 100% throughput or a throughput optimal algorithm.

Definition 3 (Stable Algorithm): A scheduling algorithm is

⁵Under this assumption, the joint routing and scheduling problem reduces to a scheduling problem.

stable, if for any admissible Λ the Markov Chain $(Q(t), t \geq 0)$ is positive recurrent.

Tassiulas and Ephremides [23] established the existence of a stable scheduling algorithm. In particular, the algorithm that schedules according to $S^*(t)$ where

$$S^*(t) = \underset{\pi \in \Pi(G_N)}{\operatorname{arg\,max}} Q'(t)\pi \tag{1}$$

is a stable algorithm (Q' denotes the transpose of vector Q). Given an interference graph G_I , the algorithm of [23] has to find the maximum weight independent set in G_I at each time slot. Namely, it has to solve an NP-Complete problem in every time slot. In the context of primary interference constraints, this algorithm has to schedule the edges of the Maximum Weight Matching at each time slot, where the edge weights are the queue sizes. The maximum weight matching in any graph can be found in $O(n^3)$ computation time, using a centralized algorithm [15]. However in wireless networks, implementing a centralized algorithm is not feasible and distributed algorithms (e.g. [12]) can obtain only an approximate solution, resulting in a fractional throughput. Hence, even under very simple transmission constraints, it is difficult to obtain 100% throughput in a distributed manner. This motivates us to develop channel allocation methods that will enable simple distributed scheduling algorithms to obtain 100% throughput in each channel. Therefore, we provide a definition of the Channel Allocation Problem below. In Section V we will develop algorithms for solving this problem.

Definition 4 (Channel Allocation Problem): Given a network graph G_N , k channels, and R(v) radios at each node $v \in V_N$, assign channels to links $(i,j) \ \forall (i,j) \in E_N$ such that at most R(v) channels are used by links adjacent to v, every link is assigned a single channel, and simple (e.g. greedy) distributed algorithms are stable in each subnetwork operating in a different channel.

III. LOCAL POOLING CONDITIONS

A. Definitions

Local Pooling (LoP) has been defined by Dimakis and Walrand in [9]. In this section, we separate their definition of Local Pooling to two different definitions. Recall that $M(V_I)$ is the collection of maximal independent vertex sets on G_I , organized as a matrix (an example appears in Fig. 1). We designate by e the vector having each entry equal to unity. We deliberately avoid specifying its size, because it will be obvious by the context of its use. We first define the notion of Subgraph Local Pooling (we note that the statement of the LoP conditions can be weakened, if certain restrictions are made on the arrival processes [9]).

Definition 5 (Subgraph Local Pooling - SLoP): An interference graph G_I satisfies Subgraph Local Pooling, if there exists $\alpha \in \mathbb{R}_+^{|V_I|}$ and c > 0 such that $\alpha' M(V_I) = c e'$.

We now define the notion of Overall Local Pooling which requires that Subgraph Local Pooling (SLoP) will be satisfied

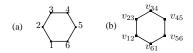


Fig. 2. (a) A 6-node ring network graph and (b) its interference graph.

in any subgraph of a given interference graph induced by selecting a *subset of the nodes*.

Definition 6 (Overall Local Pooling - OLoP): Interference graph G_I satisfies Overall Local Pooling if each induced subgraph over the nodes $V \subseteq V_I$ satisfies SLoP.

We continue with the example of the interference graph G_I and the corresponding matrix $M(V_I)$ depicted in Fig. 1. We can see that G_I satisfies SLoP since for $\alpha=(1,1,1,1,1)$, $\alpha'M(V_I)=2\mathbf{e}'$. Similarly, the subgraph composed of the vertex set $\{2,3,4\}$ satisfies SLoP, since for $\alpha=(1,1,0)$, $\alpha'M(\{2,3,4\})=\mathbf{e}'$. It can be shown that all subgraphs of G_I satisfy SLoP, and therefore, G_I satisfies OLoP.

We can now describe the stability of the system when the service in each time slot is scheduled according to the Longest Queue First (LQF) algorithm. This algorithm is an iterative greedy algorithm that selects the node of G_I with the longest queue, and removes it and its neighbors from the interference graph. This process is repeated successively until no nodes remain in the graph. When two queues have the same length a tie-breaking rule has to be applied. The set of selected nodes is a maximal independent set in the interference graph. Hence, since the nodes are selected according to their weights, we will refer to the LQF algorithm as the Maximal Weight Independent Set algorithm. Such a greedy algorithm can be easily implemented in a distributed manner. In [9] the following theorem is proved.

Theorem 1 (Dimakis and Walrand, 2006 [9]): If interference graph G_I satisfies the OLoP conditions, a Maximal Weight Independent Set scheduling algorithm achieves 100% throughput.

To conclude, the satisfaction of OLoP by an interference graph is a *sufficient* condition for distributed maximal weight algorithm to be throughput optimal.

B. Channel Allocation Example

The following simple example demonstrates the application of the LoP conditions, presented above, to a channel allocation (network partitioning) problem. We consider the 6-node ring network graph, depicted in Fig. 2(a). Under primary interference constraints, this graph has a corresponding 6-node ring interference graph representation, which is illustrated in Fig. 2(b). Under these constraints, the maximal weight independent set in the interference graph is equivalent to the maximal weight matching in the network graph. A maximal weight matching can be obtained in a distributed manner by the algorithm of [12].

If a single radio is located at each node of the 6-node ring illustrated in Fig. 2(a), then no two adjacent edges can be simultaneously active. The *stability region* (denoted by Λ_1^*) is

⁶It has been shown in [5] that the presented definitions are equivalent to those of [9].

then characterized by the following inequalities:

$$\lambda_{12} + \lambda_{23} \le b, \ \lambda_{23} + \lambda_{34} \le b, \ \lambda_{34} + \lambda_{45} \le b,$$

 $\lambda_{45} + \lambda_{56} \le b, \ \lambda_{56} + \lambda_{61} \le b, \ \lambda_{61} + \lambda_{12} \le b,$ (2)

where b=1. This stability region can be achieved by a centralized algorithm that finds a maximum weight matching in each time slot. If we allow two channels to be used simultaneously and two radios are located at each node, the stability region (denoted for this case by Λ_2^*) is characterized by (2) with b=2.

Consider the case in which a single channel is used. It was shown in [9] that in the 6-node ring, OLoP does not hold, and that in general a *maximal* weight matching algorithm does not achieve 100% throughput in the 6-node ring⁷. According to [17], a *maximal* weight matching algorithm can guarantee stability for arrival rates that are at least 50% of the rates in the region Λ_1^* (i.e. the throughput obtained by a maximal weight algorithm may be 50% lower than that obtained by a maximum weight algorithm). Hence, the *guaranteed* distributedly achievable region is given by (2) with b=0.5 (the region may be larger but this is not guaranteed).

Consider the case in which two channels can be used simultaneously and two radios are located at each node. Under the assumption that a node can transmit two packets on the selected link (similarly to a speedup of two, defined in [8]), the guaranteed distributedly achievable region is the same as Λ_1^* . Alternatively, we can solve the channel allocation problem defined in Definition 4. According to that definition, in every time slot only a single packet can be sent on a link (i.e. it is a more restrictive model than the one above). Under a possible allocation, links (1, 2), (2, 3), and (3, 4) can use one channel, while the remaining links use the other channel. The interference graph on each channel is now a tree (e.g. the line connecting v_{12}, v_{23} , and v_{34}). Since [9] shows that the maximal weight independent set algorithm is throughput optimal in tree interference graphs, the distributedly achievable stability region is now given by

$$\lambda_{12} + \lambda_{23} \le 1, \ \lambda_{23} + \lambda_{34} \le 1,$$

$$\lambda_{45} + \lambda_{56} \le 1, \ \lambda_{56} + \lambda_{61} \le 1.$$
(3)

This provides a strict performance improvement over Λ_1^* , which is the region guaranteed by using two channels (speedup of two). Yet, it is clear that this channel allocation is not the best possible: the allocation in which links (1,2),(3,4), and (5,6) use one channel, while the remaining links use the other channel can provide each network link with a stable rate of one unit per time slot (i.e. $\lambda_{ij} \leq 1 \ \forall (i,j) \in E_N$).

To summarize, for a network operating under primary interference constraints with a *speedup of two* (similar to allocating two channels to each link), a greedy maximal weight algorithm (implementable in a distributed manner) can guarantee at least the network stability region Λ_1^* [17]. Our example above shows for a particular network that when *two channels are allocated*

such that each component satisfies OLoP, the stability region that can be *achieved* by a distributed algorithm is *strictly larger* than Λ_1^* . This is despite the fact that the partitioning operation model is more restrictive than the other model.

This example demonstrates that careful channel allocation taking into account topologies that satisfy OLoP can provide significant improvements over arbitrary channel allocation. Thus, it provides the motivation to study the characteristics of network topologies satisfying OLoP and to design channel allocation algorithms that exploit such characteristics.

IV. A STUDY OF LOCAL POOLING

A. Exhaustive Numerical Search

We performed a numerical study in which we searched over all interference graphs of up to 7 nodes. We employed Mathematica to identify all simple graphs, and Matlab to determine the maximal configurations (i.e. to obtain the matrices $M(V_I)$) and to verify the satisfaction of the OLoP conditions for each interference graph. The OLoP conditions are based on the SLoP conditions that were verified using the following linear program presented in [9].

$$c^* = \max_{c,\mu,\nu} c$$
s.t. $M(V_I)\mu \ge M(V_I)\nu + ce$

$$e'\mu = 1, \ e'\nu = 1, \ \mu,\nu \in \mathbb{R}_+^{|V_I|}, \ c \in \mathbb{R}$$

It has been shown in [9, Prop. 1] that the graph G_I satisfies SLoP if and only if $c^* = 0$.

In order to simplify the presentation of the numerical results, we first show that the OLoP conditions are satisfied by the disjoint union of two graphs (not sharing any vertices in common) satisfying the OLoP conditions. This allowed us to restrict our search to connected simple graphs.

Proposition 1: A graph $G_I = G_I^1 \cup G_I^2$ (disjoint union) satisfies OLoP, if and only if G_I^1 and G_I^2 satisfy OLoP.

Proof: Suppose G_I satisfies OLoP. Consider all induced subgraphs restricted to the vertices of G_I^1 . Then, any such induced subgraph satisfies the SLoP conditions by our assumption that G_I satisfies OLoP. Thus, G_I^1 satisfies OLoP. The same reasoning provides that G_I^2 satisfies OLoP. Suppose that G_I^1 and G_I^2 satisfy OLoP. Then, any induced subgraph of G_I can be split into disjoint induced subgraphs on G_I^1 and G_I^2 . For the induced graph on G_I^1 , our assumption provides that there exists nonzero $\alpha_1 \geq 0$ that multiplies any maximal independent vector on the induced subgraph to yield a constant c_1 . Similarly, there exists α_2 and c_2 for the induced subgraph on G_I^2 . Every maximal independent set of the induced subgraph of G_I must be the disjoint union of a maximal independent set of the induced subgraph on G_I^1 and a maximal independent set of the induced subgraph on G_I^2 . Thus, the augmented vector (α_1, α_2) must yield a constant value of $c_1 + c_2$ for all maximal independent sets of the induced subgraph on G_I .

We note that in the following section we will present several additional theoretical results regarding LoP in general graphs. A specific case of one of the results that will be presented

⁷In [9], it was shown that under *restricted* arrival processes (subject to a variance constraint and a large deviation bound), a maximal weight matching algorithm is stable in the 6-node ring. In this work the arrival processes are not restricted in this way.

⁸Note that this region is, of course, still smaller than Λ_2^* (the stability region of a network with two channels, achievable by a centralized algorithm).




Fig. 3. 7-node graphs that fail OLoP: (a) configurations where the induced graph over the outer 6 nodes is a 6-ring (the dotted lines indicate edges that can exist), and (b) the only 7-node graph that has no induced 6-ring subgraph and fails SLoP.

there (Lemma 1) is that graphs that have a node with degree 1 satisfy SLoP. This allowed us to restrict our search to graphs that do not have vertices of degree 1, thereby significantly reducing the computation time. We first considered all connected interference graphs having up to 5 vertices that do not have vertices of degree 1. There are 15 such graphs. We obtained the following numerical result.

Numerical Result 1: All connected simple graphs of up to 5 nodes that do not have vertices of degree 1 satisfy SLoP. This immediately implies that all graphs having up to 5 vertices (there are 52 such graphs) satisfy OLoP. Next, we considered graphs of 6 vertices (there are 61 such connected graphs without degree 1) and obtained the following result.

Numerical Result 2: All graphs of 6 vertices except the 6-node ring satisfy SLoP.

Numerical Results 1 and 2 together imply that all graphs of up to 6 vertices except the 6-node ring satisfy OLoP.

Finally, we considered all graphs of 7 vertices. We first removed from consideration all such graphs having a 6-ring as an induced subgraph, since due to the failure of SLoP in a 6-ring, OLoP fails in these graphs by definition. There are 12 such graphs, and their general form is depicted in Fig. 3(a). Among the remaining graphs of 7 vertices, we can then guarantee that there are no induced subgraphs, having 6 vertices or fewer, that fail the SLoP conditions.

Numerical Result 3: There is one graph of 7 vertices which does not have an induced 6-ring on any subset of 6 nodes that fails the SLoP conditions. This graph is depicted in Fig. 3(b).

To conclude, almost all 1,252 graphs of up to 7 nodes satisfy OLoP (specifically, 14 fail OLoP). All attempts at numerical evaluations for graphs of greater than 7 vertices suffered computational difficulty. Therefore, in the following section we focus on generating large graphs satisfying OLoP from small components.

B. Constructive Approach

Our first observation is about connecting a graph and a clique (complete graph).

Lemma 1: If G_I satisfies OLoP, then the graph G_I^* , which consists of G_I sharing a single vertex with clique $K_n, n \geq 2$, satisfies OLoP.

Proof: Assume that G_I satisfies OLoP. Denote by v the vertex of G_I that is shared with clique K_n . We need only consider the induced subgraphs of G_I^* containing a vertex $v^* \neq v$ belonging to the clique K_n , since all other induced subgraphs are subgraphs of G_I and satisfy SLoP by our initial assumption. Clearly, the maximal independent sets of any such induced subgraph (whose vertex set is designated by V) either

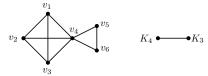


Fig. 4. An interference graph composed of two cliques and the corresponding *tree of cliques* graph.

include vertex v or v^* , but never both vertices. Consequently, the vector α having all zero entries except at the indices corresponding to vertices of K_n , where the entries are set to 1, yields $\alpha'M(V)=\mathbf{e}'$. Thus, such a subgraph satisfies SLoP. This holds for all induced subgraphs of G_I^* that include v^* , and we conclude that G_I^* satisfies OLoP.

From the proof of Lemma 1 it can be seen that a graph that has a node with degree 1 (such a graph can be viewed as a graph G_I sharing a node with K_2) satisfies SLoP. Recall that we have used this result in Section IV-A to reduce the number of graphs in our numerical search. Moreover, the observation in [9] that any interference graph that is a tree (or forest) satisfies OLoP can be immediately obtained using Lemma 1. We note that in Section IV-C we will show that even under the simple primary interference constraints, the only interference graph that can be a tree is a line. Therefore, we now study more complicated interference graphs.

Lemma 2: Every complete graph satisfies OLoP.

Proof: Consider the complete graph $G_I = K_n$. Then clearly any subset of the nodes of G_I , labeled V, also generates a complete induced subgraph. Each maximal independent set of a complete graph can only contain one vertex, from which we conclude that M(V) is the identity matrix of size |V|. Thus, we can use $\alpha = \mathbf{e}$, which yields $\alpha' M(V) = \mathbf{e}'$ for any V, from which we conclude that every induced subgraph satisfies SLoP, and consequently that G_I satisfies OLoP.

We define a *tree of cliques* as follows (an example is provided in Fig. 4) and derive the following Theorem.

Definition 7: A tree of cliques is composed of cliques connected to each other in a tree structure. Its nodes can be equated to cliques and its edges imply a shared vertex between two adjacent cliques. No vertex can be shared by more than two adjacent cliques.

Theorem 2: A tree of cliques satisfies OLoP.

Proof: Consider any clique G_I^1 on the tree. By Lemma 2 this clique satisfies OLoP. Then, consider any clique adjacent to G_I^1 in the tree of cliques, and denote the graph of the two combined cliques G_I^2 . Since G_I^1 and the adjacent clique share only a single vertex, we can apply Lemma 1 to conclude that G_I^2 satisfies OLoP. By iteratively adding successive cliques to the overall graph under consideration, we see that each resulting graph must satisfy OLoP by Lemma 1. Thus, the overall tree of cliques must satisfy OLoP.

The next theorem considers cliques connected by disjoint edges, where no two connecting edges share any vertices in common. Consequently, at most $\min\{m,n\}$ edges can connect K_m and K_n while maintaining an overall simple graph. The proof considers four possible subgraph configurations and demonstrates SLoP for each type. The main idea is that each clique usually contributes a single vertex to every maximal

independent set of each subgraph.

Theorem 3: If two cliques are connected by any number of disjoint edges, the combined graph satisfies OLoP.

Proof: Designate the two cliques $G_I^1 = (V_I^1, E_I^1)$ and $G_I^2 = (V_I^2, E_I^2)$, where $V_I^1 \cap V_I^2 = \emptyset$ and $E_I^1 \cap E_I^2 = \emptyset$. Further, let E_d be the set of disjoint edges connecting G_I^1 and G_I^2 . We then have $G_I = (V_I, E_I)$, where $V_I = V_I^1 \cup V_I^2$ and $E_I = E_I^1 \cup E_I^2 \cup E_d$. Consider the induced subgraph over the vertex set $V \subseteq V_I$. If $V \cap V_I^1 = \emptyset$ or $V \cap V_I^2 = \emptyset$, then Lemma 2 implies that V satisfies SLoP. If $|V \cap V_I^1| = 1$ and there exists $v \in V_I^2$ such that $(V \cap V_I^1, v) \in E_d$, then Lemma 1 ensures that SLoP is satisfied for V. If $|V \cap V_I^1| = 1$ and there is no $v \in V_I^2$ such that $\{V \cap V_I^1, v\} \in E_d$, then the induced subgraph over V consists of the disjoint union of two cliques, which satisfies SLoP by Lemma 2 and Proposition 1. The same reasoning applies when $|V \cap V_I^2| = 1$. Finally, when $|V \cap V_I^1| > 1$ and $|V \cap V_I^2| > 1$, we claim that every maximal independent set of the induced subgraph of vertices V in G_I contains two vertices. Denote by G_I^1 the induced subgraph over G_I^1 and G_I^2 that over G_I^2 . Since both G_I^1 and G_I^2 are cliques, no more than two vertices can belong to any independent set, one in each clique. Suppose a maximal independent set contains one vertex, v, without loss of generality this vertex belongs to G_I^1 . By definition of the set E_d , v can only share an edge with a single vertex of G_I^2 . Then, if no vertex of G_I^2 can be added to the independent set, G_I^2 must be K_1 , since otherwise any vertex of G_I^2 not incident on v could be added. This is a contradiction. Consequently SLoP must be satisfied on such a subgraph. Thus, we have that SLoP is satisfied on any subgraph of G_I , which implies that OLoP is satisfied.

We now consider a generalized structure of the one defined in Definition 7, which we term "tree-of-blocks". We generalize the types of structures that can correspond to each vertex of a tree. We already showed that a clique is one such structure. We next show that two cliques connected by any number of disjoint edges is another such structure. We again require that two "blocks" can only share at most one vertex in common.

Theorem 4: A "tree-of-blocks", where each block is either a clique K_n , $n \ge 2$ or a pair of cliques K_n , K_m , $n, m \ge 1$, connected by any number of disjoint edges, satisfies OLoP.

Proof: Any connected subgraph of a tree of blocks is tree of blocks or a forest of blocks. Thus, we only need to consider satisfaction of the SLoP properties of any tree of blocks, which will provide the satisfaction of OLoP for any tree of blocks. If the tree of blocks G = (V, E) has any clique $K_n, n \geq 2$ associated with a leaf of the tree, then one vertex of this clique must belong to every maximal independent set of the tree of blocks. Hence, setting $\alpha_i = 1$ for any vertex corresponding to this clique and $\alpha_i = 0$ otherwise provides $\alpha' M(V) = \mathbf{e}'$ and we conclude that SLoP is satisfied. It remains to consider the case where every leaf of the tree of blocks corresponds to two cliques connected by any number of disjoint edges. Consider any such block and in particular focus on the clique that has no other blocks sharing a vertex with it. Then, it is clear that the proof of Theorem 3 applies to this clique, in that there must exist a vertex of this clique in every maximal independent set of vertices in G. Thus, SLoP must be satisfied for this configuration. Since SLoP is satisfied for any tree of blocks, and each subgraph of a tree of blocks is a forest of blocks, OLoP is satisfied for any tree of blocks.

C. Primary Interference Constraints

As mentioned above, the primary interference constraints yield an interference graph G_I which is the line graph of the network graph G_N . In this section, we study the restrictions imposed on such interference graphs. We begin by considering the only 7-node graph, which does not have an induced 6-ring, that failed SLoP (depicted in Fig. 3(b)).

Proposition 2: Under primary interference constraints, the interference graph presented in Fig. 3(b) cannot correspond to any valid network graph.

Proof: According to [11] a graph is a line graph, if and only if it does not contain any one of 9 specific induced subgraphs. In particular, the following graph is one of the 9 subgraphs, with vertices of Fig. 3(b) labeled appropriately to show the correspondence.



We conclude that *only* the 6-ring leads to failure of the OLoP conditions in any network graph having 7 edges or fewer. By similar arguments, we can show that other interference graphs cannot exist under primary interference constraints. For example, we can show that there is no network graph whose interference graph (line graph) is a tree having a node degree greater or equal to 3. Any such tree has as an induced subgraph the complete bipartite graph $K_{1,3}$ (also known as the "claw"). According to [11], the existence of such an induced subgraph precludes the possibility that this interference graph is the line graph of any network graph.

Although there is no interference graph that is a tree, a network graph that is a tree can of course exist. It can be shown that the interference graph of such a network graph is always a tree of cliques, defined in Definition 7. The following corollary is an immediate result of Theorem 2. According to this corollary, maximal weight matching algorithms are stable (provide 100% throughput) in trees. To the best of our knowledge, this corollary provides the first non-trivial network structure in which simple distributed algorithms are stable. The channel allocation algorithms that will be presented in Section V are based on this observation.

Corollary 1: Under primary interference constraints, the interference graph of a tree network graph satisfies OLoP.

Based on the results presented in Section IV-B, we can construct other non-trivial networks in which maximal weight matching algorithms are stable. For example, Theorem 4 implies that the network described in Fig. 5 satisfies OLoP, and thus is stable under distributed scheduling. Developing network partitioning algorithms that efficiently take advantage of such topologies is a subject for further research.

⁹Note that while in [9] it was shown that maximal weight matching algorithms are stable in tree *interference* graphs, the corollary shows that they are stable in tree *network* graphs.



Fig. 5. Example of a network graph whose interference graph satisfies OLoP.

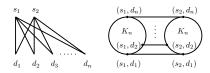


Fig. 6. A network graph for a $K_{2,n}$ bipartite graph (2 \times n input-queued switch) and the corresponding interference graph.

We have obtained additional results that concern bipartite graphs. Although mesh networks are usually not bipartite, bipartite graphs provide insight regarding the performance of our partitioning algorithms. Since input-queued switches are bipartite graphs with primary interference constraints, an additional byproduct is insight regarding switches. The following corollary generalizes a recent result presented in [4] regarding a 2×2 input-queued switch.

Corollary 2: A maximal weight matching algorithm achieves 100% throughput in a $K_{2,n}$ bipartite graph (i.e. in a $2 \times n$ input-queued switch).

Proof: A $K_{2,n}$ bipartite network graph is depicted on the left in Fig. 6. Its interference graph can then easily be shown to be two cliques of size n (K_n), connected by n disjoint edges, as depicted on the right in Fig. 6. The result is then directly derived from Theorem 3.

It follows that a $K_{4,n}$ bipartite graph can be partitioned into two subgraphs, each of whose interference graphs satisfies OLoP. In Section V-B, we will use this observation to evaluate the performance of our channel allocation algorithms.

V. CHANNEL ALLOCATION

The Channel Allocation Problem, introduced in Definition 4, seeks to assign a channel to every link such that each partition (operating in a different channel) can achieve 100% throughput by a distributed maximal weight scheduling algorithm. In this section our objective is to develop channel allocation algorithms that: (i) provide a large stability region and (ii) allow simple distributed algorithms to achieve this region. As in Section IV-C, in order to demonstrate the presented concept, we assume that primary interference constraints hold.

In terms of LoP conditions, we seek to partition the network edges into channels such that the interference graph in each channel satisfies OLoP. The OLoP requirement is extremely challenging to incorporate into an optimization algorithm that generates a channel allocation, because it seeks the SLoP property for every subgraph on each channel. However, Corollary 1 shows that network graphs that are trees satisfy OLoP. Thus, it is sufficient to partition the edges of the network graph into channels such that each channel's network graph is a forest. This is the basis for our channel allocation algorithms.

Our channel allocation problem is equivalent to a coloring problem on the network graph. Namely, we seek to color the network edges such that edges of a single color do not compose a cycle (i.e. each color composes a forest). The minimum number of colors is known as the graph arboricity and can be found by an $O(m^2)$ algorithm [10].

Initially, we assume that all nodes have the same number of radios and that this number is equal to the number of channels (i.e. $R(v) = k \ \forall v \in V_N$). When the number of available colors (channels) k is fixed, the k-forest problem [10], [15] seeks to find the maximum number of edges of the graph that can be colored using only k colors without closing a single color cycle. This problem can be formulated as a matroid¹¹ partitioning or a matroid intersection problem. In order to enable the development of capacity expansion algorithms, we focus on the matroid intersection formulation. Under this formulation, the k-forest problem makes use of two matroids: the graphic matroid and the partition matroid. In our setting, we define these matroids by considering the graph $G_N^k = (V_N^k, \mathcal{E})$, equal to k disjoint copies of the network graph G_N . The graphic matroid $\mathcal{M}_1=(\mathcal{E},\mathcal{I}_1)$ assigns to \mathcal{I}_1 all possible forests in G_N^k . The partition matroid $\mathcal{M}_2 = (\mathcal{E}, \mathcal{I}_2)$ partitions \mathcal{E} into $m \triangleq |E_N|$ sets, where the *i*-th set, \mathcal{E}_i , contains all k copies of edge i. The collection \mathcal{I}_2 contains all sets of edges that have no more than a single element in any set of the partitions: $I \in \mathcal{I}_2$ implies $|I \cap \mathcal{E}_i| \leq 1$ for $i = 1, \ldots, m$. By associating with each copy of G_N in G_N^k a unique color, it can be seen that the sets belonging to $\mathcal{I}_1 \cap \mathcal{I}_2$ can be equated to colorings, where each subgraph of a particular color is a forest. This directly corresponds to a valid channel allocation, where each channel's network graph is a forest. The k-forest problem is to find for a given k the largest set of edges belonging to the matroid intersection of the graphic and partition matroids.

A. Partitioning Algorithms

Our first algorithm for the k-forest problem is the suboptimal Breadth-First Search (BFS) algorithm. Such an algorithm was used in [21] as a heuristic solution to this problem. Its major advantage is its low complexity of O(k(m+n)). Yet, in Section VI we will show that there is a large gap between the BFS solution and the optimal solution.

Therefore, we selected an optimal algorithm as a basis for developing our capacity expansion algorithms. The optimal solution to the k-forest problem can be found in polynomial time [10], [15] by several algorithms. One of these algorithms is the Matroid Cardinality Intersection (MCI) algorithm of Lawler [15]. Given a valid coloring $I \in \mathcal{I}_1 \cap \mathcal{I}_2$, the MCI algorithm searches for an augmenting path, consisting of an alternating sequence of edges not in I and edges in I, such that when the edges of the path belonging to I are removed from Iand those not belonging to I are added, the resulting coloring (channel allocation) belongs to $\mathcal{I}_1 \cap \mathcal{I}_2$ and its cardinality has increased by 1 (for more details see [15]). The complexity of the MCI algorithm is $O(km^2n' + k^2mn(n')^2)$, where n' = $\min\{n, m/k\}$. In the description of the following algorithms, we refer to two copies of the same edge on different colors in G_N^k as parallel edges.

¹⁰We will show below that this assumption can be relaxed.

 $^{^{11}}$ A matroid is a combinatorial structure $\mathcal{M}=(\mathcal{E},\mathcal{I})$ in which \mathcal{E} is a finite set of elements, and \mathcal{I} is a collection of subsets of \mathcal{E} satisfying (i) $\emptyset \in \mathcal{I}$, and if $I \in \mathcal{I}$, then all proper subsets of I belong to \mathcal{I} , and (ii) if $I_1,I_2 \in \mathcal{I}$ with $|I_2|=|I_1|+1$, then there exists $e \in I_2$ such that $I_1 \cup \{e\} \in \mathcal{I}$.

Our channel allocation framework admits the practical situation where each node v is equipped with R(v) radios (interfaces). Namely, different nodes have a different number of radios. In the formulation of the matroid intersection problem, we define the graph G_N^k as the disjoint union of k identical copies of the network G_N . This corresponds to the case, where each node is equipped with exactly k radios. Essentially, rather than generating k copies of each network graph edge, each network link should only have an edge represented in the i-th copy of the network graph G_N when there is a radio for that link available for use of the i-th channel. Without loss of generality we refer to any graph defined in this manner as $G_N^k = (V_N^k, \mathcal{E})$. The matroid intersection properties, the MCI algorithm, and the algorithms described in Section V-B can then be applied to G_N^k .

Once the channel allocation is performed, at each time slot, one can use the distributed approximation algorithm of [12] that finds the maximal weight (greedy) solution, thereby providing 100% throughput. The (local) computational complexity of this algorithm is O(1), which is low relative to the $O(n^3)$ complexity of a centralized optimal algorithm required to solve (1) [15]. In addition, the centralized algorithm has to collect queue backlog information from all nodes at each time slot (for an extended comparison see [19]).

In the realistic situation where the number of channels k is fixed and *insufficient* to partition all the network edges into k forests, we apply the MCI algorithm (or BFS) to generate an initial allocation that is a k-forest, and assign the unallocated network edges to the k-th channel. Thus, the first k-1 channels are guaranteed to satisfy OLoP, while the k-th channel operates at a worst-case 50% throughput.

A (theoretical) optimal solution will partition the graph into the minimum number of OLoP satisfying components, whereas our algorithms partition into forests. In order to evaluate the performance of our algorithms, we consider complete bipartite graphs. It can be shown that two channels are necessary and sufficient to guarantee the satisfaction of OLoP in $K_{3,3}$. Applying MCI, we find that the arboricity of $K_{3,3}$ is 2 and conclude that MCI achieves the minimum number of channels to guarantee OLoP. This and similar results point to the strong performance of the MCI algorithm in partitioning the network into a small number of channels satisfying OLoP. Yet, the following lemma provides a lower bound on the performance in general. Define $\kappa^*(G_N)$ as the minimum number of channels necessary to partition the edges of a network graph G_N such that the interference graph of each partitioned subgraph satisfies OLoP.

Lemma 3: For $\varepsilon > 0$ there is no approximation algorithm that partitions a network graph G_N into $\kappa(G_N)$ forests, where $\kappa(G_N) \leq (1.5 - \varepsilon)\kappa^*(G_N), \forall G_N$.

Proof: Consider a $K_{4,4}$ bipartite network graph. It can be partitioned into two $K_{2,4}$ network graphs. Due to Corollary 2, under primary interference constraints, an interference graph of $K_{2,4}$ satisfies OLoP. Therefore, 2 channels are sufficient to guarantee the satisfaction of OLoP in $K_{4,4}$. Namely,

 $\kappa^*(K_{4,4}) = 2$. Since $K_{4,4}$ has 8 nodes, any forest in such a graph can have at most 7 edges. Since $K_{4,4}$ has 16 edges, its arboricity must be at least 3 (i.e. $\kappa(K_{4,4}) = 3$). Hence, there exists a graph G_N for which $\kappa(G_N) = 1.5\kappa^*(G_N)$.

B. Capacity Expansion Algorithms

An important undesirable feature of the MCI and BFS algorithms is that each successive channel has a *maximal* number of network edges assigned to it, given the assignment to the previous channels. We wish to balance the trees in order to expand the capacity.

We present three algorithms for improving the network capacity properties. Since the admissible region restricts the summed throughput of all edges incident on the same vertex in the network graph to 1, it is desirable to minimize the maximum vertex degree over the network graphs on each channel. The first algorithm is called R-GREEDY, and it operates by greedily selecting edges incident on vertices of maximum degree and seeking any channel that they can be reallocated to, such that the new allocation belongs to $\mathcal{I}_1 \cap \mathcal{I}_2$ and the allocation has an improved maximum degree. We note that $e = (v_i, v_j)$ implies that $v_i \in e$ and $v_j \in e$. The algorithm makes use of the function $\mathrm{TF}_1(I)$, which returns a negative value when the maximum degree or number of vertices at maximum degree under allocation I improves upon that of a reference allocation, I_0 .

$$\begin{split} & \mathrm{TF}_1(I) = \Delta_I^* - \Delta_{I_0}^* \\ & + \mathbf{1}_{\{\Delta_I^* = \Delta_{I_0}^*\}} \left(\sum_v \mathbf{1}_{\{\Delta_I(v) = \Delta_I^*\}} - \sum_v \mathbf{1}_{\{\Delta_{I_0}(v) = \Delta_{I_0}^*\}} \right). \end{split}$$

Above, $\Delta_I(v)$ denotes the degree of vertex v in graph (V_N^k, I) , Δ_I^* indicates the maximum vertex degree in graph (V_N^k, I) , and $1_{\{\cdot\}}$ is the indicator function. The complexity of the R-GREEDY algorithm is O(dnmkn'), where d is the maximum vertex degree in G_N .

Algorithm Greedy Reallocation (R-GREEDY)

- 1: **begin** with any edge set $I \in \mathcal{I}_1 \cap \mathcal{I}_2$ (this could be the output of BFS or MCI)
- 2: repeat
- $I_0 \leftarrow I$
- 4: **if** $\exists e_1 \in I, e_2 \notin I$ such that $\exists v \in e_1, \Delta_I(v) = \Delta_I^*, \operatorname{TF}_1((I \setminus \{e_1\}) \cup \{e_2\}) < 0$ **then**
- 5: $I \leftarrow (I \setminus \{e_1\}) \cup \{e_2\}$
- 6: **until** I equals I_0

Our second and third capacity expansion algorithms search for capacity improvements by directly attempting to balance the vertex degrees over all channels. They make use of augmenting paths in the spirit of the MCI algorithm to find new locations for edges that are incident on heavily-loaded vertices. The *maximum degree reallocation* algorithm (R-MAXD) seeks to minimize the maximum degree over vertices in all channels. It proceeds by disabling edges incident on maximum degree vertices and searching for augmenting paths that do not use such edges. The algorithm uses the function TF₁ for evaluating channel allocations, and the function

¹²When different nodes have a different number of radios, the specific allocation of the links to the different copies may affect the capacity region. An efficient allocation algorithm is a subject for further research.

 $\mathrm{ESF}_1^0(I)$ for selecting candidate edges to disable. $\mathrm{ESF}_1^0(I)$ returns all edges incident on vertices having maximum degree in graph (V_N^k, I) ,

$$\mathrm{ESF}_{1}^{0}(I) = \{ e \in I : v \in e, \, \Delta_{I}(v) = \Delta_{I}^{*} \}.$$

The average degree reallocation algorithm (R-AVGD) seeks to reduce any vertex degree in the graph so long as the reduction does not lead to higher vertex degrees or more vertices of maximum degree elsewhere in the graph. R-AVGD employs the performance evaluation function TF_2 ,

$$\textstyle \mathrm{TF}_2(I) = \sum_{i=1}^{\Delta_I^*} 2^i \mathrm{sign} \left(\sum_v \mathbf{1}_{\{\Delta_I(v)=i\}} - \mathbf{1}_{\{\Delta_{I_0}(v)=i\}} \right).$$

Above, the function sign(x) = -1 if x < 0, sign(x) = 1if x > 0, and sign(0) = 0. The function $TF_2(I)$ returns a negative value when the first entry at which the degree sequence¹³ of (V_N^k, I) differs from that of (V_N^k, I_0) is lower in the sequence of (V_N^k, I) than that in (V_N^k, I_0) . This function encourages trading higher degree vertices for more vertices of lower degree. R-AVGD also makes use of the function $\mathrm{ESF}_2^v(I)$, which returns all edges incident on vertex v in I, $\mathrm{ESF}_2^v(I) = \{e \in I : v \in e\}$. We simultaneously present both algorithms as Algorithms 1/2, making use of the parameter $PARAM_i$, with $PARAM_1 = \{0\}$, and $PARAM_2 = V_N^k$.

Algorithm 1/2 Maximum Degree/Average Degree Reallocation algorithms (R-MAXD [i = 1]/R-AVGD [i = 2])

20:

21: return $I_{\rm rmci}$

```
1: begin with any edge set I \in \mathcal{I}_1 \cap \mathcal{I}_2
2: repeat
        I_0 \leftarrow I
3:
        for v \in PARAM_i do
4:
            I \leftarrow \arg\min_{\tilde{I}} \{ \mathrm{TF}_i(\tilde{I}) :
             \tilde{I} = \text{CE-MCI}(I, \{e\}, \text{ESF}_i^v, \text{TF}_i, 1), e \in \text{ESF}_i^v(I)\}
6: until I equals I_0
```

R-MAXD and R-AVGD employ the recursive procedure CE-MCI that successively disables edges until an improved augmenting path is found, or all possible configurations are exhausted. CE-MCI takes as input the initial channel allocation I, the set of edges E_0 to exclude when it attempts to search for augmenting paths, the functions ESF and TF, and an integer to track the depth of the recursion. The maximum depth of the recursion can be set using the constant D_MAX. While the MCI algorithm modifies the channel allocation at each iteration upon the discovery of its first augmenting path, CE-MCI labels over the entire graph and selects the best augmenting path available between all such paths found, in terms of the function TF.

The complexity of the algorithms is a function of the complexity of the MCI algorithm, which we denote by c(MCI). The complexity of R-MAXD is $O(dnm^{D_MAX}c(MCI))$ and of R-AVGD is $O(d^{D_MAX}nmc(MCI))$. As long as the search depth D_{MAX} is low, the complexity is reasonable. In the following section, we will see that significant capacity improvement is achieved for $D_MAX = 2$.

```
Algorithm CE-MCI(I_0,E_0,ESF,TF,Depth)
 1: \mathcal{I} = \{I_0 \setminus E_0\}
 2: while \exists I \in \mathcal{I} with |I| < m do
         \mathcal{I} \leftarrow \mathcal{I} \setminus \{I\}
         remove labels from all edges; assign I_+ = I_- \leftarrow \emptyset
 4:
         label '+' on every edge e such that I \cup \{e\} \in \mathcal{I}_1 and
         e \cap E_0 = \emptyset
 6:
         while e = [edge with oldest unscanned label] \neq \emptyset do
            if e is labeled '+' and I \cup \{e\} \in \mathcal{I}_2 then
 7:
 8:
               trace the alternating path of '+' and '-' labels that
               lead to the '+' label at e by assigning edges labeled
                '+' to I_+ and those labeled '-' to I_-
               \mathcal{I} \leftarrow \mathcal{I} \cup \{(I \setminus I_{-}) \cup I_{+}\}
 9:
            else if e is labeled '+' then
10:
11:
               label '-' on the edge in I that is parallel to e (if
                the edge is unlabeled)
12:
            else
               label '+' on each unlabeled edge in the unique
13:
               cycle in (V_N^k, I \cup \{e\})
14: \mathcal{I} \leftarrow \mathcal{I} \cup \{I_0\}; I_{\text{rmci}} \leftarrow \arg\min_{I \in \mathcal{I}} \text{TF}(I)
15: if TF(I_{rmci}) = TF(I_0) then
         (failed to generate an improved augmenting path)
16:
         if Depth < D_MAX then
17:
            I_{\text{rmci}} \leftarrow \arg\min_{I} \{ \text{TF}(I) : 
18:
            I = \text{CE-MCI}(I_0, E_0 \cup \{e\}, \text{ESF,TF,Depth+1}),
            e \in \mathrm{ESF}(I_0 \setminus E_0)
19:
            I_{\text{rmci}} \leftarrow I_0
```

The channel allocation algorithms, as described, make no use of knowledge regarding traffic. In situations where traffic statistics are known, it is desirable to have a channel allocation that accounts for different levels of load at various nodes. Nodes can be assigned different levels of priority by associating with each node v a weight w_v . For example, a gateway node that is anticipated to have a high level of incoming traffic can be assigned a high weight. Continuing the example, if we apply the performance evaluation function $TF_3(I) = \sum_v w_v \delta_I(v)$, along with parameters $PARAM_2 =$ V_N^k and $\mathrm{ESF}_2^v(I)$ in the algorithmic framework presented in Algorithms 1/2, then the algorithm will attempt to minimize $TF_3(I)$. It is clear that when the gateway node has high weight, the resulting channel allocation will favor low node degree on every channel incident on the gateway node. Obviously, this discussion oversimplifies the difficult and related problem of conducting channel allocation when traffic statistics are known. However, it does serve as a demonstration of how this goal can be achieved in our framework.

VI. PERFORMANCE EVALUATION

The partitioning and capacity expansion algorithms presented in Section V were implemented in Matlab and tested on numerous randomly generated networks. In this section we briefly describe the numerical results obtained for a number of representative cases. All presented results have been obtained

¹³The degree sequence of a graph G is a nondecreasing sequence of the vertex degrees of G.

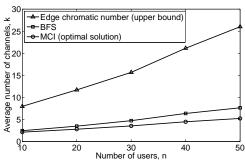


Fig. 7. Average number of channels in the optimal solution, the number required by the BFS algorithm, and the upper bound.

for randomly generated instances in which the nodes are uniformly distributed in a plane of size $1000m \times 1000m$, with a link existing between two nodes if the distance between them is at most 250m. We intentionally present results regarding relatively dense networks, since in very sparse networks the partitioning solution is often trivial and does not shed light on the tradeoffs involved in capacity expansion. As in the previous sections, we assumed that primary interference constraints hold. The presented results were obtained assuming that the number of radios equals the number of channels and is the same for all nodes (i.e. $R(v) = k \ \forall v$). As described in Section V-A, this assumption can be easily relaxed.

A. Partitioning Algorithms

Fig. 7 compares the average number of channels (k) required by the BFS and the MCI algorithms. The results are presented as a function of the number of nodes in the network (n), where for each value of n, the average was obtained over 100 different random instances. Over all cases tested, the BFS algorithm required on average 32% more channels than the optimal MCI algorithm. Hence, despite the higher computational complexity, using a matroid intersection algorithm is beneficial.

Fig. 7 also presents an *upper bound* on the edge chromatic number, which is the minimum number of colors (channels) such that an edge coloring exists having no two equally colored edges incident on the same vertex. According to Vizing's Theorem, the edge chromatic number is bounded above by Δ^*+1 , where Δ^* is the maximum vertex degree in the network [11]. The large gap between the optimal solution and the edge chromatic number upper bound arises because under edge coloring, all edges can be active simultaneously, while MCI creates trees on which transmissions still have to be scheduled. Hence, by using edge coloring, the capacity region is enlarged to $\lambda_{ij} \leq 1 \, \forall (i,j) \in E_N$. In many network instances, such a large capacity expansion requires numerous channels.

B. Capacity Expansion Algorithms

We now demonstrate the operation of the different capacity expansion algorithms on a specific randomly generated network with 20 nodes. Fig. 8 illustrates an example of the channel allocations performed by the different algorithms in a network in which the required number of channels is 4. The

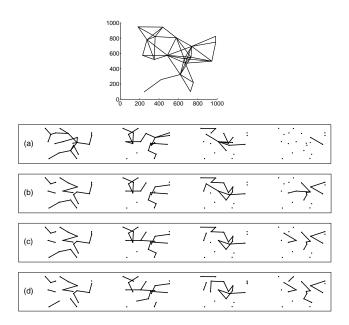


Fig. 8. Channel assignments by (a) MCI (b) R-Greedy (c) R-MaxD, and (d) R-AvgD.

figure presents the network and then, for each algorithm, the 4 forests. Fig. 8(a) presents the solution obtained by the MCI algorithm. It can be seen that the leftmost forest is relatively dense, while the rightmost tree is sparse (it includes only a single edge). The capacity is not efficiently allocated in this solution, since most of the nodes do not use the fourth channel, while the first channel has to be shared by many links.

Fig. 8(b) presents the allocation performed by algorithm R-GREEDY, using the MCI solution as input. It can be seen that several edges now moved to the fourth (rightmost) channel. Fig. 8(c) presents the allocation performed by algorithm R-MAXD, using the R-GREEDY solution as input. The R-GREEDY solution had two vertices of degree three, and R-MAXD manages to manipulate the allocation such that only a single vertex has degree three. The solution from R-MAXD is used as input in R-AVGD to obtain the channel allocation of Fig. 8(d). Though the maximum vertex degree remains at three, lower degree vertices have had their degrees improved, with many more edges in this allocation entirely disconnected.

The example above demonstrates the operation of the capacity expansion algorithms. We now quantitatively evaluate their performance. Given a specific channel allocation it is not straightforward to represent the capacity region. This results from the fact that it is a polytope in \mathbb{R}_+^m . Yet, in order to obtain some insight, we make the following simplifying assumption regarding the capacity allocation that takes place once the channels are assigned to the links. We assume that some degree of fairness exists, and therefore, if possible, all edges connected to a node receive an equal share of the node capacity. This is sometimes impossible, due to a capacity limit resulting from the other node connected to an edge. Consequently, under this assumption the throughput on an edge (i,j) operating in channel k will be at least $(\max(\Delta_{i,k}, \Delta_{j,k}))^{-1}$, where $\Delta_{i,k}$ is the number of edges adjacent to node i that use channel k.

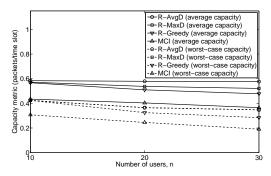


Fig. 9. Average and worst-case capacities.

Accordingly, the first performance measure is *Average Capacity*, which is the average over all edges $(i,j) \in E_N$ of the above value. The second performance measure is the *Worst-Case Capacity*, which is the lowest capacity allocated to a link in the network. This is inversely proportional to the maximum node degree over all nodes and all channels. Using the above notation, it is equal to $(\max_{i,k} \Delta_{i,k})^{-1}$.

Fig. 9 illustrates these performance metrics for random networks with different numbers of nodes (n). For each value of n, the results were averaged over 50 different random network instances. It can be seen that both for the worst case and the average case, R-GREEDY provides significant throughput improvement over the MCI algorithm (average improvement of 29% and 40% in the average and worst-case capacity, respectively). This is notable, since the complexity of the greedy capacity expansion algorithm is small relative to that of MCI. When using the R-MAXD and R-AVGD, we employed a maximum search depth of D₋MAX = 2. This implies that the complexities of R-MAXD and R-AVGD are respectively $O(dnm^2)$ and $O(d^2nm)$ times the complexity of MCI. Despite the higher complexities, the value of these algorithms is evident from their ability to significantly improve the performance metrics. Relative to the MCI solution, R-MAXD achieves average improvements of 36% and 56% in the average and worst-case capacities, respectively, while R-AVGD achieves 45% and 56%, respectively. 14 There is an evident tradeoff between complexity and performance. Since the channel allocation problem is solved in a different time scale from the scheduling problem, it seems beneficial to use R-MAXD or R-AVGD.

In realistic situations the number of channels and radios is bounded. Fig. 10 depicts the average capacity metric versus the number of available channels (k) for a network with 20 nodes. For each value of k, the results were averaged over 50 different random network instances. Given a fixed k, the MCI, R-GREEDY, R-MAXD, and R-AVGD algorithms were enlisted to obtain and expand the capacity of k-forests. In instances where there were edges that could not be included in a valid k-forest, these edges were added to the last generated forest (at channel k). As explained in Section V-A, the first k-1 channels are guaranteed to satisfy OLoP, while the k-th channel operates at a worst-case 50% throughput. If

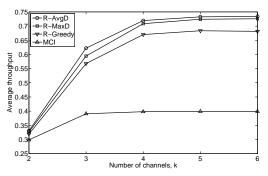


Fig. 10. Average capacities in a network with 20 nodes.

there was a cycle in the *k*-th channel, we assumed that the edges in the *k*-th channel achieve only 50% throughput when calculating the average capacity. Algorithms R-GREEDY, R-MAXD and R-AVGD provide significant improvement over the MCI algorithm alone.

C. Comparison with Other Channel Allocation Algorithms

Thus far, our simulation studies have provided absolute measures of the performance. It is also desirable to compare the performance of the algorithms to that of algorithms proposed in the literature. However, as mentioned in Section I, while we do not assume any knowledge regarding the arrival rates, most of the previous work regarding mesh networks rely on traffic statistics. Therefore, we had to carefully compare our algorithms to an algorithm which assumes some knowledge of the arrival rates. A well known efficient static channel allocation algorithm¹⁵ has been proposed by Kodialam and Nandagopal [14]. In this section, we show that the throughput obtained by our channel allocation algorithm is usually higher than the throughput obtained by the algorithm of [14].

In [14], the joint routing and channel allocation problem is considered. The routing problem is solved using a linear program, and subsequently the implied link loads are used to determine an effective channel allocation (see [14, Fig. 5]). Essentially, each (link,channel) combination is provided with a weight that reflects the maximum load on any constraint set containing this pair, and the algorithm successively determines the minimum weighted link and assigns a channel to that link. The algorithm as presented in [14] does not provide a tiebreaking condition for allocating a channel to a link, when multiple channels have the same weight. In our numerical studies, we find that the choice of tie-breaking condition has an effect on achievable throughput. Consequently, we distinguish between two versions of the algorithm:

- 1) Ties are broken by selecting the channel with lowest index referred to as the KN algorithm.
- Ties are broken by randomly selecting among equally weighted channels - referred to as the KN with Random Tie-Break (KN-RTB) algorithm.

We present results regarding four channel allocation methods: (i) our static channel allocation, where we apply the MCI,

¹⁴The plots of the worst-case capacity for R-AVGD and R-MAXD overlap.

¹⁵Recall from Section I that under static channel allocation, a channel is allocated to a link for an extended period of time.

R-GREEDY, R-MAXD, and R-AVGD algorithms in sequence, followed by assigning any unallocated edge to channel k, (ii) the static KN algorithm, (iii) the static KN-RTB algorithm, and (iv) dynamic channel allocation. Under the dynamic channel allocation links are not bound to channels, and (link,channel) combinations are activated at each slot based on maximal weight scheduling. Note that the dynamic channel allocation method has the advantage of being allowed to modify its channel allocation at each time slot. Consequently, its performance is superior to any static allocation scheme. Nevertheless, the throughput gap between static and dynamic channel allocations is of interest, since it clarifies some of the tradeoffs between performance and scheduler complexity.

It has been assumed in [14] that the traffic is known (i.e. the arrival rate vector Λ is explicitly considered as an input to the channel allocation algorithm of [14]). Although our algorithms do not need information regarding Λ , in order to perform a fair comparison, we assume that the KN and KN-RTB algorithms conduct channel allocation using the true arrival rate vector Λ . Namely, while Λ is known in advance to the KN and KN-RTB algorithms, it is not known to our algorithms. It has also been assumed in [14] that the traffic is deterministic. Under deterministic and known traffic, a fixed Time-Division Multiplexing (TDM) schedule can be used for serving the queues. Therefore, the KN algorithm has been designed to be used in conjunction with a TDM scheduler. Recall that our scheduling objective is to serve packets that arrive stochastically. Therefore, once the static channel allocation is obtained by any of the algorithms (including KN and KN-RTB), we assume that packets are served using maximal weight scheduling.

In our simulations, we consider k=3 available channels, with 3 radios at each node. We assume that packets arrive according to a Poisson arrival process. In order to measure performance in terms of throughput, we assume that the arrival rates to all links are equal, i.e. $\lambda_{ij}=\lambda$ for all $(i,j)\in E_N$. We will refer to the maximum value of λ for which the queues in the network remain stable (i.e. do not grow without bound) as the maximum achievable throughput of the network.

We first considered a random placement of n=25 nodes. Fig. 11 plots the average aggregate queue occupancy versus the arrival rate λ under the various channel allocation algorithms. Each point in the figure is generated from a sample path of duration 100,000 time slots. The maximum throughput values achievable under the KN, KN-RTB, R-AvGD, and the dynamic channel allocation algorithms are respectively: $\lambda=0.2,\,0.25,\,0.33,\,$ and 0.42 packets per slot.

Similarly, we considered 25 randomly generated mesh networks, each with n=25 nodes. Table I presents the maximum achievable throughput of the different channel allocation algorithms in 10 of these networks. Observe that our channel allocation algorithm usually outperforms the other static channel allocations. Overall, our channel allocation outperforms the best KN algorithm by an average of 25%. Additionally, the maximum achievable throughput of the KN-RTB is usually higher than that of the KN algorithm, with an average improvement of 15%. Dynamic channel allocation always outperforms static allocation, with an average throughput improvement of 33% over the best static allocation.

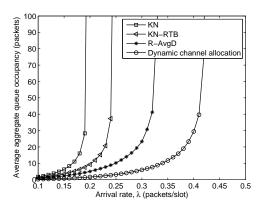


Fig. 11. Average aggregate queue occupancy in a network with 25 nodes.

Network	KN	KN-RTB	R-AvgD	Dynamic
index	Algorithm	Algorithm	Algorithm	allocation
1	0.33	0.33	0.50	0.50
2	0.16	0.25	0.33	0.37
3	0.25	0.33	0.33	0.42
4	0.14	0.20	0.25	0.33
5	0.11	0.16	0.16	0.27
6	0.33	0.50	0.50	0.60
7	0.20	0.20	0.33	0.33
8	0.25	0.33	0.50	0.50
9	0.25	0.25	0.33	0.43
10	0.33	0.33	0.50	0.55

Finally, we note that although our channel allocation algorithms enable distributed algorithms to achieve 100% throughput in each of the k subnetworks, this scheme does not necessarily achieve the stability region of a network with k channels. As mentioned in Section II, achieving this stability region in general requires centrally solving a global optimization problem at each time slot. The throughput obtained by the dynamic channel allocation is an approximation to that stability region. However, characterizing the gap between the throughput obtained by our scheme and the stability region in a network with k channels is still an open problem.

VII. CONCLUSIONS

In this paper we have applied techniques stemming from stability theory and matroid theory to obtain novel results regarding the design of Wireless Mesh Networks. The application of these theories allows us to develop algorithms for pre-partitioning a mesh network into a number of high capacity subnetworks such that in each of the subnetworks simple distributed algorithms can obtain 100% throughput.

We have performed a thorough study of the implications of Local Pooling on network design and shown that although the notion of Local Pooling is rather abstract, its implications are quite powerful. We identified several types of interference graphs that satisfy Local Pooling as well as network graphs (e.g. trees) which under primary interference constraints yield interference graphs that satisfy Local Pooling (several additional graph classes that satisfy Local Pooling can be found in [25]). Based on our observations, we developed matroid

intersection algorithms for efficient network partitioning under primary interference constraints. We have shown that these algorithms perform very well in terms of capacity. We note that the scope of this work spans more than multi-radio multi-channel WMNs. It is relevant to any wireless network with stochastic arrivals in which transmissions can be differentiated in the time domain (i.e. scheduling) and in other domains (frequency, code, etc.).

This paper primarily provides a *theoretical contribution* that lays the foundation for developing *practical algorithms*. Hence, there are still many problems to deal with. For example, a future research direction is to allow dynamic channel allocation. This will require to tailor the channel allocation algorithms for online and perhaps distributed operation. In addition, Lemma 3 indicates that partitioning into trees may be suboptimal. Therefore, we would like to develop matroid intersection algorithms that will partition into other components similar to the ones identified in Section IV. In general, we would like to develop algorithms that partition the network to the minimum number of OLoP-satisfying components.

REFERENCES

- A. Adya, P. Bahl, J. Padhye, A. Wolman, and L. Zhou, "A multi-radio unification protocol for IEEE 802.11 wireless networks," in *Proc. Broad*nets'04, Oct. 2004.
- [2] I. F. Akyildiz, X. Wang, and W. Wang, "Wireless mesh networks: a survey," *Computer Networks*, vol. 47, no. 4, pp. 445–487, Mar. 2005.
 [3] M. Alicherry, R. Bhatia, and L. E. Li, "Joint channel assignment
- [3] M. Alicherry, R. Bhatia, and L. E. Li, "Joint channel assignment and routing for throughput optimization in multi-radio wireless mesh networks," *IEEE J. Select. Areas Commun.*, vol. 24, no. 11, pp. 1960– 1971, Nov. 2006.
- [4] A. Brzezinski and E. Modiano, "Greedy weighted matching for scheduling the input-queued switch," in *Proc. CISS'06*, Mar. 2006.
- [5] A. Brzezinski, G. Zussman, and E. Modiano, "Enabling distributed throughput maximization in wireless mesh networks - a partitioning approach," in *Proc. ACM MOBICOM'06*, Sep. 2006.
- [6] P. Chaporkar, K. Kar, X. Luo, and S. Sarkar, "Throughput and fairness guarantees through maximal scheduling in wireless networks," *IEEE Trans. Inform. Th.*, vol. 54, no. 2, Feb. 2008.
- [7] L. Chen, S. H. Low, M. Chiang, and J. C. Doyle, "Optimal cross-layer congestion control, routing and scheduling design in ad hoc wireless networks," in *Proc. IEEE INFOCOM'06*, Apr. 2006.
- [8] J. Dai and B. Prabhakar, "The throughput of data switches with and without speedup," in *Proc. IEEE INFOCOM'00*, Mar. 2000.
- [9] A. Dimakis and J. Walrand, "Sufficient conditions for stability of longest queue first scheduling: second order properties using fluid limits," Adv. Appl. Probab., vol. 38, no. 2, pp. 505–521, June 2006.
- [10] H. N. Gabow and H. H. Westermann, "Forests, frames, and games: algorithms for matroid sums and applications," *Algorithmica*, vol. 7, no. 5&6, pp. 465–497, 1992.
- [11] F. Harary, Graph Theory. Reading, MA: Addison-Wesley, 1969.
- [12] J.-H. Hoepman, "Simple distributed weighted matchings," Oct. 2004, eprint cs.DC/0410047.
- [13] K. Jain, J. Padhye, V. N. Padmanabhan, and L. Qiu, "Impact of interference on multi-hop wireless network performance," ACM/Springer Wireless Networks, vol. 11, no. 4, pp. 471–487, July 2005.
- [14] M. Kodialam and T. Nandagopal, "Characterizing the capacity region in multi-radio multi-channel wireless mesh networks," in *Proc. ACM MOBICOM* '05, Sep. 2005.
- [15] E. L. Lawler, Combinatorial Optimization: Networks and Matroids. New York: Holt, Rinehart and Winston, 1976.
- [16] X. Lin and S. Rasool, "Constant-time distributed scheduling policies for ad hoc wireless networks," in *Proc. IEEE CDC'06*, Dec. 2006.
- [17] X. Lin and N. B. Shroff, "The impact of imperfect scheduling on cross-layer rate control in wireless networks," *IEEE/ACM Trans. Netw.*, vol. 14, no. 2, pp. 302–315, Apr. 2006.
- [18] N. McKeown, A. Mekkittikul, V. Anantharam, and J. Walrand, "Achieving 100% throughput in an input-queued switch," *IEEE Trans. Commun.*, vol. 47, no. 8, pp. 1260–1267, Aug. 1999.

- [19] E. Modiano, D. Shah, and G. Zussman, "Maximizing throughput in wireless networks via gossiping," in *Proc. ACM SIGMETRICS'06*, June 2006.
- [20] M. Neely, E. Modiano, and C. Rohrs, "Dynamic power allocation and routing for time-varying wireless networks," *IEEE J. Sel. Areas Commun.*, vol. 23, no. 1, pp. 89–103, Jan. 2005.
- [21] S. Ramanathan and E. L. Lloyd, "Scheduling algorithms for multihop radio networks," *IEEE/ACM Trans. Netw.*, vol. 1, no. 2, pp. 166–177, Apr. 1993.
- [22] A. Raniwala and T.-C. Chiueh, "Architecture and algorithms for an IEEE 802.11-based multi-channel wireless mesh network," in *Proc. IEEE INFOCOM'05*, Mar. 2005.
- [23] L. Tassiulas and A. Ephremides, "Stability properties of constrained queueing systems and scheduling policies for maximum throughput in multihop radio networks," *IEEE Trans. Automat. Contr.*, vol. 37, no. 12, pp. 1936–1948, Dec. 1992.
- [24] X. Wu and R. Srikant, "Regulated maximal matching: a distributed scheduling algorithm for multi-hop wireless networks with nodeexclusive spectrum sharing," in *Proc. IEEE CDC-ECC'05*, Dec. 2005.
- [25] G. Zussman, A. Brzezinski, and E. Modiano, "Multihop local pooling for distributed throughput maximization in wireless networks," in *Proc. IEEE INFOCOM'08*, Apr. 2008.



Andrew Brzezinski received the B.A.Sc. degree in electrical engineering from the University of Toronto, Canada, in 2000, the M.S. degree in electrical engineering from Stanford University in 2002, and the Ph.D. degree in electrical engineering and computer science from MIT in 2007. He is currently with Fidelity Investments, Boston, MA.



Gil Zussman received the B.Sc. degree in Industrial Engineering and Management and the B.A. degree in Economics from the Technion – Israel Institute of Technology in 1995 (both *summa cum laude*). He received the M.Sc. degree (*summa cum laude*) in Operations Research from Tel-Aviv University in 1999 and the Ph.D. degree in Electrical Engineering from the Technion in 2004. Between 1995 and 1998, he served as an engineer in the Israel Defense Forces and between 2004 and 2007 he was a Postdoctoral Associate at MIT. He is currently an Assistant Pro-

fessor at the Department of Electrical Engineering in Columbia University. His research interests are in the area of wireless networks. Gil received the Marie Curie Outgoing International Fellowship, the Fulbright Fellowship, the IFIP Networking 2002 Best Student Paper Award, and the OPNETWORK 2002 and ACM SIGMETRICS/IFIP Performance 2006 Best Paper Awards.



Eytan Modiano received his B.S. degree in Electrical Engineering and Computer Science from the University of Connecticut at Storrs in 1986 and his M.S. and PhD degrees, both in Electrical Engineering, from the University of Maryland, College Park, MD, in 1989 and 1992 respectively. He was a Naval Research Laboratory Fellow between 1987 and 1992 and a National Research Council Post Doctoral Fellow during 1992-1993. Between 1993 and 1999 he was with MIT Lincoln Laboratory where he was the project leader for MIT Lincoln

Laboratory's Next Generation Internet (NGI) project. Since 1999 he has been on the faculty at MIT; where he is presently an Associate Professor. His research is on communication networks and protocols with emphasis on satellite, wireless, and optical networks.

He is currently an Associate Editor for IEEE Transactions on Information Theory, The International Journal of Satellite Communications, and for IEEE/ACM Transactions on Networking. He had served as a guest editor for IEEE JSAC special issue on WDM network architectures; the Computer Networks Journal special issue on Broadband Internet Access; the Journal of Communications and Networks special issue on Wireless Ad-Hoc Networks; and for IEEE Journal of Lightwave Technology special issue on Optical Networks. He was the Technical Program co-chair for Wiopt 2006, IEEE Infocom 2007, and ACM MobiHoc 2007.